

# Agenda

## **Greenville City Council**

June 5, 2017 6:00 PM City Council Chambers 200 West Fifth Street

Assistive listening devices are available upon request for meetings held in the Council Chambers. If an interpreter is needed for deaf or hearing impaired citizens, please call 252-329-4422 (voice) or 252-329-4060 (TDD) no later than two business days prior to the meeting.

#### I. Call Meeting To Order

- II. Invocation Council Member Mercer
- **III.** Pledge of Allegiance
- IV. Roll Call
- V. Approval of Agenda
  - Public Comment Period

The Public Comment Period is a period reserved for comments by the public. Items that were or are scheduled to be the subject of public hearings conducted at the same meeting or another meeting during the same week shall not be discussed. A total of 30 minutes is allocated with each individual being allowed no more than 3 minutes. Individuals who registered with the City Clerk to speak will speak in the order registered until the allocated 30 minutes expires. If time remains after all persons who registered have spoken, individuals who did no register will have an opportunity to speak until the allocated 30 minutes expires.

#### VI. Special Recognitions

• New Sister Cities Agreement with Yeonsu-gu of Incheon, South Korea

#### VII. Consent Agenda

- 1. Minutes from City Council Workshops held on April 18 and August 25, 2016 and from regular City Council meetings held on February 9, April 19, and April 24, 2017
- 2. Resolution Amending the Assignment of Classes to Salary Grades and Ranges

- 3. Status update on FEMA Reimbursement from Hurricane Matthew
- 4. Various tax refunds greater than \$100
- 5. Ordinance and Reimbursement Resolution Amending Greenville Utilities Commission's FY 2016-17 Budget and various capital projects budgets
- 6. Budget Ordinance Amendment #8 to the 2016-2017 City of Greenville budget (Ordinance #16-036), Public Works Capital Projects Fund (Ordinance #17-024), Recreation & Parks Capital Projects Fund (Ordinance #17-024), Special Revenue Grants Fund (Ordinance #11-003), Facility Improvement Fund (Ordinance #16-036), and Stormwater Utility Fund (Ordinance #16-036)

#### VIII. New Business

#### **Public Hearings**

7. Public hearing on proposed Fiscal Year 2017-18 budgets including public hearing to be held concurrently on proposed stormwater management utility rate increase

a) City of Greenville including Sheppard Memorial Library and Pitt-Greenville Convention & Visitors Authority

b) Greenville Utilities Commission

#### **Other Items of Business**

- 8. Presentations by Boards and Commissions:
  - a. Neighborhood Advisory Board
- 9. East Carolina University Campus Law Enforcement Agency Extended Jurisdiction Agreement and Cooperation Agreements for Mutual Assistance with East Carolina University Police Department
- 10. Contract Negotiations for Golf Management Agreement
- 11. Request to utilize Federal and State Asset Forfeiture Funds to purchase various equipment for the Police Department
- 12. Dormitory-Style Student Housing Approach to Public Input and Solicitation for Consultant
- 13. Amended Expenditures from North Carolina Department of Commerce Downtown Revitalization Grant Funds
- 14. Proposed Jobs Creation Grant Program

- IX. Review of June 8, 2017 City Council Agenda
- X. City Manager's Report
- XI. Comments from Mayor and City Council
- XII. Adjournment



# City of Greenville, North Carolina

Meeting Date: 6/5/2017 Time: 6:00 PM

<u>Title of Item:</u>	Minutes from City Council Workshops held on April 18 and August 25, 2016 and from regular City Council meetings held on February 9, April 19, and April 24, 2017
Explanation:	Proposed minutes from City Council Workshops held on April 18 and August 25, 2016 and from regular City Council meetings held on February 9, April 19, and April 24, 2017 are presented for review and approval.
Fiscal Note:	There is no direct cost to the City.
<b>Recommendation:</b>	Review and approve proposed minutes from City Council Workshops held on April 18 and August 25, 2016 and from regular City Council meetings held on February 9, April 19, and April 24, 2017

Viewing Attachments Requires Adobe Acrobat. Click here to download.

#### Attachments / click to download

Proposed_	Minutes_for	Monday_Ap	ril <u>18</u> 2	2016_City_	Council_Meeting	1052515
D Proposed	Minutes of	August 25	2016 M	Vatershed	Workshop 1048	857

- D Proposed\_Minutes\_of\_the\_February\_9. 2017\_City\_Counci\_IMeeting\_1051438
- D Proposed Minutes of the April 19 2017 Special City Council Meeting 1051439
- D Proposed Minutes For the Monday April 24 2017 City Council Meeting 1052514

#### PROPOSED MINUTES BUDGET WORKSHOP OF THE CITY COUNCIL CITY OF GREENVILLE, NORTH CAROLINA MONDAY, APRIL 18, 2016



Having been properly advertised, the Greenville City Council held a budget workshop on Monday, April 18, 2016 in Conference Room 337, located on the third floor at City Hall, with Mayor Allen M. Thomas presiding. Mayor Thomas called the meeting to order at 6:10 p.m.

**Those Present:** 

Mayor Allen M. Thomas; Mayor Pro-Tem Kandie D. Smith (arrived at the meeting at 6:30 p.m.); Council Member McLean Godley; Council Member Rick Smiley; Council Member P. J. Connelly; and Council Member Calvin R. Mercer

#### Those Absent:

Council Member Rose H. Glover

#### Also Present:

Barbara Lipscomb, City Manager; David A. Holec, City Attorney; and Polly Jones, Deputy City Clerk

#### APPROVAL OF THE AGENDA

Motion was made by Council Member Smiley and seconded by Council Member Godley to approve the agenda. Motion carried unanimously.

#### **PUBLIC COMMENT PERIOD**

Greg Gauss - 2005 Carey Court, Winterville, NC

Mr. Gauss made comments about proposed budget cuts of 5% or more that he read about in *The Daily Reflector*. The City should continue to fund the arts and to look at investing in things other than its employees such as programs that actually will put investment back into the community. People should be given a reason to come to Greenville.

Ryan Beeson – 108 North Summit Street, Greenville, NC

Mr. Beeson made comments about the budget proposal for \$42,000 toward security cameras in the University neighborhood area. Having them strategically placed throughout that area would help the City to tackle crime better after its occurrence and to discourage it to take place in the future.



Mr. Beeson stated that a weekend ago, three people approached him and demanded that he give them his cellphone. Fortunately, he made plans to meet his friends at a specific location and they arrived in time to deter those people from committing a crime. With the cameras, the City is sending the message that student lives and safety matter and there is an interest in keeping students in Greenville for the long term. He is supportive of continued measures to improve the campus area.

#### CAPITAL IMPROVEMENT PROJECTS AND FACILITIES IMPROVEMENT PROJECTS

#### Capital Improvement Projects

Assistant City Manager Michael Cowin summarized the proposed Capital Improvement Projects (CIP) and Facilities Improvement Plan (FIP) budget for the next two years. The overall funding of the \$36,345,409 worth of projects is as follows:

#### GREENVILLE CITY COUNCIL BUDGET WORKSHOP CAPITAL IMPROVEMENT AND FACILITIES IMPROVEMENT

	FY 2016-17	F	Y 2017-18		Total	
General Fund	\$ 3,734,000	\$	3,734,000	\$	7,468,000	
Other One Time Funding	3,123,419		1,250,000		4,373,419	
Powell Bill Fund	525,000		525,000		1,050,000	
Town Creek Culvert Project	7,332,995		7,332,995	14,665,990		
G.O. Bonds	4,620,000		3,000,000		7,620,000	
Grant Funds	628,000		-		628,000	
Sanitation Fund	200,000		150,000		350,000	
Stormwater Fund	110,000		80,000		190,000	
Total	\$ 20,273,414	\$	16,071,995	\$	36,345,409	

Assistant City Manager Cowin stated that in the General Fund, there are capital project dollars of \$2,144,000 for fiscal year (FY) 2016-2017 and \$2,092,000 for FY 2017-2018. That is a total of \$4,236,000. The Facilities Improvement Plan averages about \$1.6 million each fiscal year totaling \$3,232,000 for the two-year period.

Assistant City Manager Cowin stated that staff is projecting some one-time dollars to roll through the City's operations that can be dedicated to capital projects over the next two years. In the General Fund, there is the possibility of \$1,500,000 in FY 2016-2017 and \$1,250,000 potentially in FY 2017-2018. The City of Greenville already appropriated \$1,623,419 in the Capital Reserve Fund, dedicated to capital projects. The City is expecting to receive \$1.5 million from the sale of the Police/Fire Parking lot in the fall of 2017. In the Capital Reserve Fund, the City appropriated \$1,501,266 towards the Sidewalk Project as well as \$122,153 appropriated for a land acquisition. That is a total of \$3,123,419 in one-time revenues projected for 2016-2017.



The projects funded for 2016-2017 would include the Sidewalk Project on Dickinson Avenue at \$1,961,266, the purchase of the Imperial Warehouse Site at \$1,040,000 and then the land acquisition dedicated to a park on the Westside corridor at \$122,153.

Assistant City Manager Cowin stated that in 2017-2018, hopefully, after the City has purchased, refurbished, and developed the Imperial site, the City could sell the land to a potential commercial developer for at least \$1,250,000. In this scenario, that \$1,250,000 would be used to fund the Town Common project.

Assistant City Manager Cowin explained that the CIP have been broken down in three components over a two-year period: 1) existing projects totaling \$30,374,472, 2) new projects totaling \$543,937, and 3) departmental requests totaling \$2,195,000. The existing projects are funded from a whole host of different funding sources and the largest of those projects is the Town Creek Culvert. A majority of the engineering costs is done on that and construction will begin in October 2017. That is a \$15 million project over a two-year period with the majority of the funding coming through the interest free loan as well some dollars through the GUC. There is approximately \$3.5 million for each year totaling \$7 million for roads. \$1,950,000 is from the bond for the West Fifth Streetscape. The cost of the Town Common Renovation over a two-year period is \$1,870,000, which includes an appropriation of \$1,250,000 contingent on the sale of the Imperial site.

Assistant City Manager Cowin summarized the funding for the following CIP existing projects:

Project	F	FY 2016-17		Y 2017-18	Total		
Town Creek Culvert	\$	7,332,995	\$	7,332,995	\$ 14,665,990		
Street Resurfacing		3,500,000		3,500,000	7,000,000		
Sidewalk Project- Dickinson Avenue		1,961,266		-	1,961,266		
West Fifth Streetscape		1,950,000		-	1,950,000		
Town Common Renovation		159,183		1,711,033	1,870,216		
Purchase of Imperial Center Site		1,040,000		-	1,040,000		
Sidewalk Construction		503,000		500,000	1,003,000		
South Greenville Athletic Fields		365,000		-	365,000		
Tar River Legacy Plan Implementation		100,000		219,000	319,000		
Street Light Improvements		100,000		100,000	200,000		
Total		17,011,444		13,363,028	30,374,472		

#### GREENVILLE CITY COUNCIL BUDGET WORKSHOP CAPITAL IMPROVEMENT PROJECTS (CIP) EXISTING PROJECTS

Approximately \$1.25 Million of Year Two Appropriation Towards the Town Common Renovation is Contingent on Sale of Imperial Site

Assistant City Manager Cowin stated that the CIP new projects include a) \$500,00 for the Westside Park (land and development), which will be funded with a combination of dollars

Page 4 of 26



currently in the Capital Reserve Fund, and b) \$43,937 for the East Carolina Neighborhood Area Cameras.

Assistant City Manager Cowin gave information about the City departmental requests, stating that these projects are funded primarily from the General Fund. The City has approximately \$2,195,000 worth of projects for the next two years. They come from the areas of technology, public safety, public works, and community development.

#### Information Technology

Information Technology Director Rex Wilder explained that upgrades and expansion of the Ethernet routing and switching components are required. The City is replacing one core switch in FY 2016-2017 and another one in FY 2017-2018 due to redundancy built here as well as at Fire Station #6. The data backup recovery grows and there are a lot more things to retain, so more storage is needed for that backup. \$90,000 is part of the main system that backs up all those components. The \$35,000 is for storage space. Staff will also be looking at the Cloud base and will prepare a report and present the cost to the City Council.

#### Fire Rescue

Chief of Fire/Rescue Eric Griffin explained that \$250,000 is appropriated to extend Fire Station #2 on Hemby Lane. Presently, two ambulances run out of Fire Station #2, but it was designed to have one ambulance. So, the Fire Department is having to put one outside and the extension will help to house both ambulances.

Mayor Thomas stated that there is a stop light at the end of Hemby Lane and Arlington Boulevard and that is a dangerous area. Mayor Thomas asked was there any intent to activate the stop light.

Public Works Director Kevin Mulligan responded he feels that the warrants will be met there because Hemby Lane is not the busiest street, but staff will investigate a need to activate the stop light.

Mayor Thomas stated that there is a lot of cut-through traffic from that area to the hospital.

#### Police Department

Chief of Police Mark Holtzman explained that the request for additional police cars is to add more fleet. With the use of the gun violence grant, the Greenville Police Department will have additional officers on the street and they will be driving in pairs. The electronic storage for body cameras is \$50,000 for two \$25,000 servers. It will expand GPD's storage capabilities and will give a backup system for all that body wearing video, evidence, and pictures.

Director Wilder explained that the \$80,000 is for an upgrade. The IBM Message Switch Servers for mobiles and CAD is how the information is routed from the dispatcher to the patrol officers.



Council Member Smiley asked is the \$100,000 the full cost of purchase and fit out of the two cars. He also asked why wouldn't that be purchased by the Vehicle Replacement Fund and then rented for 5-7 years.

Chief Holtzman responded that is correct. It needs to be purchased up front and then added and then pay the rent back over the life of the vehicles. So, that money is in the fund 7-10 years from now when they need replacing.

Council Member Smiley stated that in the past, the City purchased new vehicles directly from the Vehicle Replacement Fund without putting capital into it.

Director Mulligan stated that was done for two side loaders when the City first started the Sanitation backyard pickup plan.

#### Public Works

Public Works Director Kevin Mulligan explained that the first appropriation of \$200,000 in FY 2017-2018 is for the replacement of the traffic signal mast arm poles at two intersections in the uptown area. \$25,000 for FY 2017-2018 will cover requests for the installation of speed bumps (traffic calming). A two-year total of \$70,000 is appropriated for those public parking lots in need of heavy surfacing. Greenville Boulevard is almost completed and the next two phases of traffic signal progression are Arlington Boulevard and Memorial Drive. The cemetery enhancement request is to change and upgrade the entrance of the Brown Hill Cemetery. The appropriations are \$30,000 for FY 2016-2017 and \$50,000 for FY 2017-2018.

Director Mulligan stated that the Public Works Department currently has eight knuckle boom trucks, and there are seven routes of yard waste collected every Monday, Tuesday, Thursday, and Friday as well as bulk. There is one bulk truck. Typically, there are one or two trucks in the shop. Therefore, \$200,000 has been allocated out of the Sanitation Fund to expand the knuckle boom fleet. What is unique about the garbage truck request is that it is a dual hopper and the Department is looking to have that in 2017-2018 as the backyard service goes away, staff is looking to have this so that our special services can be picked up by one truck. Right now two rear loaders and four people are being used for about 500 services. Staff feels that all 500 in a week can be done with one truck and two people. Storm drainage maintenance improvements are fairly infrastructure.

#### Community Development

Assistant City Manager Cowin stated that this department has \$295,000 appropriated for the renovation of the Uptown Theatre, including 2004 bond proceeds in the amount of \$170,000 and grant funding for the additional \$125,000.

#### Facilities Improvement Projects (FIP)

Assistant City Manager Cowin stated that the FIP are broken down between the Public Works Department and the Recreation and Parks Department. Director Mulligan will give

Page 6 of 26



some background on where the City has been with the FIP program, its purpose, and how it is used to take care of the City's deferred maintenance.

Director Mulligan stated that the FIP is an asset management plan for the City's buildings, facilities, parking lots and deck, and parks. The total value of the City's buildings and facilities is over \$74 million. The total square footage of the building space maintained by the City is about 620,000 square feet. There are 69 buildings and facilities. The Public Works Department maintains approximately 415,000 square feet (35 buildings/facilities), and the Recreation and Parks Department is responsible for the remaining 205,000 square feet (34 buildings/facilities).

Director Mulligan stated that some preventive maintenance that is done by the City includes facility inspections, placing ceiling tiles, roof drains, mechanical stuff, fire extinguishers inspection, and others. Some predictive or proactive maintenance are scheduled roof replacement, air handling unit replacement, heaters, boilers and some wide asset inventory. Contractors perform over 90% of the fencing and permanent roofing upgrade and approximately 50% of mechanical repairs (fuel, relays, control systems). City staff performs 60% - 75% of the other trades work orders (electrical, plumbing, and carpentry).

Director Mulligan explained the need for the 10-year facilities maintenance plan, stating that the City's 10-year plan in 2015 was about \$16 million. The asset inventory was done, and staff inspected all the City's facilities and buildings and came up with a life for each asset, where it is in that life cycle, and what would be the cost to replace each asset. One of the goals is to minimize the more expensive repairs. If the City is maintaining instead of replacing certainly it saves a lot of money and eliminates surprise. Emergency equals to surprise and that equals to a lot of extra money.

Director Mulligan summarized the steps to developing the 10-year plan: 1) included all of the existing City buildings and facilities in the plan, 2) completed the facilities inventory, 3) established the life expectancy (inventory components), 4) developed a list of the major maintenance/repair needs, 5) established a timeline for maintenance projects, and 6) developed the report, plan and budgetary estimates. The plan's report includes the existing city maintained buildings and facilities and provides inventory of all the existing city building assets. Additionally, the report shows a listing of all the major maintenance, repair, and renewal projects greater than \$5,000 and a summary of the projected costs through 2016-2025.

Director Mulligan explained the impact the 10-year facilities maintenance plan has on the budget. The facilities funding required for the 10-Year Plan was approximately \$1.6 million per year (10-year average). If everything was done, it would be about \$4 million each year. \$1 million usually was provided for in capital, \$600,000 was equal to a penny, and that penny was put in the taxes so that the City could do the FIP. Staff tried to proportionate it based on the square footage, but really staff tried whatever the most pressing priority is and staff is following the 10-year old plan that was submitted in 2015.



Parks Superintendent Dean Foy summarized some of the FIP for fiscal year 2016-2017. In 2005 or 2006, the City actually became the owner of the GAFC building. Regarding the request for interior plumbing renovation (\$152,000) at the GAFC, the Recreation and Parks Department personnel makes many service calls for water leaks. There is no cutoff valves throughout the building; therefore, if there is a small leak somewhere the entire water system is turned off to make that repair. A new challenge is the rest of the ECVC building is now being leased for a charter school. The problem is the two water meters feed directly into the charter school's parts of the building and then it is piped over to the GAFC, and the utilities must be separated. As part of the interior plumbing renovation, the department will set a new water meter that will separate the City's building from theirs.

Superintendent Foy stated that playground units (\$75,000 each) are being placed at two parks, Hillsdale and West Haven. These two units have reached the end of their useful service life and replacement parts for them are no longer available. As part of the interior plumbing renovation, the pool will be resurfaced at the GAFC (\$48,000). At the shallow end of the pool, rust colored stains have been noted as a deficiency in the Center's health inspection for the past three years. It is at the discretion of the inspector whether that deficiency will be great enough to cause the GAFC to fail an inspection.

Superintendent Foy stated that six years ago the eight tennis courts at the River Birch Tennis Center were resurfaced. Ideally, they should be resurfaced every 4-6 years, and this resurfacing request is budgeted at \$45,000. River Birch is the City's main teaching and tournament facility so we want to keep those courts in good condition for both our teaching, programs and tournaments.

Superintendent Foy stated that the fence fabric and irrigation system will be replaced on the Jackie Robinson Baseball field (\$15,000). Some smaller projects are to reseal and stripe the Evans Park parking lot (\$30,000), four deteriorated tennis court will be demolished at Jaycee Park (\$28,000), irrigation repair is needed at the ballfield at Thomas Foreman Park (\$24,000) and at Hillsdale Park the shelter roof will be replaced (\$6,000).

City Manager Lipscomb asked whether the City is paying the full cost for separating the water meters at the GAFC.

Superintendent Foy responded that if the City was not going to do renovations and is only going to set a new water meter and separate the two water meters, the cost of the City's new meter would be roughly around \$13,500. They have a shutoff valve where it comes in the City's part of the building so they are going to shut off the valve, cap, and pipe and they are done. The City is having to pay the full cost.

Superintendent Ford summarized the following FY 2017-2018 Facilities Improvement Plan projects:

Page 8 of 26



#### GREENVILLE CITY COUNCIL BUDGET WORKSHOP FACILITIES IMPROVEMENT PLAN (FIP) RECREATION AND PARKS

	FY	2017-18
Tennis Court Rebuild and Light Replacement (Evans Park)	\$	340,000
Roof Replace, Parking Lot, Ballfield Irrigation (Jaycee Park)		244,000
Replace Roof (River Birch Tennis Center)		80,000
Roof replacement Section b and c (Eppes Recreation Center)		55,000
Paint facility interior and exterior (Guy Smith Stadium)		40,000
Replace Batting Cage Net / Fencing (Sports Connections)		40,000
HVAC Replacement (Greenfield Terrace)		15,000
Replace Shelter Roof (Peppermint Park)		13,000
Replace fencing (Westhaven Park)		12,000
Shelter Roof Replacement (Greensprings Park)		10,000
Replace HVAC (River Park North)		8,000
Total	\$	857,000

City Manager Lipscomb asked if there was painting done at the Guy Smith Stadium about three years ago.

Superintendent Foy responded yes, but it was cosmetic and the whole complex needs to be painted and brought up to standards.

Mayor Pro-Tem Smith asked if this is the City's wish list or is this a listing of the things the City will be actually doing.

Director Mulligan responded that when staff first presented the Facilities Improvement Plan, these were 10-Year items recommended based on the importance of the item and its asset life.

Mayor Pro-Tem Smith asked who determines the importance of the item.

City Manager Lipsomb responded that the Recreation and Parks and Public Works Departments staff select the projects.

Director Mulligan summarized the following FY 2016-2017 and 2017-2018 Public Works Department FIP items:

Page 9 of 26



#### GREENVILLE CITY COUNCIL BUDGET WORKSHOP FACILITIES IMPROVEMENT PLAN (FIP) PUBLIC WORKS

	FY	2016-17
Replace East Wing Elevator at City Hall	\$	190,000
Replace Police Fire-Rescue Headquarters Roof		180,000
Paint interior of PWD Fleet and Administrative Buildings		100,000
Replace Gas Heaters at Fleet		77,000
Replace Roof at IGC Lessie Bass Building Building 1 (Old section)		75,000
Renovate Storage Building for Sweepers and Spreaders		75,000
Paint Walls at Municipal Building		65,000
Replace carpet at Firestations 4 and 5		50,000
Replace Roof of Firestation 2 and 5 and repair Station #4 Roof		50,000
Replace Roof at IGC Building 4 (Rectory)		40,000
Replace Tile Floor IGC Building 2 (School) multi-purpose room		40,000
Roof Coating on Barrel Roof of Facilities Management		15,000
Total	\$	957,000

#### GREENVILLE CITY COUNCIL BUDGET WORKSHOP FACILITIES IMPROVEMENT PLAN (FIP) PUBLIC WORKS

	FY	2017-18
Resurface Parking Lot at Station # 4	\$	100,000
Other Facility Projects Under Consideration		100,000
Upgrade Tire Rack at Fleet Maintenance		85,000
Public Works Lighting upgrade		75,000
Boiler and Furnace Upgrade at Police Fire-Rescue Headquarters		60,000
Renovate Salt Storage Facility at PWD		60,000
Homestead expansion design		50,000
Replace Hot Water Tank at Police Fire-Rescue Headquarters		50,000
Repair Metal Building at Greenwood		50,000
4th St. Parking Deck cleaning and Maintenance		40,000
Reseal Parking lots at Station 2 and 5		40,000
Paint interior of Firestation 2 and 5		20,000
Replace Roof at IGC Building 3 (Annex)		20,000
Replace HVAC at Building 1 (Lessie Bass)		15,000
Interior Lighting Upgrade at station 3 and 4		10,000
Caulk Expansion Joints at Firestation 2-6		10,000
Total	\$	785,000

Director Mulligan gave information regarding other facility projects under consideration including an employee and health clinic, a joint City/County communications center, and various parking lot repairs. Some of the projects not funded are listed under FIP, but are actually FY 2017 CIP: 1) Emergency Apparatus Storage Building (\$350,000), Fire Station 1 Offices Renovation (\$65,000), and 3) Construct Animal Protective Services Kennel Facility



(\$200,000). The last one is the renovation of the Public Works Department entrance gates to enhance security, which is listed under the 2018 FIP.

#### HEALTH FUND/HEALTH CLINIC

Assistant City Manager Michael Cowin stated that presently, the City is looking at a \$3.8 million fund balance within the Health Fund. Included within that is the amount to carry out a large number of outstanding claims concerning the City employees at any given time.

Council Member Connelly asked whether the fund balance could be touched.

Assistant City Manager Cowin responded that once it gets into the fund, it is there and the City could use it for healthcare claims, but the City has control of the dollars that are contributing back to the employees.

Council Member Connelly stated that however, it would not be advisable to touch something that could be a necessity to pay off a bill.

Assistant City Manager Cowin stated that is correct.

Assistant City Manager Cowin stated that the overall contributions amount to the fund balance for the past two years is about \$12.3 million. That is a combination of the City's and its employees and retirees' contributions into the funds to cover the costs of the employees and any claims. The City is self-insured so this is on a claims basis.

#### GREENVILLE CITY COUNCIL BUDGET WORKSHOP HEALTH FUND PRIOR TWO YEAR REVENUES

	Actual		Projected	
	FY 2014-15	% Mix	FY 2015-16	% Mix
City Employer Contribution	8,394,660	68.0%	<mark>8,270,562</mark>	67.0%
City Employee Contribution	1,624,498	13.2%	1,581,867	12.8%
CVA Contributions	45,988	0.4%	50,426	0.4%
Library Contributions	177,134	1.4%	176,400	1.4%
Airport Contributions	158,94 <b>7</b>	1.3%	158,513	1.3%
Housing Authority Contributions	597,920	4.8%	567,805	4.6%
Retiree Contributions	1,094,678	8.9%	1,317,604	1 <b>0.7%</b>
Other Revenues	86	0.0%	33,041	0.3%
Insurance Company Refund / Reimb.	242,752	2.0%	188,442	1.5%
Appropriated Fund Balance	-	0.0%	-	0.0%
Total	12,336,663	100.0%	12,344,660	100.0%



Assistant City Manager Cowin stated that the City had about \$11,638,848 worth of actual claims last year and \$12,384,901 is projected for this year. When looking back at the last three years, the Greenville Utilities Commissioners and City Council Members have had a three-year benefits strategic plan composed of three components: 1) introduce the Health Savings Account on January 1, 2016, 2) reduce the overall benefits in the Core/Enhanced plans by 2.6%, and 3) increase the cost share of the enhanced plan to encourage migration over to the Core and Health Saving plan. There has been a delay on the excise tax as far as the Affordable Care Act. In 2020 is when that is effective.

Assistant City Manager Cowin explained the cost breakdown of the Health Fund employer/employee cost share for the enhanced and core plans. Based upon the number of enrollees that the City has for each plan, for this current fiscal year, there is about 84.3% being paid by the employer and 15.7% being paid by the employee. The 2017 cost share increases from 84.3% to 88.4%, based on a 100% employee migration from the enhanced to the core plan. That means that the employer is paying more of the overall cost of the plan. The following is a projection of revenue less expense and change in fund balance based on 100% employee migration from the enhanced to the core plan and there is no change in the core plan cost share.

Assistant City Manager Cowin stated that just from that transition alone, the City could start potentially to eat into the fund balance and then the health plan. If the City sees that migration from the Enhanced Plan to the Core Plan over about 1½ years, the fund balance would go down from \$3,824,653 to \$3,651,777. During the fall of the year, discussions will begin about what the plans will look like for the plan year as well as the approval. Even though the City has a strong Health Fund, which has been used to fund outstanding healthcare claims and to protect the City as far as any change in costs, the City has a scenario that the employer share of the cost of the plan will increase once the City moves from the enhanced plan to the core plan. That means the following:

- Expense Projected to Exceed Revenues for Both Fiscal Year 2017 and 2018
- Primary Factor Driving This is the Potential Migration From the Enhanced Plan
- The Following are Potential Options to Mitigate the Situation:
  - Adjust the Employer/Employee Cost Share Towards 80% Over Time
  - Use Fund Balance to Absorb Revenue and Expense Difference for a Short-Term Period
  - Implement an Employer Health Clinic to Reduce Costs and Employee Out of Pocket Expense.
  - Increase Funding Contribution from General Fund and Other Funds.
  - This Will Create Higher Level Burden on These Funds.
  - Combination of These (Excluding an Increase Contribution From Other Funds)

City Manager Lipscomb stated that the City is moving from the Enhanced Plan to a regular plan and then to the Health Savings Account (HSA). The City will shut down the Enhanced



Plan, which means that everybody pretty much is going to the Core Plan unless the City continues to try to get people over to the HSA. The City did some incentive financing this year to try to get people over to the HSA where employee basically take their funds and buy their medical program or however they want to do it. The next piece is if the City's expenses are starting to rise because all of the employees are over in the Core Plan, how would the City get them to move to a less cost in plan. The Health Clinic could be one way and the Health Savings Account could be another. That may be a discussion the City Council might want to have as part of joint paying benefits and how is the City planning to do that transition. The City is a target in terms of the initiated 3-year plan. The next discussion is where is the City going from there.

Council Member Connelly asked whether reducing down from the Enhanced Plan to the Core Plan has always been the City's plan.

City Manager Lipscomb responded yes.

Council Member Connelly stated that once the City moves to that bottom level, the City is taking up about 2% more costs to offset not allowing the Enhanced Plan one. Technically, the City has taken on more burden. The City needs to make an adjustment because if the City continues on that path with the same numbers, the City is going to be broke within 10 years.

City Manager Lipscomb stated so the next step would be to try to get employees over to the Health Savings Account and out to the Health Clinic.

Council Member Mercer asked whether the HSA is a non-immediate savings. He stated it has to be implemented. Council Member Mercer asked whether staff knows how long until the City start to see savings on that.

Assistant City Manager Cowin responded that the City is crunching the numbers and those will be brought to the City Council in the near future. After reviewing previous numbers, there is great opportunity for savings.

Council Member Mercer stated that he supports the Enhanced Plan and the Health Savings Account.

Assistant City Manager Cowin made comments about the Health Clinic, stating it is basically an outsourced contracted service from a third party health provider such as the Vidant Medical Center. The City will determine the staffing model, hours of operation, services provided, and other critical decisions about the Health Clinic's operations. That would all be centered on the number of claims. The City could actually move from a high cost emergency room or an urgent care center setting over to a lower cost setting within our offices. A large number of employers nationwide has moved to this type of setup. Even locally, GUC, DSM-Dyneema, Patheon, ASMO, Grady-White Boats, and Mayne Pharma have actually moved to an onsite Health Clinic.



Assistant City Manager Cowin stated that the GUC's setup has expanded over the last few years up to the point that right now, the GUC contracted 50 hours per week of occupational health nurses. The GUC has 8 hours per week of a nurse practitioner and 4.5 hours per week for a medical doctor. Its clinic's operating hours are from Monday-Friday, 7:00 a.m. – 5:30 p.m.

Assistant City Manager Cowin stated that based on the number of City employees who are going to an ER, or an emergency care, there is a great opportunity for the City to pull them over to this type of setting.

Assistant City Manager Cowin summarized the following potential benefit and services of an on-site Health Clinic.

#### POTENTIAL BENEFIT OF ON SITE HEALTH CLINIC

- ♣ Lower or Waived Co-Pays for Employees
- Reduced Work Lost Time and Absenteeism
- Lower Workers' Comp as Well as Non-Occupational
- Claims Costs
- Redirected Care From Expensive and Time Consuming
- Settings (e.g., ER)
- Improved Access and Convenience
- 🖶 Improved Employee Morale, Retention, and
- 🖶 Productivity
- Increased Opportunity to Promote Wellness and
- Importance of Screenings and Preventive Services

#### **ON-SITE HEALTH CLINIC SERVICES**

- Treat Primary and Urgent Care Needs
- Pre-Employment Physicals and Drug/Alcohol
- 🕂 Testing
- Occupational Health Services (Work-Site
- Injuries, Illnesses, and Exposures)
- Health Promotion and Wellness
- Referrals to Physicians and Specialists When Necessary

Assistant City Manager Cowin stated that staff would bring back a proposal to the City Council in the fall of 2016 about how the City can make this work for the City of Greenville.

Assistant City Manager Cowin summarized the Implementation Plan, stating that staff will work in cooperation with Vidant and evaluate various staffing models and the cost of implementation of those models. Potential employee only cases would be shifted to the on-



site clinic would be evaluated and staff would determine which model is best for the City's employees. Finding a potential location and evaluating the cost to set up the location as a health clinic would follow. The City is also looking for dollars for a one-time setup for an employee health clinic.

#### PUBLIC SAFETY ANSWERING POINT (PSAP)

City Manager Lipscomb made comments about a joint police communication system, stating that Chief of Police Mark Holtzman informed her that the County has been mandated by State Statutes to have a secondary Public Safety Answering Point (PSAP), which is the dispatch center. Staff discussed the City's potential tremendous savings with the County such as with telephone costs and other things, if the City and County could do some type of joint system. The County could receive funding from communications taxes, which would assist in the payment of the costs for such a system. That might free up some additional resources for the City.

City Manager Lipscomb stated that the Sheriff's Office has its own system, but the Sheriff Office has shown some interest according to Mayor Thomas. She has not seen a community the size of Greenville without consolidated dispatching for 20-30 years.

#### **RECREATION AND PARKS DEPARTMENT**

Recreation and Parks Director Gary Fenton introduced his staff and stated the following during his presentation:

#### Current FY 2015-2016 Budget Revenue

Approximately 25% of the Recreation and Parks Department's budget is appropriated back to the City throughout the year in the form of departmental revenues. \$671,431 was generated within this department, \$782,897 within the Bradford Creek Public Golf Course (Bradford Creek), and \$551,646 came from the Greenville Aquatics and Fitness Center (GAFC). That is a total of \$2,005,884.

#### General Fund Expense

The proposed Recreation and Parks Department budget for FY 2016-2017 is \$7,883,451 and \$8,093,993 is the proposed amount for FY 2017-2018. These amounts do not reflect a \$100,000 reduction that the department will be taking in its budget for each fiscal year. Making those cuts are not easy because so many places cannot be cut such as utilities, fuel, stormwater, vehicular maintenance, insurance and costs associated with any service that generates or covers all or most of its costs. If the department cuts a service some money is saved, but revenues are lost.



Interestingly, when looking where to cut in the department's budget, the Facilities Improvement Projects were determined. The Recreation and Parks Department has been spending approximately \$18,000 per year in HVAC maintenance. Some of the air conditioning units are 1-2 years old so staff is cutting that area because of the anticipation of less need for repairs. Of this departmental budget, 33.9% is for the Recreation Division, 44% is for the Parks Division, Bradford Creek is at 11.4%, and the GAFC is at 10.7%.

#### Personnel Expense (All Divisions)

As with most City departments, full and part-time employees make up the biggest percentage of the budget. The department's personnel are proposed at 67.4% of its budget or \$5,315,587 for FY 2016-2017. \$9,000 of that amount is for part-time and seasonal staff and many of the seasonal positions are associated with revenue producing services.

In regards to the divisions' breakdown of personnel cost, 39% is for the Recreation Division, the Parks Division is set at 38.9%, Bradford Creek is set at 10%, and the GAFC is set at 11.3%. The department's percentage is inflated because it includes salaries and benefits for three clerical positions serving all those areas as well as the Director of Recreation and Parks' salary. 24.3% (\$1,289,583) of the department's personnel expenses are devoted to benefits in FY 2016-17 and \$1,341,361 (24.6%) is for FY 2017-2018.

A total of 67 approved positions are included in the department's proposed budget (23.5 positions for the Recreation Division, which also includes the Director of Recreation and Parks, Administrative Assistant, Payroll Clerk and the Jaycee Park Receptionist positions, 31 positions for the Parks Division, Bradford Creek is set at 5.5 and 7 positions for the GAFC). Some are part-time, year round positions. The average expense per position is \$66,224 for FY 2016-2017 and \$68,369 for FY 2017-2018.

#### **Operating Expense:** Recreation Division

In FY 2016-2017, the operating cost in the Recreation Division is proposed at \$551,478 and \$566,309 is proposed for FY 2017-2018. One of the biggest pieces is supplies and materials (\$218,118 for FY 2016-2017 and \$224,756 for FY 2017-2018), which are associated with the programs offered by the department. The following is a breakdown of the supplies and materials at different places the Recreation Division can put them. There are revenue accounts associated with each of these expenses.



Page	16	of 26	
1 age	10	01 20	

SOTT LIES AND MATERIALS											
PROGRAM SPECIFIC											
Program	FY	2016-17	FΥ	2017-18							
Arts & Crafts	\$	9,430	\$	10,400							
Adult Athletics		12,000		13,000							
Youth Athletics		23,000		23,500							
Barnes Ebron		300		300							
Drew Steele		11,000		11,000							
Eppes Center		12,000		12,000							
Extreme Park		200		200							
HB Lee		12,700		12,700							
Jaycee		2,040		2,088							
Community Pool		22,000		23,000							
River Birch Tennis		5,500		5,500							
Sports Connection		9,500		9,500							
South Greenville		10,000		11,000							
Special Pops		17,250		17,250							
Spray Park		5,000		5,250							
Special Projects		1,040		1,040							
Senior Program		13,000		13,000							
Total	\$	165,960	\$	170,728							

RECREATION DIVISION

# Mayor Pro-Tem Smith asked why would there be a higher cost for supplies and materials in the C. M. Eppes Center's budget (\$12,000) where there is lower programming in comparison to the Drew Steele Center's supplies and materials budget (\$11,000). Director Fenton responded that there are many needs at the C. M. Eppes Center and monies were found to replace some of the really dilapidated pieces.

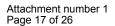
Recreation Supervisor Shana Kriewall stated that fitness equipment is a high cost item and the game room equipment was replaced. Refurbishing the workout equipment and other things come out of supplies and materials.

Director Fenton stated that having a new director at the C. M. Eppes Center is going to create more programs and obviously some of them will create revenues as well. Sometimes that is the reason for more revenues and expenses in that particular budget.

Contractual services for programs might be special duty police officers, travel, and other things. The following is the Contract Services Program Specific:

#### RECREATION DIVISION CONTRACT SERVICES PROGRAM SPECIFIC

Program	EV	2016-17	FY2017-18			
Arts & Crafts	\$		Ś			
	Ş	3,200	Ş	3,300		
Youth Athletics		1,500		1,500		
Drew Steele		3,000		3,100		
Eppes Center		2,900		3,300		
Extreme Park		250		300		
HB Lee		3,200		3,400		
Jaycee		2,500		2,800		
Community Pool		10,000		10,050		
<b>River Birch Tennis</b>		600		600		
Sports Connection		1,000		1,000		
South Greenville		1,000		1,500		
Special Pops		2,500		2,800		
Spray Park		7,000		7,200		
Special Projects		200		200		
Senior Program		6,000		6,000		
Total	\$	44,850	\$	47,050		





#### **Operating Expense: Parks Division**

One of the largest expenses in the Parks Division is Utilities (\$428,559 for FY 2016-2017 and \$438,000 for the second year). This represents gas, water, electric, and sewer for recreation and parks facilities across the City except those at the GAFC and Bradford Creek. The Fleet Service cost is \$158,903 for both years and that is the Parks Division's contribution to the Vehicle Replacement Fund.

The Parks Division maintenance expense is proposed at \$326,636 for the first year and \$335,114 for the second one. It includes some equipment and vehicular repair, which is how the Recreation and Parks Department reimburses the Public Works Department for parts associated with repair of the vehicles (\$86,432 for year one and \$90,306 for year two). Buildings & Grounds includes \$13,000 in custodial services, \$33,000 in landscape operations and \$116,000 in technician operations such as playground and park equipment, plumbing, roof and fence repairs, HVAC maintenance, scoreboards, lighting, electrical repairs, and signage. \$68,544 is the amount proposed for Fleet Labor for both years and is the payment to the Public Works Department for the Recreation and Parks Department's vehicular repairs. \$8,160 and \$8,364 are proposed for year one and year two, respectively, for Commercial Labor, which is for outside companies, maintenance on specialized vehicles and equipment that cannot be addressed through the Public Works Department.

\$16,000 is for purchases associated with programs and services, specifically for River Park North. That brings the total in general up to \$181,843 for FY 2016-2017. There is \$16,000 for uniforms such as employees' shirts, pants, safety boots, and uniforms for the park rangers. The amount proposed for the Gift Shop items sold at River Park North is \$5,500 for each budget year.

A big part of the Parks Division's contracted services account totaling \$164,799 includes \$69,000 spent for mowing services along the City's greenways and parks. Certain areas are contracted because they would require a long time getting there on a tractor. If the City does all the mowing itself on a cycle, the time between mowing would increase and that brings down the quality of the parks.

Other contracts included are for HVAC, carpet cleaners for facilities, pest control, burglar and fire alarm services, storage, and porta-john rental services averaging \$17,000 annually. Mop head cleaning services are used a lot at the City's recreational facilities and they are included under the Laundry account.

#### Bradford Creek Golf Course

The following is the operating budget revenue and expense history for the golf course since 2011:

Page 18 of 26



#### RECREATION AND PARKS DEPARTMENT BRADFORD CREEK REVENUE AND EXPENSE HISTORY

	Actual Actual		Actual	Actual Actua		Actual	Actual			YTD		
	F	/2010-11	F	Y 2011-12	F	Y 2012-13	F	Y 2013-14	F	( 2014-15	F	( 2015-16
Revenue	\$	751,836	\$	861,084	\$	727,840	\$	693,7 <b>2</b> 4	\$	693,364	\$	392,800
Operating Expense												
Administration / General		449, <b>002</b>		397,422		446,579		451,862		480,260		323,640
Operating / Maintenance		387,917		475,526		391,725		448,005		394,278		227,038
		836,919		872,948		838,304		899,867		874,538		550,679
Revenue Less Expense	\$	(85,083)	\$	(11,864)	\$	(110,463)	\$	(206,143)	\$	(181,174)	\$	(157,878)
Revenue to Expense %		89.8%		98.6%		86.8%		77.1%		79.3%		71.3%

Note:

1. YTD Represent Eight Months Ending February 29, 2016

2. Expenses Do Not Include Capital Improvement, Facility Improvement, or Energy Savings Purchases

The recovery rates and operating budget range from a low 77% to a high of 98.6%. Although the golf course only had a 71.3% rate at the end of February 2016, March revenues met expectations and April, May and June 2016 normally account for 40% of the year's revenues.

There are two Capital Improvement Projects: the replacement of a failing cart path bridge at \$17,265 and a HVAC replacement at \$10,261. The proposed expense budget shows that the proposed budget for Bradford Creek is \$901,790 in FY 2016-17 and \$923,905 in FY 2017-2018. About 60% of both of those figures are salaries. The projected revenue is \$782,897 for each budget year. The targets for recovery for the two upcoming fiscal years are 86.82% and 84.7%.

#### RECREATION AND PARKS DEPARTMENT BRADFORD CREEK REVENUE LESS EXPENSE

	FY2016-17		FY2017-18	
Projected Revenue	\$	782,897	\$	782,897
Projected Expense		901,79 <b>0</b>		923,905
Net	\$	(118,893)	\$	(141,008)
Rev to Exp %		<b>86.82</b> %		84.74%

Note: (1) Net Difference is Subsidized by General Fund (2) Projected Revenue is Equal to Current Year Budget



City Manager Lipscomb stated that under the CIP and FIP, in terms of disclosure, the consultant's report recommended reducing the greens as well as changing over the greens. That \$150,000 is not included in this two-year budget.

#### Greenville Aquatics and Fitness Center

Recreation Manager Kathleen Shank gave statistical information regarding the membership for City of Greenville and Greenville Utilities Commission (GUC) employees and their family members at the GAFC. At this point, there are 1,931 members. That equates to the number of members and actually the number of members is 3,093. Of that the GAFC carries families of 520 members. A family could be a one parent and one child membership that is also offered in 2017. 720 members hold an individual membership, 14 are young adults, and 482 hold a senior membership. With the City employees only, the membership is 171 and the GUC has a membership of 178 excluding family membership. With family members included, the employee's membership is increased to 300 each.

Director Fenton stated the following about the GAFC:

The facility is opened 360 days a year and 75 hours a week. South Central, J. H. Rose and D. H. Conley High Schools lease the pool for their swim teams' practices from November to January at the earliest and latest times on the GAFC's operating schedule and sometimes after operating hours. The schools pay about \$1,250 each per season to use the GAFC. A local scuba group leases the GAFC regularly.

The facility was built in 1983 and the lease began in 1986. The GAFC's operating budget and expense history from FY 2011 to present indicates an operating recovery rate of 84% to almost 100% in FY 2012. In 2006, after leasing for 20 years and operating the GAFC during that time, ownership was transferred to the City at no cost and enabled the City to apply for a \$500,000 Parks and Recreation Trust Fund grant and to use the value of that gift as the \$500,000 local match. That grant was primarily for upgrading the pool and its filter system, installing a new gym floor, and replacing aging fitness equipment. Though the City paid nothing initially, the City received a 23-year-old facility that is now almost 33 years old.

In the past five years, the City has done about \$323,000 in capital repairs and the biggest repair was a complex roof project on one of the facility's several roofs. On top of that, air conditioning was installed to a previously unaired conditioned gymnasium at a cost of \$139,000. In addition, a Schneider Electric energy savings program put about \$440,000 into utility improvements at the GFAC for a total of CIP/FIP energy saving expenditure of \$906,162 over a five-year period.

The GAFC expense report of the \$847,717 FY 2016-2017 budget indicates that almost <sup>3</sup>/<sub>4</sub> is expended on salaries and benefits at \$602,822. Operational costs include the following:

Page 20 of <u>26</u>



### RECREATION AND PARKS DEPARTMENT AQUATICS AND FITNESS CENTER EXPENSE BUDGET

	FY 2016-17		FY 2017-18	
Personnel				
Salaries	\$	471,776	\$	481,017
Benefits		131,046		135,009
		602,822		616,026
Operations				
Utilities	-	80,595		80,682
Supplies and Materials		57,000		61,000
Contracted Services		50,000		50,000
Maintenance		43,000		44,000
Concessions		7,000		7,000
Travel and Education		4,000		4,000
Other		2,500		3,000
Dues & Subscriptions		800		800
		244,895		250,482
Total	\$	847,717	\$	866,508

Note: Personnel Expense Does Include 3.0% Increase Without Allowance for Vacancy

The projected revenue minus expenses for the next two years utilizes the current projected revenue. Last year's projected revenue is showing as \$551,646. The FY 2015-2016 projected revenue was \$571,000 and the GAFC came in at \$591,000.

RECREATION AND PARKS DEPARTMENT AQUATICS AND FITNESS CENTER REVENUE LESS EXPENSE					
	FY2016-17		FY2017-18		
Projected Revenue	\$	551,646	\$	551,646	
Projected Expense		847,717		866,508	
Net	\$	(296,071)	\$	(314,862)	
Rev to Exp %		65.07%		63.66%	
Note: (1) Net Difference is Subsidized by General Fund (2) Projected Revenue is Equal					

Note: (1) Net Difference is Subsidized by General Fund (2) Projected Revenue is Equal to Current Year Budget

Council Member Connelly stated regarding the GAFC, the City is projecting a loss of \$296,071 for FY 2016-2017.



Director Fenton stated that is correct. The GAFC is subsidizing by that amount and that is the projection.

Council Member Connelly stated that when looking at the historical figures, it looks like a huge downward trend. He projected that the City would be closer to \$595,000 of revenue based off the annual basis for 2015 and 2016, which would have the GAFC going in the same downward trend.

Council Member Connelly asked what pitch does staff have to keep the GAFC operating.

Recreation Supervisor Kriewall responded to the comments made about the downward trend, stating that the Recreation and Parks Department and Bradford Creek staff members were directed to charge a resident fee and a nonresident fee. As of September 2012, the same fees were added at the GAFC. A family not living in Greenville would pay \$125 more annually. It would be terrific if the GAFC would not offer a two-tier rate.

Council Member Connelly stated that if the City is heading in that direction and according to this budget schedule, the City is asking for \$200,000 just for the GAFC alone. The City will ask the taxpayers to come up with \$.5 million to keep that center operating.

Director Fenton stated that at a time, there were discussions about closing the GAFC (in 2014 or 2015). A lot of public input was received about how people loved the GAFC and the deal was negotiated with the Eastern Carolina Vocational Center, Inc. (ECVC) to donate the building to the City. That enabled the City to apply for the \$500,000 grant. Unfortunately, it might have been free at that time, but now the City is paying for that facility.

Director Fenton stated that the challenge is how to distinguish something like a fitness center from a recreation center. Obviously, a fitness center operates more hours than a normal recreation center, but it takes in a lot more revenue than a normal recreation center does as well. To some level or other, mostly everything done must be subsidized - some at 100%, 50%, or 70%. Hopefully, the Bradford Creek will operate at 98% next year. But recreation services are subsidized in order to provide them at a decent rate to many people. When looking at its budget from a perspective of 25% of this recovery through fees, the Recreation and Parks Department would have a \$6 million budget without that. Obviously, many services would not be provided.

Council Member Connelly stated that he would not want the City to close the GAFC. Closing this center will affect several people, but at some point throwing money into something that is not producing is not a benefit to the public. The public is going to be subsidizing the GAFC for a certain amount of people. That budget could be used differently. If \$200,000 worth of improvements are added next year, that is \$.5 million. In 10 years, the City will lose \$5 million possibly and with that amount, the City could build a new facility and maybe make it work out.



Director Fenton responded that in 2004, the decision was made that the GAFC would be part of the menu of recreation facilities offered by the City. It was added as a facility to serve people and is one of the facilities that has a great opportunity for generating a significant piece of revenue. Other facilities cannot possibly come that close and they are not asked to do so. It is a wellness piece and a price cannot be put on the value of keeping people healthy.

Council Member Connelly asked about staff's pitch for sustaining its annual level of loss. He also asked what are the plans to make it more financial viable for the citizens of Greenville.

Director Fenton responded that the Recreation and Parks Department must continue to market the GAFC. There have been some corporate partnerships in terms of payroll deductions from particular businesses. Sometimes employers will pay for all or part of their employees' membership and then the City gets more people coming from those particular places. Ideally, the location is a problem and maybe that is the downside as to why the City accepted it for free.

Council Member Smiley stated that the City certainly does not want to close down the Drew Steele Center, Guy-Smith Stadium, or the community pool, which are parks and recreational centers and they return things other than money. He asked if the City Council is going to single out one of them, why is the GAFC different from the others.

Mayor Thomas stated that there was discussion a while ago about providing services in the community that no one else provides versus competing with other cities having golf courses and fitness centers.

Mayor Thomas asked if the GAFC and Bradford Creek were once Enterprise Funds.

City Manager Lipscomb stated that the golf course changed from an Enterprise Fund to a General Fund three years ago.

Mayor Thomas asked when the use of the facility reaches its cycle of life where the diminishing returns come into play.

Director Fenton responded that the \$500,000 grant helped to bring the GAFC back to life. The fact that it has an indoor aquatics facility is monumental. There are not too many facilities having indoor swimming and aquatics licensing, and water aerobics all year round. The City has a PARTF (Parks and Recreation Trust Fund) grant with a conversion requirement associated with it. The bigger issue is will the City ever get a PARTF grant again.

Council Member Godley stated that his concerns are the City is spending nearly \$200,000 and seeing this downward trend and whether plumbing renovations and resurfacing a pool are really going to sign up people to go to the GFAC. The City is in a tradeoff situation and an honest question is whether the GAFC is worth keeping open.



Council Member Mercer stated that the GAFC is a benefit to citizens and well used. He asked how much of having this facility is helpful in marketing and attracting people to Greenville.

Director Fenton responded that all of the City's parks and recreational facilities are part of the overall package.

Council Member Connelly asked about the number of indoor swimming pools in the City.

Recreation Manager Shank responded that the one at East Carolina University is typically not open to the public and the Vidant Medical Center has one.

Council Member Connelly asked whether the huge demand would drastically increase the rental fees for that service. He stated that there is not so much supply and a huge demand.

City Manager Lipscomb responded that there is a demand, but it does not seem like the City can get a premium price for it.

Council Member Connelly stated that sometimes adjustments must be made to make models work. Maybe the City should cut hours to a different time for general usage for people, who are going for therapy and different things like that. If the rebuttal is that people are mad about the change, what would they feel like if the GAFC is closed.

Director Fenton stated that might be something that could be addressed through a communication process with all of the GAFC's members. Money may be involved because if the agreement is changed for someone who joined on May 1<sup>st</sup> through the next May 1<sup>st</sup>, that person might discontinue their membership and ask for a refund because of not receiving what was asked for.

Council Member Godley asked about how much is J. H. Rose High School paying to do their swimming practices and how often are they using the pool.

Recreation Manager Shank responded that J. H. Rose High School is charged \$1,200 per season ( $2\frac{1}{2}$  - 3 months). They use the pool about three times a week for one hour.

Council Member Mercer stated that he is familiar with all the pros and cons of these arguments with the exception of reneging on the PARTF grant. He asked staff to give more specifics about the impact that would have if the City goes back on paying that.

Director Fenton responded that he cannot find how it relates to paying that back with interest in any agreement. It does say that the City may not be able to apply and receive future PARTF grants until the City has rectified the problem with the current one.

Council Member Mercer stressed the importance of getting the necessary information, stating that the City absolutely does not want to cut itself out of any future PARTL grants.



Recreation Manager Shank stated that it is also mentioned that the City would pay back the installation of the dehumidifier (\$440,000) that came from the energy efficiency recommendation.

Council Member Godley stated that the City Council really needs to understand the ramifications of the PARTF grants. He asked staff to have the item on the agenda for the next budget meeting.

Council Member Godley stated he would like to receive benchmarks from cities similar to Greenville, including whether they have an aquatics and fitness center and a pool, are they charging "x" amount of dollars for their public school system to hold swim practices at their center, and what are the schools' cost per season. He stated that a charge of \$1,200 over a three-month period seems quite low.

Mayor Thomas stated that budgets for schools are extremely tight. Some counties are literally asking families to pay an athletic fee, a service that others have received all of their lives free.

Mayor Pro-Tem Smith asked about when the City is short in dollars for the golf course and the fitness center, are funds taken from some areas within the Recreation and Parks Department budget to continue offering services at those two facilities.

Director Fenton responded that if revenues come in short, staff tries to reduce costs. But within that same budget, if the revenues at the GFAC come up short, something may be off if money is spent elsewhere. Last year, the revenues and actual budget were over, but those revenues were able to make up for the overage. Sometimes they were over because more money was spent on programs than more money was taken in. The bottom line is the Recreation and Parks Department cannot spend more than what was appropriated and must take in what was projected.

Mayor Pro-Tem Smith requested staff to provide a report showing that at the end of the last 3-5 years how much money has been taken from the two programs at the C. M. Eppes Center and placed in other divisions of the Recreation and Parks Department and the GAFC and Bradford Creek.

Mayor Pro-Tem Smith stated the City Council has discussed the GAFC's and Bradford Creek's shortfalls. The public attended the meetings and people were saying that she wanted to close the golf course. During the discussions about the golf course, no one wanted to make comments about how many people are really using Bradford Creek and the GAFC and whether the services are offered to everybody in the City. Money was taken from an area that is already underserved and used to balance out the operation of Bradford Creek, the GAFC, and some other places. When people feel others should not use those facilities or parks that becomes an issue.



Mayor Pro-Tem Smith stated that she encourages people to lease space at the golf course. Nevertheless, when people are told the golf course is unavailable that makes it a hard sale to the public. The weather causing the golf course to be short with revenues sometimes is known already, but the more people using these facilities the less the City would use an Enterprise Fund.

Mayor Pro-Tem Smith requested an update about the marketing at the golf course. She asked about the rental fee for the clubhouse at the golf course.

Recreation Manager Michael Cato responded that the fee is \$700 for a four-hour block of time on the weekends and \$500 during the weekdays.

Mayor Pro-Tem Smith asked what happened with the First Tee leadership group.

Recreation Manager Cato responded that presently, staff is trying to create a leadership team in this community and people are not getting onboard, but they participate in the discussions. There are three people on the leadership team and they are trying to recruit others. At one point, the program was sold to the Country Club that First Tee could help them specifically. That is not the way the First Tee program operates and works - it is a community program.

Director Fenton stated that the First Tee of Eastern North Carolina was unsuccessful with raising money. The City's program is not an official First Tee Chapter and cannot be until all of this comes together. Recreation Manager Cato was given permission because of his going through the training to offer programs based on the First Tee curriculum.

Mayor Pro-Tem Smith stated that when the First Tee program was brought onboard initially, certain people were asked to be involved to make sure the program would be successful and have a broader reach. That was ignored, and a partnership started at the Third Street School instead. That was not the direction given in order for it to have a broader reach. There are people who could be interested, but the reach is not broad enough.

Recreation Manager Cato stated that the First Tee should be broader than trying to bring a few kids out to Bradford Creek. It is not going to be sustainable that way.

City Manager Lipscomb asked if the part-time marketing position was filled.

Recreation Manager Cato responded that presently, revenues are definitely down so the position has not been filled. During the employment of a marketing business director, Bradford Creek had the worst two years ever.

Mayor Pro-Tem Smith stated that Greenville spent a lot of time having discussions about what First Tee is not and fewer people are interested once they hear that message. She has seen some positive First Tee events on the public access channel.



Page 26 of 26

Director of Fenton stated that the Recreation and Parks Department is not in the driver seat when it comes to the First Tee program, however, staff is ready to cooperate. The First Tee is a strictly run organization.

Council Member Smiley stated that staff is budgeting a subsidy of 65% roughly over the next couple of years at the GAFC. He asked whether staff has been budgeting a 100% subsidy.

Director Fenton responded that it was not looked at as a percentage. Staff knew what the revenue total was. It is supposed to be an Enterprise Fund.

#### ADJOURNMENT

Mayor Thomas left the meeting at 8:38 p.m.

There being no further business before the City Council, motion was made by Council Member Mercer and seconded by Council Member Smiley to adjourn the meeting. Motion carried unanimously, and Mayor Pro-Tem Smith declared the meeting adjourned at 8:40 p.m.

**Respectfully Submitted** 

Polly Jones Deputy City Clerk

#### PROPOSED MINUTES WATERSHED MASTER PLAN WORKSHOP OF THE CITY COUNCIL CITY OF GREENVILLE, NORTH CAROLINA THURSDAY, AUGUST 25, 2016



Having been properly advertised, the Greenville City Council held a workshop on the Watershed Master Plan on Thursday, August 25, 2016 in Conference Room 337, located on the third floor at City Hall, with Mayor Pro-Tem Smith presiding. Mayor Pro-Tem Smith called the meeting to order at 6:00 pm.

Those Present:

Mayor Pro-Tem Kandie Smith, and Council Member Rose Glover, McLean Godley, Rick Smiley, P. J. Connelly and Calvin Mercer

Those Absent:

Mayor Allen M. Thomas

#### Also Present:

City Manager Barbara Lipscomb, City Attorney David A. Holec and City Clerk Carol L. Barwick

#### APPROVAL OF THE AGENDA

Upon motion by Council Member Godley and second by Council Member Connelly, the City Council voted unanimously to adopt the agenda.

#### PUBLIC COMMENT PERIOD

Mayor Pro-Tem Smith opened the public comment period at 6:02 pm, explaining procedures which should be followed by all speakers.

There being no one present who wished to address the City Council, Mayor Pro-Tem Smith closed the Public Comment period at 6:03 pm.

#### PRESENTATION AND DISCUSSION OF WATERSHED MASTER PLANS AND RELATED ISSUES

City Manager Barbara Lipscomb stated she came to Greenville in the summer of 2012 and quickly realized the City had a big drainage problem. Public Works Director Kevin Mulligan came to Greenville in 2013 and immediately began getting requests for assistance,



particularly in Lynndale. The decision was made to do a study, and the results of that study will be presented this evening. She commended Streets Superintended Ronnie Donley and his crew for doing an excellent job of keeping drainage open and ditches cleaned out. Their work has made a huge difference.

#### RECAP OF THE 2013 STATE OF THE STORMWATER UTILITY FUND PRESENTATION

Director Mulligan stated the Clean Water Act, which was established in 1948 and overhauled in 1972, regulates the discharge of pollutants into the waters within the United States. It makes it unlawful to discharge pollutants into navigable waters and makes criminal charges possible for violators. The Act does have teeth – the former owner of American Waste, Inc. in South Carolina was sentenced to 18 months imprisonment for illegal dumping.

The Stormwater Utility Ordinance established an enterprise fund – the Stormwater Utility Fund – in May 2001 to address pending mandates of the Clean Water Act. The intent of the fund is to provide for the management, protection, control, regulation, use and enhancement of stormwater and drainage systems. Greenville has a Phase II NPDES permit that regulates the discharge of stormwater and requires nutrient control of nitrogen and phosphorus.

Director Mulligan stated the Stormwater Management Control Ordinance was adopted in 2004. Requirements of the program include:

- Public education and outreach
- Public involvement and participation
- Illicit discharge detection and elimination
- Construction site runoff controls
- Post-construction site runoff controls
- Pollution prevention/good housekeeping

Typical issues experienced in Greenville include ditch flooding, street flooding and erosion. The City has 75 miles of ditches and erosion is becoming a major problem.

The Meetinghouse Branch Pilot Project was the first of nine watersheds. A watershed is an area of land where all discharge falls within it. The watershed covers 3 square miles (2,000 acres), 90% build-out and the entire basin falls within the City limits. Capital Projects include flood control, stream bank stabilization and water quality retrofits.

Director Mulligan then discussed expected results:

- Modified maintenance practices to be better aligned with City ordinances
  - No mowing
  - $\circ \quad \text{Focus on obstructions in flow line} \\$



- Contracting herbicide spraying
- Revised development regulations
  - Detention of the 2, 5 and 10 year storm events
  - o Detention of the 25 year storm event as deemed necessary by the City Engineer
- Utility fee increase
  - \$.50/ERU annually for five years
  - Equates to \$1.00/month for a typical house
- Commitment to expedite and complete city-wide master planning

Upon completion of the Meetinghouse Branch Watershed Master Plan, the City Council recognized the importance of these plans and of gaining an understanding of how best to remediate the stormwater system so as not to adversely impact other properties either upstream or downstream from where an improvement is planned. As a result, the remaining watershed plans were programmed so the City could determine how best to spend Stormwater Utility funds.

W.K. Dixon, Hazen & Sawyer and CDM Smith were selected as the firms to complete the master planning process, with each assigned an area of the City, as well as a lead role based on their particular areas of expertise as follows:

<u>W. K. Dickson</u>	<u>Hazen &amp; Sawyer</u>	<u>CDM Smith</u>
South City Phase	Central City Phase	North City Phase
Lead-Program Management	Lead-Public Involvement	Lead-GIS/Inventory
Fork Swamp	Greens Mill Run	Harris Mill Run/Schoolhouse Branch
Swift Creek		Johnsons Mill/Parker Creek
Hardee Creek		

#### WATERSHED MASTER PLAN OVERVIEW

Tom Murray, PE, who is the Program Manager for W.K. Dixon, stated the City is broken into nine watersheds. There are three basic project types when talking about stormwater: flood control projects (primary and secondary systems), stream stabilization and water quality (impaired streams). For flood control projects, primary includes open channels, larger streams and culvert crossings, while secondary refers to infrastructure that flows into a primary system.

When the project began, Mr. Murray stated there was no inventory of the City's closed system and mapping had just begun on the open system maintained by the City. He then discussed the benefits of having an inventory – of moving from reactive to proactive:

- Debris blockages removed
- Broken structures repaired
- Illicit discharges identified
- System connectivity



• Increased efficiency for maintenance and service calls

Mr. Murray described the extensive public outreach process, which is still ongoing, and discussed the results of survey questionnaires. Modeling has been completed on all primary systems and on secondary systems selected based on stakeholder feedback. For primary systems, both 25 and 100 year floodplains were mapped and the results were validated against data collected in public outreach efforts.

Council Member Smiley asked if this data will end up in the City's GIS system or if that shows FEMA data.

Director Mulligan stated that both will be available in the system, but in looking at the system currently, FEMA maps are shown.

Mr. Murray stated that primary and secondary systems were evaluated based on anticipated future build-out conditions and improvements were proposed for both the City and the ETJ. Some of those improvements included the following:

- Culvert/Bridge Improvements
- Floodplain Storage/Benching
- Closed system improvements (resizing pipe, adding inlets, replacing old metal pipe)
- Detention (to reduce peak flows downstream)
- Stream Stabilization

Mr. Murray noted that, in each watershed, areas were identified that the City may want to consider for 25-year detention. The City has the ability, within its ordinance, to require more than 10 years.

Mr. Murray further noted that Swift Creek and Greens Mill Run were deemed impaired by both the State and the EPA for benthos. Benthos are insects, crustaceans, mollusks and worms which spend at least part of their lifecycle under water. They are required for a suitable habitat for a stable, diverse population, but are sensitive to pollution typically associated with stormwater runoff.

Impaired waters ultimately require TMDL's (total maximum daily load), enforced by the State and the EPA, although no timeline is established for these waterbodies. They include costly implementation actions and likely have stricter development regulations on impervious areas.

Likely TMDL requirements include:

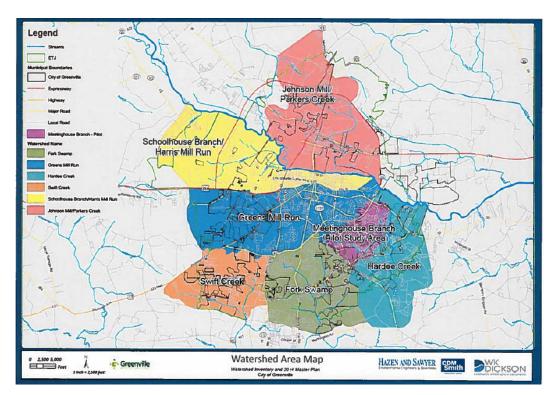
- Recurrent monitoring to measure progress
- Stringent new development regulations
- Implementation of retrofit stormwater control measures



- Additional maintenance and inspection requirements
- Routine progress reporting
- Performance-based (TMDL in effect until monitoring shows goals are met)

#### HIGHLIGHTS FROM SEVERAL WATERSHEDS

Mr. Murray stated he and his colleagues on the project would provide a few highlights from each of the plan areas, offering the following illustration depicting the various watersheds:



Mr. Murray stated the Swift Creek Watershed is a 6.4 square mile area in the Neuse River basin, with Forlines Road being its downstream limit. 33% of this watershed is within the City limits and it is 55% developed for residential land uses. After a brief description of existing conditions, possible causes and potential improvements, he stated the next steps will be submission of monitoring data to the State for review and potential de-listing, which could save the City up to \$300,000 annually.

Mr. Murray stated the Fork Swamp Watershed is a 10.6 square mile area in the Neuse River basin, with Worthington Road being its downstream limit. 60% of this watershed is within the City limits and it is 75% developed for residential land uses. He briefly discussed existing conditions and potential improvements.



Rob Hopper, Project Manager for CDM Smith, stated the Harris Mill Run/Schoolhouse Branch Watershed is a combined 12 square mile area along the Tar River from Ironwood to Greens Mill Run. 15% of the City and 17% of the ETJ is in this watershed with 50% of the Harris Mill Run area built-out and 75% of the Schoolhouse Branch area built-out. He briefly discussed existing conditions and potential improvements.

Mr. Hopper stated the Parkers Creek/Johnsons Mill Run Watershed is a combined 40 square mile drainage area north of and draining to the Tar River. 6% of the City and 15% of the ETJ is in this watershed with 40% of the Parkers Creek area built-out and another 50% expected to be developed, for a total build-out of 90%. Just 2% of the Johnsons Mill Run area is built-out, with another 30% expected to be developed, for a total build-out of 32%. He briefly discussed existing conditions and potential improvements.

Travis Crissman, Project Manager for Hazen and Sawyer, stated the Greens Mill Run (GMR) watershed covers a 13.8 square mile area that encompasses ECU and the downtown area and drains to the Tar River. 29% of the City and 11% of the ETJ is in the GMR basin. Approximately 63% of the area is built out with imperviousness trending up. It includes 76 miles of pipe, ranging in size from 12 to 84 inches, and 4,717 structures. He briefly discussed existing conditions and recommended the entire area be designated 25-year special risk due to numerous major issues.

Mr. Crissman introduced Jason Daw, a Biologist from Moffat & Nichols, Inc., noting he is part of Mr. Crissman's team and used to work for the Department of Environment, Health and Natural Resources. He said that Mr. Daw would address impairment in GMR waters.

Mr. Daw noted water conditions have been monitored in both wet and dry conditions. The chief drivers of impairment in the GMR basin are excessive sediment deposition, channel modification and instability and loss of physical habitat. To be as urbanized as the area is, the water quality in the GMR basin is not that bad, but streams have been straightened, and that is not natural. Much of the sedimentation choking the streams comes from the stream itself. In benthic monitoring, water quality data showed spikes of sediment in wet conditions, and pollutants increase as you move downstream.

Mr. Daw then discussed strategies for improvement:

- Water Quality Recommendations
  - BMP Retrofits
  - Detailed Source Investigations
  - $\circ \quad \text{Pet Waste Awareness Program}$
- Benthic Health Recommendations
  - o Stream restoration and bank stabilization
  - Introduce woody structures and debris (habitat)



Proposed Minutes: Greenville City Council Watershed Master Plan Workshop Thursday, August 25, 2016

- Import desired benthic macroinvertebrates
- Continue monitoring for improvement

Mr. Murray stated the Hardee Creek Watershed is a 8.0 square mile area in the Tar River basin, with 30% of this watershed is within the City limits and 65% developed for residential land uses. He briefly discussed existing conditions and potential improvements.

## **IMPLEMENTATION**

Director Mulligan addressed the projected costs of needed capital improvements, maintenance and operations, noting that prioritization is paramount.

- Capital Improvement Costs \$150-\$170 million 25+ year Timeline
  - Flood Control, Primary \$80-\$95 million
  - Flood Control, Secondary \$40 million
  - Streambank Stabilization \$12.5 million
  - Water Quality \$20.5 million
- Maintenance Costs \$230 million 40 year Timeline
  - 237 miles of pipe \$219 million
  - 17,000 structures \$51 million
  - Less secondary projects Minus \$40 million
- Operational Costs \$3 million Annually

Director Mulligan suggesting establishing a stakeholders group to discuss and select projects from the prioritized list. The list of projects would come from the high priority projects in all categories.

## **OPERATIONAL IMPACTS (MAINTENANCE/ORDINANCE)**

Director Mulligan stated the typical life of a pipe should be 40 years, but the City does not routinely inspect the existing pipe inventory and that needs to change. Crews are corroded pipes and misalignments.

In addition to regular inspections, potential modifications to City ordinances are needed.

- Increase design storm requirements
- Clarification on exemptions from detention
- Define "common plan of development"
- Require inspections during construction

## UTILITY IMPACTS

Director Mulligan stated a Utility Rate Study, with consideration to future development, may be beneficial. It is important to determine how Greenville's rates compare to other



Proposed Minutes: Greenville City Council Watershed Master Plan Workshop Thursday, August 25, 2016

cities. Should commercial rates be separate from residential rates? Should there be a higher fee for super-users? Should the City consider revenue bonds?

City Manager Lipscomb noted there could be a consequence in this. If other areas around Greenville are not doing the same things, Greenville's development costs will be higher so developers may choose to go elsewhere.

Council Member agreed, but said if other communities don't have the same problems as Greenville, or if they are choosing not to address them, the City could still lose development.

Director Mulligan said it would be important to compare Greenville's structure and regulations to cities of similar size.

Council Member Smiley suggested the City may need a Stormwater Commission.

Director Mulligan said he feels a stakeholders group to select projects for a revenue bond would be sufficient.

City Manager Lipscomb said the development community is useful for feedback.

Council Member Connelly asked how many people are paid out of stormwater fees.

Director Mulligan stated Greenville is at 60% of most cities. There are 2-3 engineers, 6-7 to address videotaping and street sweeping, 5 engaged in ditch work and 6-7 working with the closed pipe system.

#### ADJOURNMENT

Council Member Connelly moved to adjourn the meeting, seconded by Council Member Smiley. There being no further discussion, the motion passed by unanimous vote and Mayor Thomas adjourned the meeting at 8:45 p.m.

Respectfully submitted,

Carol & Barwick

Carol L. Barwick, CMC City Clerk

# PROPOSED MINUTES MEETING OF THE CITY COUNCIL CITY OF GREENVILLE, NORTH CAROLINA THURSDAY, FEBRUARY 9, 2017



A regular meeting of the Greenville City Council was held on Thursday, February 9, 2017 in the Council Chambers, located on the third floor at City Hall, with Mayor Allen M. Thomas presiding. Mayor Thomas called the meeting to order at 6:00 pm. Council Member Glover gave the invocation, followed by the Pledge of Allegiance.

**Those Present:** 

Mayor Allen M. Thomas, Mayor Pro-Tem Kandie Smith, Council Member Rose H. Glover, Council Member McLean Godley, Council Member Rick Smiley, Council Member P. J. Connelly and Council Member Calvin Mercer

# Those Absent:

None

Also Present:

City Manager Barbara Lipscomb, City Attorney David A. Holec, City Clerk Carol L. Barwick and Deputy City Clerk Polly W. Jones

## **APPROVAL OF THE AGENDA**

City Manager Barbara Lipscomb asked that acceptance of a Museum of Science Grant be added as the final item on the agenda.

Upon motion by Council Member Smiley and second by Council Member Mercer, the City Council voted unanimously to approve the agenda with the requested addition.

# **PUBLIC COMMENT PERIOD**

Mayor Thomas opened the public comment period at 6:05 pm, explaining procedures which should be followed by all speakers.

Upon motion by Council Member Smiley and second by Council Member Glover, the City Council voted unanimously to allow the public comment period to extend beyond the standard 30 minutes due to the number of people present who wished to address the City Council.

Page 2 of 20



Proposed Minutes: Greenville City Council Meeting Thursday, February 9, 2017

# Ross Houser – 3805 Saxon Court – Greenville

Mr. Houser, a resident of 3805 Saxon Court, stated his concern that bike lanes can be hazardous to both bikers and drivers. Mr. Houser suggested the use of multi-pass lanes, which he feels are sufficient, rather than adding a bike lane on Evans Street with the proposed Evans Street Widening project. He further stated his support for a five-lane option, but did not feel that the current proposed plan was needed.

# Troy Stox - 4003 Lyme Court - Greenville

Mr. Stocks, a resident at Lime Court in South Hall, expressed his concern about how the Evans Street Widening Project could potentially impact property values and contribute to the noise. Mr. Stocks questioned why the focus is on a residential corridor when there are other commercial areas with a high volume of traffic. Mr. Stocks spoke in favor of the five-lane option and stated his opposition to the current proposal and the need for bigger medians. Mr. Stocks further asked that the City consider buffered walkways and bicycle paths.

# Meredith Gander - 828 Emerald Park Drive - Winterville

Ms. Gander stated her opposition to the North Carolina Department of Transportation's (NC-DOT) current proposal for widening Evans Street. Ms. Gander touched on the sentimental value of the property to the residents that would be impacted. She feels that the expansion is not necessary for the area and will have a detrimental impact on the adjacent properties and the families that live there.

# Jason Jones - 4101 Hardwick Court - Greenville

Mr. Jones shared his concern that the proposed widening of Evans Street would be too busy to allow safe bike lanes and walkways, and that the funds that would be used to add bike lanes on Evans Street could be put towards a community need with a higher priority. Mr. Jones suggested utilizing the Greenway for bicycle paths.

# Chris Mansfield - 408 S. Harding Street - Greenville

Mr. Mansfield stated that he is a professor of Public Health at East Carolina University (ECU). Mr. Mansfield said that the bike lanes, sidewalks, and greenway near his neighborhood are positive additions to that area. He feels that bike paths are a needed addition to the Evans Street Widening Project since that area connects Greenville to Winterville. Mr. Mansfield gave his support to NCDOT's proposed plan. Additionally, he stated his support for a STEAM (Science, Technology, Engineering, Art, and Math) project at the Town Common as long as it was done in a deliberate manner that would allow maximum transparency and community input.

# Bill Hill - 402 Shamrock Way - Greenville

Mr. Hill stated his understanding that the Evans Street Widening Project is needed to address traffic flow, but he believes that the goal can be accomplished in a way that can minimizes impact to the surrounding neighborhoods. Mr. Hill expressed his concern about



the cost of this project and questioned the need for bike lanes and walking paths when it seems that only a small percentage of the population utilizes them. Mr. Hill requested that the City Council table this item until more information and alternatives could be provided by NCDOT.

## Mary Snow Hill - 402 Shamrock Way - Greenville

Ms. Hill, with the Shamrock Homeowners Association, commented that the Walk, Bike, Greenville NC Survey does not mention any negative impact where bike lanes and sidewalks may be built. She next addressed Mr. Tony Parker's petition and acknowledged that pedestrian safety is important, and that by looking at some of the comments on the petition, it seems that more discussion is needed. Ms. Hill asked that the City Council table the item until more information could be provided.

## Michael Saad - 307 King George Road - Greenville

Mr. Saad stated that he came to offer support of the proposed Evans Street Widening Project on behalf of the residents of Brooksfield Apartments. Mr. Saad said that while he supports the project, he is concerned that the median is too large, that it will require extra maintenance, and will come at the expense of the two buffers on the road, which he feels are needed to cover some unappealing parts of the area. Mr. Saad questioned the need to protect some of the WNCT-TV9 property on Evans Street while focusing on the west side. Mr. Saad requested that land from both sides of the street be utilized and that the City help the residents of Brooksfield with a traffic solution that will meet their needs.

## <u>Glen Cauvin – 209 Jack Place – Greenville</u>

Mr. Cauvin stated that Paramore has become a cut through for Greenville, with most of the impact coming from Firetower Rd. and Evans St. Mr. Cauvin requested that four stop signs be added to slow the cars down.

## Amy Rundio - 107 Sunshine Lane, Unit B - Winterville

Ms. Rundio stated that she often sees bicyclists and pedestrians on her daily commute to ECU, and she noted that often the road would not allow drivers to get around them. Ms. Rundio stated her support of the inclusion of sidewalks and bike lanes in the proposed Evans Street Widening Project because of the positive health and safety benefits.

## Scott Shook - 3800 Sheffield Court - Greenville

Mr. Shook stated his support of the expansion of Evans Street so that it can function as a true thoroughfare and move the traffic north and south more efficiently. Mr. Shook acknowledged the need for sidewalks and crosswalks, and he stated his belief that the road can be expanded and fit within the existing barriers.

# Bill Kazda - 908 Tiberius Way - Winterville

Mr. Kazda stated his support for sidewalks and bike lanes along the proposed Evans/Old Tar Expansion. Mr. Kazda stated that he uses the existing bike lanes and would like to see



them expanded. Mr. Kazda expressed his belief that more citizens will bike to places like ECU and Vidant if the infrastructure is in place. Mr. Kazda stated that he had seen some reports where property values have gone up due to their proximity to bicycle lanes, so he believes that added bike lanes will add to the health, safety and economy of Greenville.

## Tony Parker - 1928A Cambria Drive - Greenville

Mr. Parker stated his support for NC-DOT's Evans Street Widening Project proposal. Mr. Parker noted that the petition that had been presented to the City Council has signatures from every district in Greenville. Mr. Parker stated that building the infrastructure for bike riders would be a step toward becoming a more inclusive community and he asked the City Council to approve the plan as proposed by the NC-DOT.

## Kori Brewer - 208 N. Harding Street - Greenville

Ms. Brewer, a resident of the Tar River University Neighborhood, stated that she had been initially concerned about safety, property infringement, and property values when the City Council had first proposed adding a greenway near her residence. She stated that since the completion of the Greenway she has had the opportunity to meet some of her community members that use the greenway, and she noted that her property value has gone up. She noted that the East Carolina Injury Prevention Program, a joint effort between the ECU Brody School of Medicine and Vidant with a goal of reducing injuries through community projects, supports bike lanes throughout the City as a way to reduce injuries for those that choose to walk and bike. Ms. Brewer asked that the City Council support this proposed plan.

# Mark Williams - 3803 Sheffield Court - Greenville

Mr. Williams, a resident of the South Hall subdivision, stated that there are only a couple hours during the day when traffic is an issue on Evans Street. Mr. Williams said that the proposed plans by the NCDOT seemed too large and too expensive for what is needed in the area. Mr. Williams questioned the need to add bike paths to a thoroughfare because of the potential safety hazard and unnecessary cost.

## Porter Kauffman - 503 Dobbs Court - Greenville

Mr. Kauffman voiced his concern that the added bike lanes would be a costly addition that would benefit a small portion of the population. Mr. Kauffman asked that the City Council consider a sidewalk that can also be used as a bicycle path. Mr. Kauffman stated that the Southwest Bypass may relieve some of the traffic in that area once it is complete.

# Denise Kauffman – 503 Dobbs Court – Greenville

Ms. Kauffman read a letter for Dr. & Mrs. Marcus Albernez , residents of South Hall. Dr. Albernez asked that the City Council leave the wall that borders the entrances of South Hall intact in its existing location to maintain the community that the residents have built. Dr. Albernez wrote that as a surgeon who has seen the trauma associated with bicycle



accidents, he is not in favor of bike lanes next to roads with that have a 45 mph speed limit. Dr. Albernez wrote that he supports a plan for 5 lanes of traffic with added sidewalks.

Ms. Kauffman also read a letter from Dr. Halel Kenan stating concerns about the proposed plan and requesting that the light be left intact for left hand turns.

## John Joseph Laffiteau - Rodeway Inn & Suites, Room 253 - Greenville

Mr. Laffiteau stated that he is a student at Pitt Community College. Mr. Laffiteau shared excerpts from some the of materials that he is currently reading. Mr Laffiteau recounted an incident that he had at the Sheppard Memorial Library and suggested that mutual lie detector test be administered.

## <u>Claye Frank – 4001 Lyme Court – Greenville</u>

Mr. Frank, a resident of South Hall, asked that the City Council reject the NCDOT proposal . He stated that he is an avid bicycler, but he feels that bike lanes are too risky for this project.

## Daniel Hemme - 3921 Nantucket Road - Greenville

Mr. Hemme, a local attorney with a background in transportation projects, stated his support for including bike lanes into whichever plan is adopted. Mr. Hemme asked that the City Council focus on Greenville's long-term growth and needs.

## Eric Kisling - 4103 Hardwick Court - Greenville

Mr. Kiesling read a letter from Vernon Snyder. Mr. Snyder wrote that the residents along S. Evans Street and Old Tar Road see the need to expand, but are concerned about the potential detriment to their safety and detriment to their quality of life. Mr. Snyder asked that the City Council approve a plan that eliminates unnecessary lanes and bicycle lanes.

## Marianne Montgomery - 1407 N. Overlook Drive - Greenville

Ms. Montgomery spoke in favor of NC-DOT's proposed plan to widen Evans Street and Old Tar Road. Ms. Montgomery noted that she would not be as concerned about the addition of bike lanes if the neighborhoods in the area connected, but since they are primarily cul-desacs, she does not feel that they are a good option for bicyclists to ride through. Ms. Montgomery cautioned against small-minded thinking and stated that she would be in favor of multiuse pathways along Evans Street as well.

There being no one else present who wished to address the City Council, Mayor Thomas closed the public comment period at 7:11 pm.

Mayor Thomas recommended that the two presentations by the North Carolina Department of Transportation be moved to follow Appointments.



Upon motion by Council Member Godley and second by Council Member Connelly, the City Council voted unanimously to follow the Mayor's recommendation.

# **SPECIAL RECOGNITIONS**

# DISTINGUISHED BUDGET PRESENTATION AWARD FROM THE GOVERNMENT FINANCE OFFICERS ASSOCIATION (GFOA)

City Manager Lipscomb stated the City has recently established a new office of Budget and Evaluation, which Assistant City Manager Michael Cowin works closely with. Shelley Leach, who could not be here this evening, is the Financial Analyst, who has worked on the City's budget over the past year. She said the City has again received the Government Finance Officers Association award for Distinguished Budget Presentation, which she then presented to Assistant City Manager Cowin on behalf of Financial Analyst Leach and the Finance Department.

#### **APPOINTMENTS**

# **APPOINTMENTS TO BOARDS AND COMMISSIONS**

## Affordable Housing Loan Committee

Council Member Mercer made a motion to reappoint Melinda Dixon to a second three-year term and to reappoint Anne Fisher to a first three-year term, with both terms expiring February 2020. Mayor Pro-Tem Smith seconded the motion, which carried unanimously. He continued all remaining appointments.

## **Environmental Advisory Commission**

Council Member Godley continued all appointments.

## Firefighter's Relief Fund Committee

Council Member Smiley made a motion to appoint William Franklin to a two-year term that will expire January 2019. Mayor Pro-Tem Smith seconded the motion and it carried unanimously.

## Historic Preservation Commission

Mayor Pro-Tem Smith made a motion to reappoint Myron Caspar to a first three-year term that will expire January 2020; appoint Shelva Davis to fill an unexpired term that will expire January 2019 in place of Jake Postma, who resigned; appoint Mary Cole to a first three-year term that will expire January 2020 in place of Jeremy Jordan, who was no longer



eligible to serve and to appoint Roger Kammerer to a first three-year term that will expire January 2020 in place of Elizabeth Wooten, who resigned. Council Member Godley seconded the motion, which carried unanimously.

<u>Human Relations Council</u> Council Member Glover continued all appointments.

<u>Pitt-Greenville Convention & Visitors Authority</u> Council Member Glover continued all appointments.

Youth Council

Council Member Mercer continued all appointments.

OTHER ITEMS OF BUSINESS (PART 1)

PRESENTATION BY THE NORTH CAROLINA DEPARTMENT OF TRANSPORTATION ON EXTENSION OF AND PREFERRED ALTERNATIVES FOR PROJECT U-5785 FIRETOWER ROAD WIDENING AND CONSIDERATION OF A RESOLUTION SUPPORTING PREFERRED ALTERNATIVES – Resolution No. 018-17

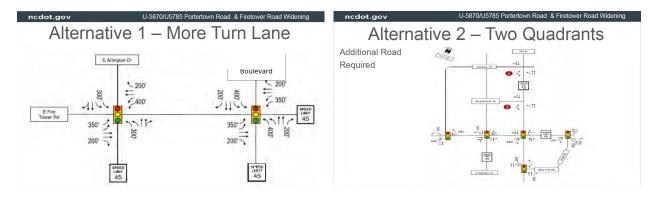
North Carolina Department of Transportation (NC-DOT) Project Development Engineer Bill Kincannon stated he was here to follow up on previous discussion about the need to address the failing of Firetower Road, particularly between Charles Boulevard and Arlington Boulevard. The project is basically to relieve congestion on Firetower Road and Portertown Road by improving traffic operations and enhancing connectivity, and to reduce crashes. He then explained the following typical section for the road:





Unfortunately, according to Mr. Kincannon, the roads don't function properly most of the time, resulting in near total gridlock during peak times. The problem will only get worse as the City grows. NC-DOT has done some preliminary design work in anticipation of extending the current project limits from Charles Boulevard to a point west of Arlington Boulevard.

Mr. Kincannon explained crash dynamics at the intersection of Firetower and Charles, noting that the majority are rear-end and left turn crashes, which is indicative of overcongestion. The same problem exists at the intersection of Firetower and Arlington. Two alternatives were developed in their preliminary design work for alleviating this congestion.



Mr. Kincannon stated Alternative 1 is to basically add more turn lanes. The only way this will work with the volume of traffic would be if the turn lane ran the full length from Arlington to Charles to handle the backup of traffic, and at best it would be a short-term solution given projected growth. Additionally, this alternative would involve a median with no breaks, which would be a problem for businesses in the area.

Alternative 2 is a quadrant intersection, which will shift some of the traffic onto Kittrell Road from the Charles intersection, and onto a road that has not been built yet from the Arlington intersection. This will allow shopping centers to maintain the same access they have currently. City Council approval will be needed for all of this in order to obtain funding.

Traffic Engineer Justin Carroll to provided additional information on the mechanics of how these intersections will work and explained both existing and projected levels of service, A-F, with A being practically free-flowing and F being total gridlock.



Page 9 of 20

cdot.gov					U-5785 Fii	e Tower/Ch	arles/Arling	ton Study
Г	Existing Conditions							
	Intersection			2016 AM PM				
	ire Tower Road			E (65.7) F (8	0.7)			
L	Fire Tower Roa	id at Charles B	oulevard	E (72.0) F (9	9.3)			
	Alt 1 (Traditional Intersections with More Turn Lanes)							
Intersection	2022		2029		2035		2040	
	AM	PM	AM	PM	AM	PM	AM	PM
Fire Tower Road at Arlington Boulevard	D (47.4)	D (43.4)	D (53.9)	F (109.8)	E (71.0)	F (200.4)	F (116.5)	F (285.9
Fire Tower Road at Charles Boulevard	D (50.3)	D (50.0)	E (76.0)	E (74.7)	F (125.1)	F (105.7)	F (147.8)	F (122.1
	Alt 2 (Two Quadrants)							
Intersection	2022		2029		2035		2040	
	AM	PM	AM	PM	AM	PM	AM	PM
Fire Tower Road at Arlington Boulevard	C (27.4)	C (23.2)	C (29.0)	C (27.9)	C (31.5)	D (36.4)	D (47.8)	E (56.3)
Fire Tower Road at Charles Boulevard	C (23.6)	C (28.9)	C (24.6)	C (31.4)	C (26.2)	D (44.0)	C (34.3)	E (69.2)
Fire Tower Road at NW Quadrant	B (14.9)	B (19.7)	B (14.4)	C (22.0)	B (14.0)	D (49.8)	B (14.1)	F (87.5)
Fire Tower Road at Kittrell Quadrant	B (14.4)	C (28.1)	B (15.2)	C (33.4)	B (17.2)	D (43.8)	C (27.2)	F (89.2)
Charles Boulevard at Kittrell Quadrant	C (25.4)	B (15.8)	C (26.7)	B (18.5)	C (27.8)	C (22.3)	C (32.7)	C (29.9)
Arlington Boulevard at NW Quadrant	C (21.7)	C(26.1)	C (23.5)	C (29.1)	C (25.8)	C (31.3)	C (29.8)	E (64.2)

Mr. Kincannon said they are specifically asking for a resolution in support of extending project limits to west of Arlington and inclusion of recommended and intersection and roadway improvements. He then asked


Council Member Smiley moved to adopt a resolution of support for Alternative #2, as recommended by the NC-DOT. Council Member Mercer seconded the motion, which passed by unanimous vote.

# PRESENTATION BY THE NORTH CAROLINA DEPARTMENT OF TRANSPORTATION ON PREFERRED ALTERNATIVES FOR PROJECT U-2817 EVANS STREET/OLD TAR ROAD WIDENING AND CONSIDERATION OF A RESOLUTION SUPPORTING THE PREFERRED ALTERNATIVES – Resolution No. 019-17

North Carolina Department of Transportation (NC-DOT) Project Engineer Maria Rogerson explained that the purpose of this project is to increase capacity and improve traffic flow along Old Tar Road and Evans Street. It is a section of road that is listed as a major thoroughfare by the Greenville Urban Area Metropolitan Planning Organization (GUAMPO) Comprehensive Transportation Plan. She explained the current typical section, noting that the purpose of the median is to provide for left turn movements onto some of the side streets:

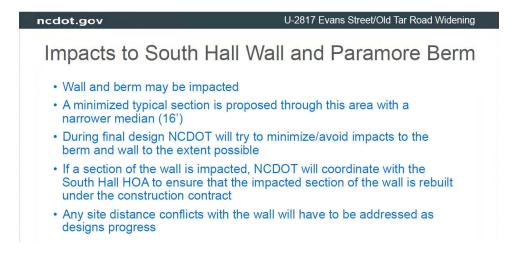


Page 10 of 20



Ms. Rogerson noted that 5-foot bike lanes are proposed. Providing bicycle lanes and sidewalks for cyclists and pedestrians in the project, improves safety and promotes alternative means of travel. Bicycle and Pedestrian accommodations need to be included along Evans/Old Tar, as a critical link in the larger network of bike/ped facilities throughout the City. Both the City of Greenville and NC-DOT have adopted complete streets standards. Sidewalks and bicycle lanes along the Evans Street corridor are supported in the Greenville Horizons 2026 Plan and the Greenville Urban Area Metropolitan Planning Organization's 2011 Bicycle & Pedestrian Master Plan. She then showed examples of existing and proposed bicycle facilities in the area and discussed connectivity of bike lanes around the City.

Ms. Rogerson then discussed the following issues concerning impacts to the South Hall wall and the Paramore Berm:





Ms. Rogerson stressed that these are presently conceptual designs. They have not yet gotten into engineering designs where they can start looking at minimizing these potential impacts.

Because of the high volume of projected traffic at the Old Tar Road/Evans Street intersections with Fire Tower Road and Greenville Boulevard, Ms. Rogerson stated conventional intersection improvements are being investigated along with other design options. Considerations include:

- Quadrant roadway, which provides for left turns away from the main intersection
- Median U-turn options, which restrict left turns at key intersections, providing for those turning movements at U-turn bulb-outs away from the main intersection
- Conventional intersection improvements, which would add more travel and/or turn lanes to a four-way intersection

Ms. Rogerson reviewed two alternatives proposed for Evans and Firetower, and the three alternatives proposed for Evans and Greenville Boulevard and discussed the pros and cons of each. She said NC-DOT is recommending Alternative C in both cases.

Following extensive discussion of alternatives and potential neighborhood concerns within South Hall and Paramore, Council Member Smiley moved to adopt a resolution of support Alternative C, as recommended by NC-DOT, for both intersections, and to proceed with design work, to include bicycle facilities and sidewalks, while making every effort to minimize or remove impacts on neighborhoods on either side of the road, and to keep lines of communication open. Council Member Mercer seconded the motion, which failed by a vote of 2 to 4, with he and Council Member Smiley being the only affirmative votes.

Council Member Connelly moved to adopt a resolution of support Alternative C, as recommended by NC-DOT, for both intersections, while guaranteeing no impact to the walls and berms at South Hall and Paramore. Mayor Pro-Tem Smith seconded the motion. Council Member Smiley said if the City Council adopts this motion, they are asking NC-DOT to guarantee something they can't possibly know without doing the design work. He feels if they find their analysis is leading to either of those impacts, they should come back to tell the Council, but asked if Council Member Connelly is saying he wants NC-DOT to stop work if there will be an impact.

Council Member Connelly said he does.

Mr. Kincannon how the design process would evolve from as proposed, down to multi-use if that doesn't work, then to remove all bike facilities if it still doesn't work, etc. But there is a point at which the road cannot be designed around those parameters and still fit everything in.



Following additional discussion, the City Council voted 4 to 2 in favor of the motion to adopt a resolution of support Alternative C, as recommended by NC-DOT, for both intersections, while guaranteeing no impact to the walls and berms at South Hall and Paramore, with Council Members Smiley and Mercer casting the dissenting votes.

Mr. Kincannon stated the City Council has given them a direction that is literally impossible.

	<b>New Business</b>	
	NEW DUSINESS	
_		_

# **PUBLIC HEARINGS**

City Manager Lipscomb departed the dais and Assistant City Manager Merrill Flood took her place for the remainder of the meeting.

# ORDINANCE TO ANNEX ARBOR HILLS SOUTH, PHASE 5, INVOLVING 7.4973 ACRES LOCATED AT THE CURRENT TERMINUS OF ARBOR DRIVE – Ordinance No. 17-009

Planner Chantae Gooby showed a map depicting the proposed annexation area, which is located within Grimesland Township in voting district #4. The property is currently vacant with no population. A population of 52 people is estimated at full development. Current zoning is RA20 (Residential-Agricultural), with the proposed use being 24 single-family lots. Present tax value is \$187,433, with tax value at full development estimated at \$3,883,433.

Mayor Thomas declared the public hearing for the proposed annexation open at 8:59 pm and invited anyone wishing to speak in favor to come forward. Hearing no one, he then invited comment in opposition. Also hearing no one, Mayor Thomas closed the public hearing at 9:00 pm.

Mayor Pro-Tem Smith moved to adopt the ordinance to annex Arbor Hills South, Phase 5, involving 7.4973 acres located at the current terminus of Arbor Drive. Council Member Connelly seconded the motion, which passed by unanimous vote.

# ORDINANCE TO ANNEX BROOK HOLLOW, SECTION 4, PHASE 2, INVOLVING 5.4450 ACRES LOCATED AT THE CURRENT TERMINUS OF CAMBRIA DRIVE – Ordinance No. 17-010

Planner Gooby showed a map depicting the proposed annexation area, which is located within Greenville Township in voting district #2. The property is currently vacant with no population. A population of 83 people is estimated at full development. Current zoning is



RA6 (Residential [Medium Density Multi-Family), with the proposed use being 19 duplex lots (38 units). Present tax value is \$81,404, with tax value at full development estimated at \$6,797,904.

Mayor Thomas declared the public hearing for the proposed annexation open at 9:01 pm and invited anyone wishing to speak in favor to come forward.

## Steve Spruill - No Address Given

Mr. Spruill, who indicated he is representing the applicant, stated he is available to answer any questions the City Council may have.

Hearing no one else wishing to speak in favor, Mayor Thomas invited comment in opposition. Also hearing no one, Mayor Thomas closed the public hearing at 9:02 pm.

Council Member Connelly moved to adopt the ordinance to annex Brook Hollow, Section 4, Phase 2, involving 5.4450 acres located at the current terminus of Cambria Drive. Mayor Pro-Tem Smith seconded the motion, which passed by unanimous vote.

# ORDINANCE TO ANNEX AMERICAN BUILDERS, INCORPORATED, INVOLVING 0.646 ACRES LOCATED ALONG THE SOUTHEASTERN RIGHT-OF-WAY OF DICKINSON AVENUE EXTENSION (US 264 ALTERNATE) AND 900+/- FEET SOUTHWEST OF FROG LEVEL ROAD – Ordinance No. 17-011

Planner Gooby showed a map depicting the proposed annexation area, which is located within Arthur Township in voting district #2. She noted that this request and the next five are in the same general area. The property is currently vacant with no population, and no population anticipated. Current zoning is CH (Heavy Commercial), with the current and proposed use being a 4,800 square feet construction company. Present tax value is \$136,633, with no change anticipated.

Mayor Thomas declared the public hearing for the proposed annexation open at 9:03 pm and invited anyone wishing to speak in favor to come forward. Hearing no one, he then invited comment in opposition. Also hearing no one, Mayor Thomas closed the public hearing at 9:04 pm.

Mayor Pro-Tem Smith moved to adopt the ordinance to annex American Builders, Incorporated, involving 0.646 acres located along the southeastern right-of-way of Dickinson Avenue Extension (US 264 Alternate) and 900+/- feet southwest of Frog Level Road. Council Member Glover seconded the motion, which passed by unanimous vote.

# ORDINANCE TO ANNEX THE ANN W. MEEKS PROPERTY INVOLVING 2.007 ACRES LOCATED AT THE SOUTHWESTERN CORNER OF THE INTERSECTION OF DICKINSON



# **AVENUE EXTENSION (US 264 ALTERNATE) AND FROG LEVEL ROAD** – Ordinance No. 17-012

Planner Gooby showed a map depicting the proposed annexation area, which is located within Arthur Township in voting district #2. The property is currently vacant with no population, and no population anticipated. Current zoning is CH (Heavy Commercial), with the current and proposed use being a 11,200 square feet plumbing supply business. Present tax value is \$216,115, with no change anticipated.

Mayor Thomas declared the public hearing for the proposed annexation open at 9:04 pm and invited anyone wishing to speak in favor to come forward. Hearing no one, he then invited comment in opposition. Also hearing no one, Mayor Thomas closed the public hearing at 9:05 pm.

Mayor Pro-Tem Smith moved to adopt the ordinance to annex the Ann W. Meeks property involving 2.007 acres located at the southwestern corner of the intersection of Dickinson Avenue Extension (US 264 Alternate) and Frog Level Road. Council Member Glover seconded the motion, which passed by unanimous vote.

# ORDINANCE TO ANNEX THE CHARLES AND VERNA WARTERS PROPERTY INVOLVING 0.894 ACRES LOCATED ALONG THE SOUTHEASTERN RIGHT-OF-WAY OF DICKINSON AVENUE EXTENSION (US 264 ALTERNATE) AND 1.375+/- FEET SOUTHWEST OF FROG LEVEL ROAD – Ordinance No. 17-013

Planner Gooby showed a map depicting the proposed annexation area, which is located within Arthur Township in voting district #2. The property is currently vacant with no population, and no population anticipated. Current zoning is CH (Heavy Commercial), with the current and proposed use being a 1,600 square feet plumbing company. Present tax value is \$147,037, with no change anticipated.

Mayor Thomas declared the public hearing for the proposed annexation open at 9:05 pm and invited anyone wishing to speak in favor to come forward. Hearing no one, he then invited comment in opposition. Also hearing no one, Mayor Thomas closed the public hearing at 9:05 pm.

Council Member Connelly moved to adopt the ordinance to annex the Charles and Verna Warters property involving 0.894 acres located along the southeastern right-of-way of Dickinson Avenue Extension (US 264 Alternate) and 1,375+/- feet southwest of Frog Level Road. Council Member Godley seconded the motion, which passed by unanimous vote.

# ORDINANCE TO ANNEX FOSS ENTERPRISES, INCORPORATED, INVOLVING 13.745 ACRES LOCATED ALONG THE NORTHWESTERN RIGHT-OF-WAY OF DICKINSON



# AVENUE EXTENSION (US 264 ALTERNATE) AND 610+/- FEET SOUTHWEST OF FROG LEVEL ROAD – Ordinance No. 17-014

Planner Gooby showed a map depicting the proposed annexation area, which is located within Arthur Township in voting district #2. The property is currently vacant with no population, and no population anticipated. Current zoning is GC (General Commercial – County Zoning), with the current and proposed use being a 3,750 square feet auto salvage company. Present tax value is \$471,711, with no change anticipated.

Mayor Thomas declared the public hearing for the proposed annexation open at 9:06 pm and invited anyone wishing to speak in favor to come forward. Hearing no one, he then invited comment in opposition. Also hearing no one, Mayor Thomas closed the public hearing at 9:06 pm.

Council Member Connelly moved to adopt the ordinance to annex Foss Enterprises, Incorporated, involving 13.745 acres located along the northwestern right-of-way of Dickinson Avenue Extension (US 264 Alternate) and 610+/- feet southwest of Frog Level Road. Council Member Glover seconded the motion, which passed by unanimous vote.

# ORDINANCE TO ANNEX FOSS ENTERPRISES, INCORPORATED, INVOLVING 3.459 ACRES LOCATED ALONG THE SOUTHEASTERN RIGHT-OF-WAY OF DICKINSON AVENUE EXTENSION (US 264 ALTERNATE) AND 440+/- FEET SOUTHWEST OF FROG LEVEL ROAD – Ordinance No. 17-015

Planner Gooby showed a map depicting the proposed annexation area, which is located within Arthur Township in voting district #2. The property is currently vacant with no population, and no population anticipated. Current zoning is CH (Heavy Commercial), with the current and proposed use being a 7,400 square feet retail business. Present tax value is \$325,363, with no change anticipated.

Mayor Thomas declared the public hearing for the proposed annexation open at 9:07 pm and invited anyone wishing to speak in favor to come forward. Hearing no one, he then invited comment in opposition. Also hearing no one, Mayor Thomas closed the public hearing at 9:07 pm.

Mayor Pro-Tem Smith moved to adopt the ordinance to annex Foss Enterprises, Incorporated, involving 3.459 acres located along the southeastern right-of-way of Dickinson Avenue Extension (US 264 Alternate) and 440+/- feet southwest of Frog Level Road. Council Member Connelly seconded the motion, which passed by unanimous vote.

# ORDINANCE TO ANNEX THE PHILLIP E. TRULL PROPERTY, INVOLVING 1.737 ACRES LOCATED ALONG THE SOUTHEASTERN RIGHT-OF-WAY OF DICKINSON AVENUE



# EXTENSION (US 264 ALTERNATE) AND 1,375+/- FEET SOUTHWEST OF FROG LEVEL ROAD – Ordinance No. 17-016

Planner Gooby showed a map depicting the proposed annexation area, which is located within Arthur Township in voting district #2. The property is currently vacant with no population, and no population anticipated. Current zoning is CH (Heavy Commercial), with the current and proposed use being a 5,500 square feet lawn mower repair company. Present tax value is \$208,862, with no change anticipated.

Mayor Thomas declared the public hearing for the proposed annexation open at 9:08 pm and invited anyone wishing to speak in favor to come forward. Hearing no one, he then invited comment in opposition. Also hearing no one, Mayor Thomas closed the public hearing at 9:08 pm.

Council Member Connelly moved to adopt the ordinance to annex the Phillip E. Trull property, involving 1.737 acres located along the southeastern right-of-way of Dickinson Avenue Extension (US 264 Alternate) and 1,375+/- feet southwest of Frog Level Road. Council Member Godley seconded the motion, which passed by unanimous vote.

## ORDINANCE REQUESTED BY RBS RENTALS, LLC TO REZONE 1.144 ACRES LOCATED 350+/- FEET NORTH OF WEST 5TH STREET AND 180+/- FEET WEST OF BRIGHTON PARK DRIVE AND ADJACENT TO BRIGHTON PARK APARTMENTS FROM MO (MEDICAL-OFFICE) TO MR (MEDICAL-RESIDENTIAL [HIGH DENSITY MULTI-FAMILY]) – Ordinance No. 17-017

Planner Gooby stated that RBS Rentals, LLC has requested to rezone 1.144 acres located 350+/- feet north of West 5<sup>th</sup> Street and 180+/- feet west of Brighton Park Drive and adjacent to Brighton Park Apartments from MO (Medical-Office) to MR (Medical-Residential [High Density Multi-family]).

According to Planner Gooby, The Future Land Use and Character Map recommends office/institutional (OI) along the northern right-of-way of West 5th Street between Schoolhouse Branch and Harris Mill Run transitioning to residential, high density (HDR) to the north and traditional neighborhood, medium-high density (THMH) to the west.

The proposed rezoning classification could generate approximately 106 trips to and from the site on West Fifth Street, compared to the existing zoning, which generates 381 daily trips. Since the traffic analysis for the requested rezoning indicates that the proposal would generate 275 fewer daily trips than the existing zoning, Planner Gooby stated that a traffic volume report was not generated. During the review process, measures to mitigate traffic impacts will be determined.

In 1986, the subject property was incorporated into the City's extraterritorial



jurisdiction (ETJ) and zoned MD-3. Later, this district was renamed to MO (Medical-Office). Water and sanitary sewer are available to the property. There are no known historical designations on the site, nor are there any known environmental conditions/constraints.

Surrounding land uses and zoning are as follows: North: MR - Brighton Park Apartments South: MO - RBS Rental Office (under common ownership of applicant) East: MR - Brighton Park Apartments West: MO - Port Human Services

Planner Gooby stated that, in staff's opinion, the request is in general compliance with <u>Horizons 2026: Greenville's Community Plan</u> and the Future Land Use and Character Map. "In general compliance with the comprehensive plan" should be construed as meaning the requested zoning is recognized as being in a transition area and that the requested zoning (i) is currently contiguous, or is reasonably anticipated to be contiguous in the future, to specifically recommended and desirable zoning of like type, character or compatibility, (ii) is complementary with objectives specifically recommended in the Horizons Plan (or addendum to the plan), (iii) is not anticipated to create or have an unacceptable impact on adjacent area properties or travel ways, and (iv) preserves the desired urban form. It is recognized that in the absence of more detailed plans, subjective decisions must be made concerning the scale, dimension, configuration, and location of the requested zoning in the particular case. Staff is not recommending approval of the requested zoning; however, staff does not have any specific objection to the requested zoning.

Planner Gooby stated the Planning and Zoning Commission voted unanimously to recommend approval of this request at its January 17, 2017 meeting.

Mayor Thomas declared the public hearing for the proposed rezoning open at 9:11 pm and invited anyone wishing to speak in favor to come forward.

# Brian Fegundus – No Address Given

Mr. Fegundus stated he is speaking in favor of this rezoning on behalf of the applicant. He said he has nothing to add to Planner Gooby's presentation, but would be happy to answer any questions from the City Council.

Hearing no one else wishing to speak in favor, Mayor Thomas invited comment in opposition. Also hearing no one, Mayor Thomas closed the public hearing at 9:12 pm.

Mayor Pro-Tem Smith moved to adopt the ordinance to rezone 1.144 acres located 350+/feet north of West 5<sup>th</sup> Street and 180+/- feet west of Brighton Park Drive and adjacent to Brighton Park Apartments from MO (Medical-Office) to MR (Medical-Residential [High



Density Multi-family]). Council Member Mercer seconded the motion, which passed by unanimous vote.

# ORDINANCE AMENDING THE SUBDIVISION ORDINANCE TO EXTEND THE REVIEW TIME OF PRELIMINARY PLATS BY TWENTY WORKING DAYS

Lead Planner Michael Dail stated the Planning and Zoning Commission voted at their January 17, 2017 meeting to sponsor and approve this text amendment. Preliminary plats are development plans that illustrate the layout of individual lots, streets, utilities, stormwater facilities and drainage, and they are typically one of the first steps in the development process and can be required for both commercial and residential development. Planning and Zoning is requesting to lengthen the process from 20 to 40 working days for the review of preliminary plats because of the numerous continuances that have been occurring. Of the six preliminary plats that were reviewed in 2016, three were continued, and this has been a trend over the last decade. The continuances are due to technical issues in land development that arise during the review period pertaining to street extensions, ties into existing transportation networks, street interconnectivity to adjoining properties and driveway cuts. In many cases, the 20 working day standard, which was established in 1989, is proving insufficient to work out these issues. Many of these issues require sit-down meetings between the developer and the review agencies. These continuances impact the public who want to participate in the process. Under the current process, there are only 8 days of review time before the notice is published in the newspaper and, once this notice is published, it has to be continued at the meeting. Citizens are inconvenienced by coming to meetings, only to see the item continued. A 40 day review period will provide for 28 days of review time before the first notice is published in the newspaper. Since preliminary plats are one of the first steps in development, this amendment will not impact the building permit process.

Mayor Thomas asked that this item be tabled to March to allow time for a town hall meeting with the City's Engineering leadership, Planning, Inspections and maybe the Fire Marshall, and to invite the development community and the engineers for a refresher. Perhaps they could submit questions ahead of time so answers could be prepared.

Council Member Mercer noted it would be helpful to have information on how peer cities handle similar matters.

Upon motion by Council Member Connelly and second by Council Member Glover, the City Council voted unanimously to table this item and its related public hearing to March.

# **RESOLUTION TO CLOSE PARKWOOD DRIVE** – Resolution No. 020-17

City Engineer Scott Godefroy stated the City received a petition from Koinonia Christian Center Church Ministries, Inc. requesting the closure of Parkwood Drive from Pearl Drive to



the terminus adjoining the property of the petitioner. Parkwood Drive is a dedicated but an unimproved/unopened street section beginning at Pearl Drive and running east for 170 feet to the terminus at the property of Koinonia Christian Church. Parkwood Drive was proposed to be extended through the property of Koinonia Church. The Church made a request to delete the extension of Parkwood Drive through its property because of future expansion plans. As a requirement of deleting the extension of Parkwood Drive, the unimproved section is required to be closed.

City Engineer Godefroy stated the City Council adopted a Resolution of Intent to Close Parkwood Drive during its January 12, 2017 meeting and scheduled the required public hearing for tonight's City Council meeting. He noted that the Planning and Zoning Commission gave a favorable recommendation to the petition for closure during its December 20, 2016 meeting.

Mayor Thomas declared the public hearing for the proposed street closing open at 9:22 pm and invited anyone wishing to speak in favor to come forward. Hearing no one, he then invited comment in opposition. Also hearing no one, Mayor Thomas closed the public hearing at 9:22 pm.

Council Member Glover moved to adopt the resolution to Close Parkwood Drive. Council Member Connelly seconded the motion, which passed by unanimous vote.

# OTHER ITEMS OF BUSINESS (PART 2)

## (ADDED) ACCEPTANCE OF MUSEUM OF SCIENCE GRANT FOR RIVER PARK NORTH

Assistant City Manager Flood stated the City received the grant notification in December. It is necessary to officially accept the grant and there is no match required.

Council Member Mercer moved to accept the Museum of Science Grant for River Park North. Council Member Connelly seconded the motion, which passed by unanimous vote.

## **CITY MANAGER'S REPORT**

Assistant City Manager Flood stated there has been some conversation about what is being done with the Inspections Division. There was one retirement and two people who resigned to accept other employment opportunities. The retiree came back on a temporary basis, although he had to wait 30 days, so he returned Tuesday of this week. The division is also bringing on a temporary Plans Reviewer, who hopefully will begin work in the next



week or two. Work is being done on an inter-local agreement, which will hopefully be before City Council in March, for an additional inspector that will be available to help in cases where there is a backlog. There will also be reserve inspectors on standby so that they can be contracted when needed.

Mayor Thomas asked what steps are being taken to get the permanent hires in place within the next 90 days.

Assistant City Manager Flood stated the division is within the recruitment period and there are some qualified applicants that came into the process this week. They are under review and, if it is determined they are eligible, interviews will be scheduled so that a selection can be made.

COMMENTS FROM THE MAYOR AND CITY COUNCIL

The Mayor and City Council made comments about past and future events.

ADJOURNMENT

Mayor Pro-Tem Smith moved to adjourn the meeting, seconded by Council Member Godley. There being no further discussion, the motion passed by unanimous vote and Mayor Thomas adjourned the meeting at 9:27 pm.

Respectfully submitted,

Carol & Barwick

Carol L. Barwick, CMC City Clerk

# PROPOSED MINUTES SPECIAL MEETING OF THE CITY COUNCIL CITY OF GREENVILLE, NORTH CAROLINA WEDNESDAY, APRIL 19, 2017



Having been properly advertised, a special meeting of the Greenville City Council was held on Wednesday, April 19, 2017 in the Council Chambers, located on the third floor at City Hall, with Mayor Allen M. Thomas presiding. Mayor Thomas called the meeting to order at 6:10 pm.

Those Present:

Mayor Allen M. Thomas, Mayor Pro-Tem Kandie Smith, and Council Members Rose H. Glover, McLean Godley, P. J. Connelly and Calvin Mercer

## Those Absent:

**Council Member Rick Smiley** 

## Also Present:

City Attorney David A. Holec, City Clerk Carol L. Barwick and City Manager Search Consultant Bob Slavin

# **APPROVAL OF THE AGENDA**

Upon motion by Mayor Pro-Tem Smith and second by Council Member Godley, the City Council voted unanimously to approve the agenda as presented.

# PUBLIC COMMENT PERIOD

Mayor Thomas opened the public comment period at 6:11 pm, explaining procedures which should be followed by all speakers.

There being no one present who wished to address the City Council, Mayor Thomas closed the public comment period at 6:12 pm.

# **CLOSED SESSION**

City Attorney Dave Holec advised that the City Council should proceed with holding a closed session for a review of candidates by Search Consultant Bob Slavin for the City Manager's position.



Proposed Minutes: Wednesday, April 19, 2017 Special Meeting of the Greenville City Council

Mayor Pro-Tem Smith moved to enter closed session in accordance with G.S. §143-318.11(a)(6) for the purpose of considering the qualifications, competence, performance, character, fitness, conditions of appointment, or conditions of initial employment of an individual public officer or employee or prospective public officer of employee. Council Member Glover seconded the motion, which passed by unanimous vote. Mayor Thomas declared the City Council in closed session at 6:13pm.

Upon conclusion of closed session discussion, motion was made by Council Member Godley and seconded by Mayor Pro-Tem Smith to return to open session. Motion was approved unanimously, and Mayor Thomas returned the City Council to open session at 7:38 pm.

ADJOURNMENT

Mayor Pro-Tem Smith then moved to adjourn the meeting, seconded by Council Member Godley. There being no discussion, the motion to adjourn passed by unanimous vote and Mayor Thomas adjourned the meeting at 7:39 pm.

Respectfully submitted, Carol & Barwick

Carol L. Barwick, CMC City Clerk

# OFFICIAL MINUTES MEETING OF THE CITY COUNCIL CITY OF GREENVILLE, NORTH CAROLINA MONDAY, APRIL 24, 2017



The Greenville City Council met in a regular meeting on the above date at 6:30 p.m. in the Council Chambers, third floor of City Hall, with Mayor Allen M. Thomas presiding. The meeting was called to order, followed by the invocation by Mayor Thomas and the Pledge of Allegiance.

**Those Present:** 

Mayor Allen M. Thomas; Council Member Rose H. Glover; Council Member McLean Godley; Council Member Rick Smiley; Council Member P. J. Connelly; and Council Member Calvin R. Mercer

## Those Absent:

Mayor Pro-Tem Kandie D. Smith

## Also Present:

Barbara Lipscomb, City Manager; David A. Holec, City Attorney; Carol L. Barwick, City Clerk; and Polly Jones, Deputy City Clerk

## APPROVAL OF THE AGENDA

City Manager Barbara Lipscomb requested to add a closed session regarding personnel to the agenda.

Motion was made by Council Member Smiley and seconded by Council Member Godley to approve the agenda with the recommended change. Motion carried unanimously.

# **PUBLIC COMMENT PERIOD**

# Glenn Cauvin - 209 Jack Place, Winterville, NC

Mr. Cauvin made comments about the Evans Street/Old Tar Road widening, stating to correct what was written in the newspapers and for the record, some residents never said that they opposed the roads expansion. His comments at another Council meeting were about the anticipated traffic increase in the Paramore community due to the road widening. He asked that someone get back to him at (252) 814-1483. The Paramore community is aware that the road widening needs to be done and this community is looking for equality – whatever is taken from one side, the same should be taken from the other side. The Paramore community is not prepared to give up more than they have to.



# John Davis - 1200 Airport Road

Mr. Davis expressed his concern about the building of a camping deck directly across the Tar River from his house. His house is the only one on the river for a ½ mile in any direction and he has lived there for 30 years. It would not be a good relationship for him or people who camp there and feel they might enjoy a peaceful night on the river in a wilderness situation. He is an outdoor person who has floodlights, outdoor live music, and target shooting. The distance is 200 feet between the other side of the river and his house where the platform is going. He was not notified and was unaware of this site until he saw them unloading the lumber at night. Moving the location for the camping deck a couple of 100 yards from its original site in either direction would keep the camping deck from being an issue.

Mayor Thomas asked Mr. Davis to leave his contact information with staff.

# <u>Steven Hardy-Bras – Greene Street</u>

Mr. Hardy-Bras stated that a week ago, members of the 82<sup>nd</sup> Airborne were in Greenville. For the first time when going out, the veterans felt more accessible, welcomed and included in Greenville because of the improvements on the sidewalks and crosswalks. On behalf of the veterans and the disabled, serving the country in the few years, he thanked the City Council for making sidewalks and making Greenville more accessible and inclusive. The more done to make the City more walkable and bikable, the more inclusively the City is welcoming to tourists and others coming to Greenville to visit.

# <u>Amy Rundio – 107 Sunshine Lane, Unit B</u>

Ms. Rundio spoke about the importance and need for biking. When she moved to Greenville from Florida, she was nervous about finding a new home. However, this cycling community has been great. She found people to spend time with and to explore the City and County and she believes that is something she would have not done, if she had not found Greenville. Having safe infrastructure to allow cyclists to continue to do this would be very important for her and the community.

# <u> Tony Parker – 1928 Cambria Drive</u>

Mr. Parker made comments about the need for sidewalks and bike lanes in Greenville and Pitt County. Many people in the community rely on walking and biking as their sole modes of transportation. The topic of active transportation will come before the City Council twice this evening.

Mr. Parker spoke in support of the proposed resolution on a policy to support bike lanes in Pitt County. Having complete streets will benefit those who have an active lifestyle, but more than anything this type of streetscape will be freeing those who depend on transportation such as wheelchairs, walking and biking. They are a progressive shot in the arm that will help stimulate growth and investment and go a long way to better the health of citizens, both mentally and physically. Movement is good for the body and soul.



# Mary Clay – 343 Third Street

Ms. Clay stated that she is supportive of the bike lanes, sidewalks, and safety for bikers. Cyclists want to be safe and healthy. All of them work, live, and do their social activities in Greenville, and they do what everybody else does, but they do it by bike. She asked the City Council to give them consideration to do it safely, and any considerations given for bike lanes and sidewalks would be appreciated.

# Brian Glover - 1407 North Overlook Drive

Mr. Glover made comments about the issues on the agenda related to roads. The North Carolina Department of Transportation must create that the Evans Street/Old Tar Road widening does go forward and that it does shift some traffic to other modes. The City must make it bikable and the City has to have good transit on that corridor because it is the most important corridor in the City. The City Council must consider the needs of the elderly, children, and people with disabilities of all kinds, and those who cannot afford a car or who simply do not want one. All of those people are being shut out of doing what they want in this community by the road plans made.

Mr. Glover asked for the City Council's support of the resolution on complete streets and to make sure that any further plan for Evans Street/Old Tar Road widening includes multi-module facilities to connect Winterville to Greenville.

## Landen Weaver – Bill Clark Homes

Mr. Weaver stated that Bill Clark Homes is concerned mainly about the left turn from Evans Street onto Firetower Road. They want to make sure that Paramore is not a cut-through because it would devastate the homeowners and property values. Also, landscaping on a buffer is a secondary concern.

# Megan Perry - 601 South Oak Street

Mr. Perry made comments about bikers and pedestrians' safety. As a cyclist, she has experienced many close calls herself not only on even longer recreational rides, but on also cycling to and from work. She has also seen students get struck and some of them have been injured rather severely. Students have to walk in the middle of the streets to get from where they park or from their homes to the campus. The City Council should take in consideration the safety for all citizens and that companies coming to Greenville are looking for bike and pedestrian friendly cities and do look at that as a factor of quality of life.

# Bill Kazda - 908 Tiberius Way, Winterville, NC

Mr. Kazda stated this past Saturday, he had the opportunity to enjoy the new greenway extension and the bike lane on Arlington Boulevard. He thanked everyone for their support of such new infrastructure that would be a benefit not only for recreation, but also for those who commute to the university and the hospital. Hopefully, such attention could be directed to bike lanes on the Evans Street/Old Tar Road improvements and other road widening improvements in Greenville so that citizens can continue to enjoy the economic and health benefits as other towns around the country is seeing.



Mr. Kazda stated that where there are bike lanes and infrastructure, 46% of Americans, who have access to a bike, would be more likely to ride them if there is infrastructure where they feel safe. Several studies have shown that businesses are near bike infrastructure because people on bikes will not spend as much money in one visit as someone in a car, but they would spend more at those businesses from month to month.

## **CONSENT AGENDA**

City Manager Lipscomb introduced the following items on the Consent Agenda:

- Acceptance of Single-Family Loan Pool Disaster Recovery Funds from the North Carolina Housing Finance Agency
- *Removed For Separate Discussion* Renewal of Contract with The Ferguson Group
- *Removed For Separate Discussion* Establishment of Fair Market Value for 1009 West 5<sup>th</sup> Street
- *Removed For Separate Discussion* Establishment of Fair Market Value for 1119 West 5<sup>th</sup> Street
- *Removed For Separate Discussion* Establishment of Fair Market Value for 1404 West 5<sup>th</sup> Street

Council Member Connelly requested to remove four items listed under the Consent Agenda for separate discussion, including the renewal of the contract with The Ferguson Group and the establishment of Fair Market Value for three properties: 1009 West 5<sup>th</sup> Street, 1119 West 5<sup>th</sup> Street, and 1404 West 5<sup>th</sup> Street.

Motion was made by Council Member Smiley and seconded by Council Member Mercer to approve the remaining item under the Consent Agenda. Motion carried unanimously.

## **CONSENT AGENDA ITEMS FOR SEPARATE DISCUSSION**

## **RENEWAL OF CONTRACT WITH THE FERGUSON GROUP**

Council Member Connelly asked staff to give an update on some of the initiatives and grants that the City received from The Ferguson Group over the last fiscal year.

Assistant City Manager Merrill Flood responded that most notably this year, the designation of Highway 264 as an interstate would not have happened without The



Ferguson Group. The Ferguson Group is having discussions with not only HUD (U. S. Department of Housing and Urban Development), but also with the local congressional delegation about a lead based paint grant application for the City. Also, they have been urging funding to help in the aftermath of Hurricane Matthew.

Council Member Connelly asked whether the City received \$500,000 from the COPS Grant.

Assistant City Manager Flood responded that is correct.

Council Member Connelly asked whether the City has heard anything from The Ferguson Group as far as budget cuts from the new administration.

Assistant City Manager Flood responded yes. The Ferguson Group has given staff monthly updates as to the proposed budget that is in front of Congress and areas that the City needs to mobilize to support the local funding initiatives. Last week, staff sent them the City's participation in CDBG (Community Development Block Grant) activities. The Ferguson Group is carrying the City's messages forward.

Mayor Thomas stated that although the City was unsuccessful to date, both the TIGER grant applications were very instrumental in that. Sometimes it's not just the things The Ferguson Group are successful with, it is how much effort that they put in other things as well. Also, the Ferguson Group is trying to help with the Pitt-Greenville Airport funding for an extra airline out of Greenville.

Motion was made by Council Member Smiley and seconded by Council Member Connelly to approve and authorize the City Manager to execute the contract agreement with The Ferguson Group. Motion carried unanimously.

## ESTABLISHMENT OF FAIR MARKET VALUE FOR 1009 WEST 5TH STREET

Council Member Connelly stated that this property was purchased in September 2011 for \$32,867. The City Council is charged with establishing a fair market value, which is presently \$18,000. Council Member Connelly asked about the reason behind the City paying such a high rate for this house.

Assistant City Manager Merrill Flood stated that at the time it was purchased, the appraisal cost came out at that amount, and the house was in a different condition. Once the City purchased the home, it was considered as a contributing structure. The Department of HUD (U. S. Department of Housing and Urban Development) had some guidelines as far as how the City had to renovate the house and that would have been an expensive rehab. Since that time, there has been interest to purchase and renovate the home by a family member.



Council Member Connelly stated that understandably, 2011 was not exactly the height of the market so paying a premium for it is not the same if it was 2005 or 2006. Council Member Connelly asked why it was so much more at that timeframe.

Assistant City Manager Flood responded that the City had interest in the area and between 2004 and 2010, the City purchased, 230-260 properties through bond, CDBG, and HOME funds. The City was its own worst enemy; the City was affected by the market and real estate prices because of being actively engaged with acquisitions at the time.

Council Member Connelly asked about the condition of the house between 2011 and now. Has the City just neglected the property and let it deteriorate?

Assistant City Manager Flood responded that the City has done minor things to secure the house. No major renovations were done and paint is obviously an issue, according to the appraisal report of flaking and peeling paint on the inside. Over time, a house that is not lived in begins to show signs of wear.

Council Member Connelly stated the City Council is charged with establishing the fair market value for this property. He asked whether the City Council should use the \$18,000 appraised value or is the City Council setting a different value for the property.

Assistant City Manager Flood responded that staff is asking the City Council to set the fair market value based on the appraisal report. Unless, the City Council has an idea on what the price would be then staff would advertise the property at 1009 West 5<sup>th</sup> Street through the sealed bid process.

Council Member Connelly asked about the advertisement method for the sale of this property. Does staff use paper publications and websites such as Trulia, Zillow, and realtor.com?

Assistant City Manager Flood responded that past practice has been to advertise that properties are available for sale basically through <u>The Daily Reflector</u> as a legal notice. Also, available properties for sale are advertised at the City's website as well.

Council Member Connelly asked whether the City can list this property with a real estate broker.

City Attorney David Holec responded that the City is still required to go through the sealed bid process. That is one of the methods available. The other is the negotiated offer and upset bid method, but the City cannot just retain a realtor and then put the property up for sale with an asking price without one of those legally authorized procedures.

Council Member Connelly stated that his concern is when the City sells these properties, the City should get the highest and best price for these properties and offer them to as many people as possible. Paper publications are not exactly where they once were.



Internet-based advertisements are probably more effective. His concern is that the City is not advertising in the current manner.

Council Member Godley stated that <u>The Daily Reflector</u> does a great job with covering Greenville's news, but the City should advertise with the <u>New York Times</u> as well. People around his age group are thinking about making that first purchase of a home. Not many of them are looking at newspapers or will turn to them for potential listings. That should be something that the City Council should look at in the future.

Council Member Godley stated the City Council must make sure that the City's investments pay off and are not simply a money pit when money is lost over a 4-5 year period of time.

Mayor Thomas stated that purchasing this property was not a good result, but he also does not want this discussion to end without acknowledging that staff has made a lot of good decisions as well. The guidelines should have been known by all before getting the City in that situation and it was a learning experience.

Motion was made by Council Member Smiley and seconded by Council Member Glover to establish fair market value of the property at \$18,000 and to authorize the sale of the property located at 1009 West 5th Street by the sealed bid method, as outlined in N.C. General Statutes 160A and 268J. The motion passed with a 3-2 vote. Council Members Glover, Smiley, and Mercer voted in favor of the motion and Council Members Godley and Connelly voted in opposition.

# ESTABLISHMENT OF FAIR MARKET VALUE FOR 1119 WEST 5TH STREET

Motion was made by Council Member Smiley and seconded by Council Member Glover to establish the fair market value of the property at \$9,600 and to authorize the sale of the property located at 1119 West 5th Street by sealed bid method, as outlined by N.C. General Statutes 160A and 268J. The motion passed with a 3-2 vote. Council Members Glover, Smiley, and Mercer voted in favor of the motion and Council Members Godley and Connelly voted in opposition.

## ESTABLISHMENT OF FAIR MARKET VALUE FOR 1404 WEST 5TH STREET

Assistant City Manager Merrill Flood stated that this property was part of early on revitalization efforts. The appraisal price is \$19,800 and that is the recommendation for the fair market value for this piece of property.

Council Member Connelly asked if it is true that the City paid \$120,000 for this property.

Assistant City Manager Flood responded that an old dry cleaning business and a gas station was on this property so the City paid for some cleanup as well.

Mayor Thomas asked if the City received funds to help with the cleanup.



Assistant City Manager Flood responded that HUD (U. S. Department of Housing and Urban Development) dollars were used to do the cleanup.

Council Member Connelly asked if there is a reason why the City paid an inflated amount of money. That is a \$101,200 loss for the City.

Assistant City Manager Flood stated that as in the past, the City seeks to purchase property using the method of appraisal and reappraisal to establish what the price point should be to purchase it. That was based upon the appraisal and the review of appraisal, which is typical.

Council Member Connelly stated that he wants to see improvements made west of the City and on West 5<sup>th</sup> Street. His concern is that the City is paying exorbitant amounts of money for properties. Whether the tax dollars come from the federal, state, or local level, they are still tax dollars. Taxes are taken out of paychecks on a monthly basis.

Council Member Connelly stated that as a City Council Member for 1 ½ years, he has seen more real estate that has gone badly and his concern is that it is always because of the use of federal funds. There is no excuse because the City could use those federal funds in other manners and better ways. There are plenty of houses in West Greenville that could use \$101,200 or \$120,000 for rehabilitation.

Mayor Thomas asked about when this property was purchased by the City.

Assistant City Manager Flood responded that this one was purchased in April 2014.

Council Member Smiley asked about the toxic chemicals on the site.

Assistant City Manager Flood stated that when the property cleanup was done, the City had to go through the Environmental Phase I and identify what was there and that is booked into the price. When federal dollars are used, you have to acquire under the Uniform Relocation and Acquisition Act. While issues dictate the City is not liable in removal of blighted conditions, the appraiser takes in account the existing conditions of the structure and what the market and comparables are on a square foot basis for these properties.

Assistant City Manager Flood stated that this property has a commercial zoning and the highest and best use was determined to be a commercial use and the end that factored into the appraiser's establishment of what the value is on that particular piece of property. When using the USPAP (Uniform Standards of Professional Appraisal Practice) conformity, you are not necessarily aware of all of the appraiser's thoughts whenever it comes to establishing those values, but that is the avenue that the City is in when using federal dollars to purchase property.

Council Member Smiley asked whether the environmental hazards on this property would have been an obstacle to a private development of the site.



Assistant City Manager Flood responded yes.

Council Member Smiley asked whether those hazards have been removed and is the property now open for private/commercial development.

Assistant City Manager Flood responded yes. There was mainly soil contamination and the City cleaned up the property.

Council Member Smiley stated so that a significant amount of the value that the public has received from this process has been removal of circumstances, which would have kept that property in a blighted condition (perhaps in perpetuity), in the absence of somebody willing to step in and assume the risk of cleaning it up. That risk has been assumed and is now extinguished.

Assistant City Manager Flood responded that is correct.

Council Member Godley asked whether the City is obligated to pay fair market value for the City's new real estate acquisitions.

Assistant City Manager Flood responded that if federal funds are used, the City is obligated to pay the fair market value.

Council Member Godley stated that this item was put on the Consent Agenda, which means that unless a Council Member pulls it for separate discussion it could be approved and unnoticed. The City is going in the hole for these purchases so the City Council must be smart and frugal about this moving forward.

Council Member Connelly stated that he is aware there were environmental concerns and just because they are created, the City is not responsible for the cleanups.

Assistant City Manager Flood stated that the purpose was not to purchase the property to create a City of Greenville gas station or laundry mat, but it was purchased to clean up a blighting situation. When the City Council adopted the Revitalization Plan, blighted properties were identified and without investment by the City, they would remain or the City would work to clean up them. This is one of those properties.

Council Member Smiley asked whether the properties nearby are probably worth more because they do not have a blighted property sitting right next to them.

Assistant City Manager Flood responded that the real estate value can be affected by property cleanup. The City has some interest in one more consisting of about four properties that had a transmission shop on it. That will come before the City Council for consideration in the upcoming months and for the very same reasons: square footage value, zoning, highest and best use, and determination by the appraisal. The City had to spend equal amounts to clean up these situations.



Council Member Smiley stated that it is the City Council's job to try to do good things for the community. If there is a toxic pit in the middle of the community, it is the task of this City Council to make sure it gets cleaned up and sometimes the cheapest way is for the City to do it. Maybe the City can find someone else to do the cleanup and that would be great, but sometimes it is not possible.

Motion was made by Council Member Smiley and seconded by Council Member Glover to establish the fair market value of the property at \$19,800 and to authorize the sale of the property located at 1404 West 5th Street by sealed bid method, as outlined in N.C. General Statutes 160A and 268J.

Council Member Glover stated that if these properties remain vacant, there will be problems with transients living in them and vandalism could occur as well.

Council Member Glover asked whether these people, who are interested in the properties, are moving back to Greenville and remodeling the homes or redeveloping the properties.

Assistant City Manager Flood responded that for the various properties, there have been redevelopment proposals by people who made the offers. This is the very first step, determine fair market value, and market them through the sealed bid method, they will come back with a bid and a redevelopment proposal for the property. In each case, an interested party indicated that they are willing to buy the properties and to invest for redevelopment.

Council Member Glover asked about the type of investments for redevelopment.

Assistant City Manager Flood stated that the three that the City has now are all commercial. There has been interest by redevelopers for commercial purposes.

Council Member Glover asked if there will be any more fast food stores and 24-hour drive through stores.

Assistant City Manager Flood responded that staff heard uses that will be supportive of the neighborhood.

Council Member Godley asked how many of the 230 houses have been sold.

Assistant City Manager Flood responded that the City is on house number 37 or 38 and the City had combined lots. The City had a number of substandard structures/lots to come down, and this will be the first commercial investment. The appraisal that was done was for a house and property so there was some value.

Council Member Godley requested that the discussion of advertising City properties for sale online should be placed on a future City Council meeting agenda.



There being no further discussion, the motion passed with a 3-2 vote to establish the fair market value of the property at \$19,800 and to authorize the sale of the property located at 1404 West 5th Street by sealed bid method, as outlined in N.C. General Statutes 160A and 268J. Council Members Glover, Smiley, and Mercer voted in favor of the motion and Council Members Godley and Connelly voted in opposition.

**OLD BUSINESS** 

REQUEST BY HOME BUILDERS SUPPLY COMPANY TO PURCHASE CITY-OWNED PROPERTY LOCATED AT WILSON STREET AND LINE AVENUE, BEING PITT COUNTY PARCEL NUMBER 19999

Assistant City Manager Merrill Flood stated that this request was before the City Council at its March 20, 2017 meeting. At that discussion, the City Council wanted to hear more information about the proposed and intended redevelopment by the petitioner. An offer has been made by the Home Builders Supply Company (Home Builders) for a piece of property that was donated to the City in October 1993 by the Higgs' heirs. The property is located on Wilson Street and Line Avenue. It is 11,300 square feet and the recent evaluation by the Pitt County Tax Assessor has the property valued at \$4,550. After hearing plans by the proposed redeveloper, if the City Council decides to move forward, staff would secure an appraisal, bring the report back to the City Council for establishment of the fair market value, and then advertise the property through the sealed bid method.

Council Member Smiley asked about the current use of the property.

Assistant City Manager Flood responded that it is a parking lot being used for overflow parking for the Guy-Smith Stadium.

Council Member Smiley asked whether it is regularly used for that purpose.

Director of Recreation and Parks Gary Fenton responded there might be times when some of the activities held at the Guy-Smith Stadium Park might have a use for the additional parking. There are about 29 parking spaces in that parking lot and they are seldom used. Council Member Connelly asked about the appraisal cost in the amount of \$1,500 for this property.

Assistant City Manager Flood responded that is staff's estimate, which is based on incoming appraisal reports.

Council Member Connelly stated the appraisals for the other properties discussed earlier this evening were \$550. Why is the appraisal for this property three times as much?



Assistant City Manager Flood responded that in part of that, the City would get a review appraisal, and that is two appraisal reports.

Council Member Glover stated that she does not understand why the City would want to sell this parcel because there are times when this parking lot is full. Losing those 29 parking spaces would invite people to park their vehicles more into the neighborhoods and people are doing that already. During the summer months, the parking lot is used for the ballpark and the pool is open. She would not be in favor of the City selling this property because the business has already built a new building plus if the company is granted to purchase this property then the business is pushed into the residential area.

Motion was made by Council Member Smiley and seconded by Council Member Glover to deny the request.

Darsine Sowers, CFO for Homebuilders Supply, displayed photos of the property and stated that the property has been at the location since 1948. Home Builders has been in business since 1948 and the property is a result of a cut-through. The company has acquired more land overtime. The road was absorbed into the current parking structure. Since 2006, Home Builders does not own the property, but the company has been paying the property taxes on that small section, which is about a quarter of an acre.

Mr. Sowers stated the reason for the Home Builders' request is the business is growing and they have the opportunity to expand, and this section would open up a ½ acre, about 20,000 square feet of ground space for them to continue development. The company has an alternative site for it to grow, which is their sister facility in Wilson, North Carolina. They would like to keep the development and growth in Greenville. Home Builders has the opportunity potentially to add a full-time employee as a result of this growth and expansion of their business.

Mr. Sowers stated that another question raised at the March 20, 2017 City Council meeting was about the parking situation. He had discussions with the neighbors and they do not have a problem with the company investing in, changing and moving the business more towards commercial. Most of the homes in the area is rentals with the exception of 3-4 homes on a corner, which are not maintained as nicely. Most people choose not to park in the parking lot instead they use a road for parking for Little League baseball parking behind the dugout or in the swimming pool area. If they do park, they will park on the side of the road. The parking lot is not being used effectively.

Mr. Sowers stated that Home Builders' proposal is to put the expansion on the corner and there will be nicer fencing. The memorial plaque would be predominately displayed on the property and moved anywhere based on the City's choice of location. The company will bring its highest and best offer because it is a sealed bid process and they cannot afford someone else to purchase the property.



Council Member Glover stated that most of the photos displayed rental properties, some homeowners' properties are located behind the dugout and pool, and there is a one-way street where the parking lot is located.

Mr. Sowers stated that their proposed development really does not impact those homeowner's properties as much. Myrtle Street is a one-way street. Anyone who built or developed in the area knows that their business is a lumber company. Home Builders employ many of the people who live there so they do not want to stand in the way of progress.

Council Member Connelly stated that he feels that it would be great if the plaque remains on the same property because it was donated to the City.

Council Member Connelly asked about the company hiring an additional employee due to the proposed expansion.

Mr. Sowers responded that they have a temporary part-time position and the company has been busy.

Council Member Glover asked about how far the company is planning to build out on Line Avenue.

Mr. Sowers responded that right now, the company has no plans for any structures. It would just be fencing and then they would enclose and use that area for some of the company's lumber supplies and a second staging area, possibly.

Council Member Smiley stated that selling this property is not in the City's best interest. The City has strong uses for this property and substantial plans for this area and the baseball. The parking will be needed plus there is no other parking in the area that the City could buy. This land is worth more to the City than it is likely to get in terms of an appraised value or a bid from this company. Since he does not want the City to sell the property, he does not want it to be appraised for the purpose of selling it. Council Member Smiley recommended to deny the request.

There being no further discussion, the motion to deny the request passed with a 3:2 vote. Council Members Glover, Smiley, and Mercer voted in favor of the motion and Council Members Godley and Connelly voted in opposition.

#### **New Business**

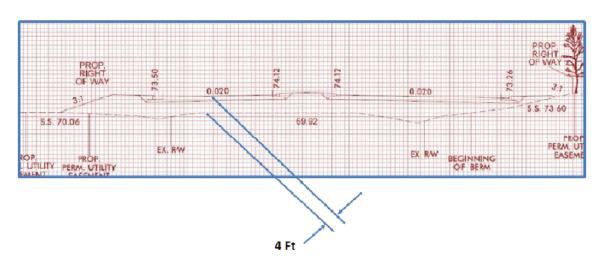
### <u>UPDATED PRESENTATION BY THE NORTH CAROLINA DEPARTMENT OF</u> <u>TRANSPORTATION ON PREFERRED ALTERNATIVES FOR PROJECT U-2817 EVANS</u>



### <u>STREET/OLD TAR ROAD WIDENING AND CONSIDERATION OF RECOMMENDED PROJECT</u> <u>DESIGN</u> – (Resolution No. 028-17)

Project Engineer Bill Kincannon from Division 2 of the North Carolina Department of Transportation (NCDOT) gave information regarding the current project status. This project is currently on hold from the City Council meeting of February 9, 2017. The NCDOT spoke with City Council Members, the homeowners associations (HOAs) along the corridor, and various members of the public. The typical section has been revised to minimize the impacts. The corridor has been viewed for median reductions and accessibility. The NCDOT has done some initial stormwater management engineering to figure out the elevations of the road in certain sections. Also, the NCDOT has looked at the intersections from Winterville to Greenville Boulevard to see what can be done to improve them, minimize impacts to property and businesses and homeowners. Any further design is on hold until approval and an adopted resolution are received from the City Council.

Mr. Kincannon explained the engineering review findings stating that the initial 23 feet raised median can be reduced to 17.5 feet in many places. Too much reduction of the median results in some impact in some impact to traffic flow and reduces turning movements and accessibility at several key intersections including Ashley Meadows, West Meath, and Martinsboro. The NCDOT also found that they can reduce the impacts at the Greenville Boulevard intersection by changing their alternative. The NCDOT has done some initial hydraulics study, which basically tells them the elevation of the road because, right now, there is a ditch section. The ditches will come out, pipes will go in, there will be curb and gutter so the elevation is going to change and the water will move to the nearest outfall. The following is a sketch of the section exactly in the center between the two driveways at South Hall.



### **Elevation Changes for Drainage**

Station 160+00 Centered between N and S South Hall entrances

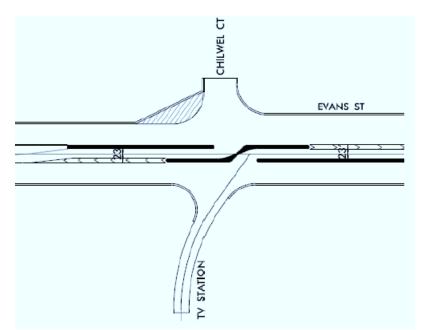


At station 1600 precisely in the center of the two driveways, the elevation will change to 4 feet, which is going to make a significant impact to both sides of the road. At the wall and berm of the other side, there will be some lesser impacts probably from 1-3 feet.

Mr. Kincannon explained how the NCDOT will reduce some of the impacts, stating they will be going block by block to reduce underground utility placement impacts using placement as close as possible behind the curb. The City leadership and NCDOT are working closely with the Greenville Utilities Commission (GUC) to minimize aerial easements including using the GUC's poles within the right-of-way whenever feasible and agreeable.

Mr. Kincannon state that the NCDOT had discussions about using staged construction. If they must impact the wall, berm or anywhere they are going to affect a property and structure, they will determine the impact, establish a green space and place a barrier fence in front of the planting area. That will be done so the people who live there will not have to look at a construction site the entire time. This will be done ahead of the actual construction. The sight distance clearing will be reduced to the minimum required by design standard. They will minimize the medians widths to accommodate traffic access while still providing protected turn lanes.

Mr. Kincannon displayed the following median configuration of the intersection of Chilwel Court and Evans Street across from the TV Station.



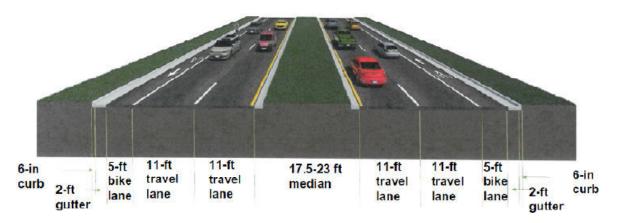
This a typical place where there are opposing left turns and by placing the medians this way, they can put people in a protective left turn in either direction and maintain the access that NCDOT wanted at these locations. The NCDOT received some inquiries about what is going to happen with the medians. These medians can be as they are on Firetower Road where there are larger medians and plantings can be established in them to enhance their aesthetic appeal.



Mr. Kincannon explained the typical section through the corridor, stating that NCDOT will reduce the initial median where possible. The original configuration was two 12 feet inside lanes and two 14 feet outside lanes resulting in a 74.5 feet curb to curb width. The proposed lane configuration is four 11 feet lanes and two 5 feet bike lanes resulting in a 76.5 curb to curb width. The NCDOT is accommodating the bicyclists. This is an appropriate lane width for this speed and the urban setting. This configuration fully supports the City of Greenville <u>Horizons 2026 Community Plan</u>. The following is a sketch of the recommend typical section.

### **Recommended Typical Section**

 Purpose of the project is to increase capacity and improve traffic flow along Old Tar Road and Evans Street. This approved section meets that objective.



Mr. Kincannon summarized the NCDOT's commitment to minimizing impact to Evans Street and Old Tar Road property owners:

- Barriers (Walls and berms) will like be impacted These impacts will be addressed with HOA or other owner's groups individually
- Department is willing to include wall replacement construction in project construction contract
- Berm retaining walls will be implemented where practical with input from citizen groups with goal to maintain a project standard
- Affected berms not sustainable by retaining walls may be rebuilt as practical with vegetation replaced
- Construction will be staged to allow vegetation placement and barrier replacement ahead of roadway construction when possible
- When practical plantings will be installed separately from main contract to establish growth and maintain barrier
- Safety fence installed between revised barrier and construction



Mr. Kincannon stated that when the NCDOT looked closely at the impacts to the properties throughout the corridor, they also took a look at the intersections. The Alternative C quadrant design may result in reduced accessibility to Greenville Boulevard businesses on either side of Evans Street. There will be extended extra lanes on Greenville Boulevard resulting in significant right of way acquisition and impacts to businesses and reduced parking. The pedestrian access at this intersection is currently not really there. A few individuals are crossing at the intersection where there is paint. They are crossing half way back and in between cars. The design team looked at the safety concern of U-turns on Greenville Boulevard at the end of the median near the railroad.

Mr. Kincannon stated that Alternative D maintains traffic as well as Alternative C.



The movements are basically the same as they are now. The NCDOT is adding one left turn lane. The movements remain the same with the lanes shifting from three lanes to two instead of the current two lanes dropping to one. To facilitate pedestrian crossing, a crosswalk will be built at the signalized intersection at Martinsboro Street and a pedestrian head will be placed there so that pedestrians will have a controlled crossing. Also, NCDOT is looking to do the same thing on the other side to facilitate a safe crossing location. That is to place one at Red Banks Road and that leaves one place to cross on Greenville Boulevard. Greenville Boulevard is a difficult place to establish a crossing. Across the State, there are not a lot of safe crossing in a vicinity similar to this one.



Mr. Kincannon stated that with Alternative D, the NCDOT has been able to drop a lane on both sides of Greenville Boulevard. This will allow less property and parking lot impacts. So, this is something that the City Council should strongly consider.

Mr. Kincannon stated that there were inquiries about statewide triple left locations. Ten examples of the statewide triple left locations are listed in the following slide.

### Statewide Triple Left Locations

- US 401 at Skibo Rd, Fayetteville
- · Raeford Rd at All American Expy, Fayettevile
- Western Blvd at NC 24, Jacksonville
- · Wendover Ave at Cridland Rd, Greensboro
- US 70 at White Oak Rd, Gamer
- Wendover Ave at Holden Rd, Greensboro
- Wendover Ave at I-40, Greensboro
- Wendover at I-73, Greensboro
- Bruton Smith Blvd at I-85 ramps, Concord
- Leadmine and US 70 at Crabtree, Raleigh

Council Member Smiley stated that the three turns on Greenville Boulevard hang a left into Evans Street. Council Member Smiley asked whether Evans Street will be three lanes at that point.

Mr. Kincannon responded that currently, Evans Street has a double left and two receiving lanes then the second receiving lane drops and the traffic must merge. Three lanes will be going across Evans Street or across Greenville Boulevard and three lanes coming around to make a turn. The following examples have the same turning movement merge while the NCDOT proposal travels 1,700 feet before someone actually merges.

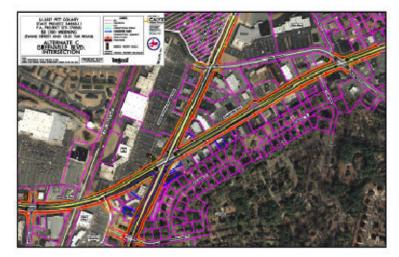


The example on the left at Garner merges in about 1,400 feet. The example on the right is Leadmine at US 70 Crabtree and the Triple F is from the top right corner down under Crabtree and within 1,400 feet of it, one is actually merging into an interchange. So, the same movement is there and less space. These are all over the state and work well. There have been two studies done that indicate there has been no noticeable change in crash patterns or frequency.



Mr. Kincannon stated that Alternative D on Greenville Boulevard has all legs of the intersection and full movement. The difference is if one is on Greenville Boulevard, turning south on Evans to go to Winterville, there are three left turn lanes. If one is on Evans Street on the north side of the road coming across Greenville Boulevard, there are three feeding lanes that will help the traffic at the intersection and the traffic going through the intersection.

Mr. Kincannon stated regarding Alternative C, if one is in Winterville coming up Old Tar Road, turning left into Evans Street, making a turn left onto Greenville Boulevard, and going to Highway 11, one cannot make that left turn.



Alt. C on Greenville Blvd

One must go through and turn right at Bells Fork and carry Bells Fork around, turn right on Greenville Boulevard, and take Greenville Boulevard back through.







Mr. Kincannon stated that with Alternative D, the signal phases are the same as they are now but there are more lanes. Typically, the outside lane will provide the support when the traffic is the busiest at the peak hours. City staff and the NCDOT pointed out everybody ques up on the inside lane and fewer people use the outside lane to make a turn. On the Triple F, people are only going to use that to merge when the traffic is the busiest. The majority of the time, people are going to que up, similar to what they do now, and there will be more on the inside lane and a few more on the outside or middle lane. There might be a straggler on the outside.

Council Member Smiley stated that with Alternative C, the NCDOT is getting rid of left turns. The advantage is that the NCDOT is gaining to reduce impacts on some of the surrounding properties. Council Member Smiley asked whether the NCDOT is losing something with safety by reinserting up the left turns on the north side corridor.

Mr. Kincannon stated that some safety will be gained by changing some movements. The people who are familiar with the area will know where to go and how to use the intersection. When people, who are unfamiliar with the area, go through this intersection without a left turn lane, there is likely to be some confusion.

Mr. Kincannon stated that one thing that he dislikes about Alternative C is the access on the southeast quadrant. The cars can only get there from two directions at the intersection and not all four. The other part is the turnaround location on Greenville Boulevard makes him nervous. A definite concern is at the free end, where the railroad is located, there is going to be an uncontrolled turn where people are making that move now, and more people will be making it.

Mr. Kincannon recommended that the City Council take a hard look at Alternative D because it works, there is less reduction and more access, and the City will have less rightof-way impacts with Alternative D than with Alternative C.

Mayor Thomas asked about the design having equity on both sides of Evans Street.

Mr. Kincannon responded that NCDOT is doing symmetrical widening as close as literally possible, not favoring one side or the other. There are places to do a best fit where you are going to shift one side to the other. There is enough on both sides of the road and NCDOT is trying to keep it in the middle. To respond to a comment that he heard earlier about the Alternative C at Fire Tower Road, drivers will be able to turn left from Evans Street onto Greenville Boulevard in either direction.

Mr. Kincannon stated it was pointed out that there are 18-20 triple lefts in the State. They are at Greensboro, Jacksonville, Fayetteville, and Garner. There are a lot more of these than there are quad movements.

Mr. Kincannon stated that he truly believes in Alternative C at Fire Tower Road and Old Tar Road at the Evans Street intersection. Alternative D will give the City what it needs to



function at this point with fewer impacts to both the business community and the travelling public. Division 2 is requesting that the project development continue with NCDOT's stated commitments. They are taking this seriously and are committed to putting this road through there with least impact to the people, getting them through the process as painlessly as possible, and minimizing impacts to properties adjacent to the project.

Council Member Connelly expressed his appreciation of the wonderful work that the NCDOT has done. He stated that he has received letters from several subdivisions, including Paramore, South Hall, Willoughby Park, and Shamrock. Paramore had no intentions of halting this project, but the residents thought that they were unfairly thrown into the mix. There are so many people on that corridor, who will be adversely affected by this road widening. Now they have a true understanding of the impacts of this project. The NCDOT provided solutions and the majority of the people are happy with them.

Council Member Connelly asked as far as the width of the lanes, is it safer to have 11 feet lanes rather than 12 feet lanes.

Mr. Kincannon responded that if he were building a freeway, he would want 12 feet lanes. If he wants people to pay attention while they are driving, he would build something with 11 feet lanes. Some studies show that 11 feet lanes are actually safer and give a calming effect. This section is perfectly acceptable from an engineer's perspective, and that is one thing that all were in agreement.

Council Member Smiley asked about the sidewalks not being on the sketch.

Mr. Kincannon responded that the sidewalks are not on the drawing, but they will go in the berm area. The sidewalks are not going to add or subtract anything from the overall project footprint.

Mayor Thomas asked if the utilities are running under the berms and sidewalks.

Mr. Kincannon responded that is correct. Utilities are going to run through the berms and easements. The City is perfectly fine with having the utilities under the sidewalk.

Council Member Connelly asked if the resolution is passed tonight would it have any effect on the timetable for the project being completed.

Mr. Kincannon responded that NCDOT is still onboard to make its delivery in February 2021.

Council Member Godley stated that some things have resulted out of this process, including more public opinion, happier citizens and more precise science. This is a \$35 million investment from our government into the City and it is going to be able to take citizens from point A to B in a more swift fashion.



Mayor Thomas thanked the NCDOT for its communication with the HOAs and the City Council and for eliminating some of the uncertainty. People want to know when the NCDOT is moving into the City where there are memories and homes. The NCDOT has taken some advanced steps and concepts that the City Council had really not thought about initially. This is an important project for the City as well as the City's MPO partners and other areas.

Mr. Kincannon stated that the next step is to go to hydraulics and to do the full study so that the NCDOT will know exactly where the road elevation is going to be. Once that information is received, the NCDOT can project it out and tell people exactly what the impacts are going to be and what can be done about them.

Council Member Mercer stated that the \$35 million for this project has been put out there, but clarification is needed for it being \$50 plus million.

Mr. Kincannon responded that \$35 million is the construction cost estimate and the remainder is right-of-way cost, which will not be nailed down firmly until a decision is made about which model to use and what can be done to reduce the impacts to that cost.

City Attorney David Holec explained that the City Council previously adopted a resolution, which includes the guarantee of no impact on the walls and berms and Alternative C. The presentation this evening has made a difference. If the City Council desires to go in this direction, the City Council should amend the previous resolution in order to give different direction.

City Attorney Holec stated that a proposed resolution has been prepared which amends the previous resolution. The NCDOT is asking that the City state its preferred alternative. The proposed resolution removes the guarantee about no impact on the walls and berms. But, the proposed resolution does include the construction of bicycle lanes and sidewalks throughout the project. The proposed resolution is based on the presentation that was made and the added language to show that it is based on the NCDOT stated commitment to using sound engineering judgement to minimize property impacts to the Evans Street/Old Tar Road community property owners. It also includes the preferred alternative, Alternative D. Previously, the City Council had Alternative C as the preferred alternate for the Greenville Boulevard/Evans Street location and now the City is stating its preference for Alternative D.

Mayor Thomas asked if the project includes crosswalks.

Mr. Kincannon responded that it is not in the resolution, but it is part of the design to have crosswalks at Red Banks Road and Martinsboro Street. The NCDOT is moving people away from the intersection to cross the road so that the City has the visibility factor that the City does not have at the intersection.

Council Member Connelly asked will the resolution cover the 11 feet wide lanes.



Mr. Kincannon responded that the NCDOT included the 11 ft. wide lanes, a bike lane, safe corridor to drive on, a modern engineered design 5 ft. bike lane, and reduced medians literally at every place possible.

Council Member Connelly asked about the vegetation.

Mr. Kincannon responded that the vegetation areas will be determined once the NCDOT determines their impacts.

Motion was made by Council Connelly and seconded by Council Member Smiley to approve a resolution amending Resolution No. 019-17 in accordance with the North Carolina Department of Transportation's recommendations. Motion carried unanimously.

#### RESOLUTION AUTHORIZING THE CONVEYANCE OF CITY-OWNED PROPERTY LOCATED AT 611 ROOSEVELT AVENUE TO THE KCC COMMUNITY DEVELOPMENT CENTER – (Resolution No. 029-17)

Senior Planner Amy Lowe stated that staff is recommending to convey this city-owned property to the KCC (Koinoia Christian Center) Community Development Center. The property at 611 Roosevelt Avenue was purchased originally with CDBG (Community Development Block Grant) funds. Staff is proposing to donate the property to this non-profit organization for them to carry out their mission to create an improved neighborhood by adding affordable housing in West Greenville. It is their plan to use their own funding to rehabilitate this house and then potentially donate or lease it to a low-to moderate-income family.

Senior Planner Lowe explained that under the provisions of this conveyance, there will be restrictive covenants in place to ensure that the public purpose of this donation will be carried out plus the project will be monitored by staff. Staff is pleased to be partnering with this organization and hope to develop capacity with them to do more projects in the redevelopment area as well.

Motion was made by Council Member Glover and seconded by Council Member Smiley to adopt the resolution authorizing conveyance of 611 Roosevelt Avenue to the Koinoia Christian Center Community Development Center for rehabilitation and eventual purchase by a low-to moderate-income family.

Council Member Connelly stated that Mayor Pro-Tem Smith is in support of this item and he read her comments:

First, I would like to apologize for my absence at tonight's meeting, but I had previously scheduled business before the City Council decided to reschedule this meeting. In my absence, I want my thoughts to be known on a few agenda items.



I am in full support of authorizing the conveyance of 611 Roosevelt Avenue to be rehabbed by KCC Redevelopment Center. I personally drove through the area to get a better feel and understanding of what was currently taking place with surrounding homes. This home will be in line with the other five homes that have already been rebuilt or rehabbed. This will make a complete block of renovations which has a tremendous improvement in the entire area. I feel that in order to be effective in our efforts as a City, we should be more intentionally in developing blocks or clusters of homes versus spot rehabbing which makes the process to sell far more challenging.

If one feels that if the surroundings are new with the renewed outlook, they tend to be more inclined to purchase in the area. The improvements of the exterior alone with replacing the collapsing chain linked fence will give the appearance of people caring about their neighborhood and also create a stronger sense of safety.

I would like to thank the Community Development Department for its work and finding ways to help low- to moderate-income families, who may not otherwise be able to purchase their own home with the special opportunities. And for securing the CHDO (Community Housing Development Organization) as KCC's Community Development Center helps to reduce the blight in identified areas of the city.

> Keep up the great work!!! Kandie D. Smith Mayor Pro-Tem

There being no further discussion, the motion passed unanimously to adopt the resolution authorizing conveyance of 611 Roosevelt Avenue to the Koinoia Christian Center Community Development Center for rehabilitation and eventual purchase by a low-to moderate-income family.

#### <u>UPDATE ON COASTAL PLAIN BASEBALL LEAGUE POTENTIAL EXPANSION INTO THE</u> <u>GREENVILLE AREA</u>

Director of Recreation and Parks Gary Fenton stated that the Coastal Plain Baseball League's (CPL) program bills itself as the nation's hottest summer collegiate baseball league. In 1997, there were six participating communities. Currently, there are 15 participating communities (10 in North Carolina, two in South Carolina, two in Virginia, and one in Georgia). The CPL features collegiate players from across the nation and each team is limited to a maximum of four players from any one single institution.

Director Fenton stated that the season runs from late May to early August. The Guy-Smith Stadium was originally considered as a possible temporary venue for the CPL until the



community could develop a new stadium facility. However, the local Babe Ruth League season runs May and June with post season play taking a big piece of July. So, there would be numerous conflicts and through meeting with the Babe Ruth League leadership, it was felt that two leagues playing in this same stadium, even temporarily, was problematic. Understandably, the CPL also had discussions with Pitt Community College (PCC) and perhaps with ECU as well.

Director Fenton stated that additionally, the CPL will ultimately need a stadium with a capacity of about 1,500. The current capacity of Guy-Smith Stadium is about 1,200, but there are numerous other stadium upgrades needed, including accessibility issues, locker room improvements, and concession needs. As noted, the long term is the CPL would need a permanent facility. One possibility as a long-term, big idea by the City Council is a sports complex for youth baseball and softball that could also ultimately accommodate the CPL. The idea of a possible future development of such a sports complex was one of the 2017 goals in the report, *A Greater Greenville Strategic Plan Goals and Objectives 2016-2018*. Also, this discussion has been on the table for some time.

CPL Operating Chief Officer and Commissioner Justin Sellers stated that the CPL is interested in the Greenville market. It fits their geographies with franchises in Edenton, Wilson, and Morehead City, North Carolina. The CPL could help the East Carolina University program by putting four of its students in their franchise and that could be beneficial.

Mr. Sellers stated that the facility at Guy-Smith Stadium will not lend itself to the long-term success of a viable franchise. That is based on where the CPL is heading. The CPL is going in its 21<sup>st</sup> year and had a lot of new ball parks since 2008. They have 8-10 new cities and two more have been added recently and are they are being further investigated. A good seven of those are looking at brand new facilities similar to what was done in Holly Springs, North Carolina.

Council Member Smiley asked whether the CPL expects a municipality or governmental entity to spend millions of dollars to create a place for the team to play baseball. Mr. Sellers responded that the municipality would find a place where the CPL could be long-term successful tenants. It might be a brand new facility completely dedicated to the team or a facility that is part of a bigger project with other sport programs wanted by the City, and the team is housed there at that facility as well. Ultimately, in order to do something along this level, there would need to be an investment by the community as far as whether that is heavy renovations to an existing facility like Guy-Smith Stadium or a new facility.

Council Member Smiley asked if the City spent \$10 million, is the CPL able to pay a lease that would be sufficient to service the debt on \$10 million. Council Member Smiley stated that would be a lease of \$700,000 a year.



Mr. Sellers responded that the lease would be nowhere near \$700,000. It would be a long term lease within the 10-20 year range, and on a new facility, somewhere in the \$50,000-\$60,000 a year range according to what Coastal has right now.

Council Member Smiley stated that implicitly, a team like this is asking a community to partner with it in a very large financial way in order to secure having the benefits of a minor league baseball team in the City.

Mr. Sellers responded that is correct.

Mayor Thomas asked if the CPL had discussions with PCC.

Mr. Sellers responded that they have had preliminary discussions with PCC as far as an entry level program. The CPL would require a long-term response before bringing a franchise to Greenville because of the significant investment for them.

Mayor Thomas stated that he has spoken unofficially with leadership at PCC and they seem to be receptive to the concept. PCC has a great baseball facility, but that is not the long-term solution.

Mayor Thomas asked whether an upgraded Guy-Smith Stadium would be of interest to the CPL.

Mr. Sellers responded that the Guy-Smith Stadium would require significant upgrades, based on CPL's working in other cities and what it has seen in other cities. The CPL is similar to what a Single A baseball team would present to Greenville. The difference being the students are still in college instead of going pro right out of high school.

Mr. Sellers stated that the CPL has several teams growing, 3,000 plus people. For example, Gastonia has already worked toward moving even further ahead on its \$15,000 million project. He has not contacted architects to find out exactly what usage the Guy-Smith Stadium could serve long term. Rather than considering the investment of getting the Guy-Smith Stadium to a right level, building a new facility would be better suited and could be a bigger part to the City Council's overall plan for the City.

Mayor Thomas asked about the number of annual home games for minor league baseball. Mr. Sellers responded about 70 home games.

Mayor Thomas asked about the CPL's home games.

Mr. Sellers responded that their home games are around 28-30.

Council Member Godley stated that the hot topic nationally is always the public funding of sports facilities. The football stadium in Atlanta, Georgia was \$1.5 billion for the Falcons.



Council Member Godley asked whether there has been a situation where other communities have, in fact, built new stadiums and at what costs.

Mr. Sellers responded that on the low end, a new sports complex is estimated at \$3.5 million such as the one in Lexington, South Carolina, which was built two years ago. Holly Springs' facility was \$13 million and Gastonia is projecting a \$15 million tag on its new stadium. Something in the \$5.5-\$8 million range would get Greenville what it needs with the ability to have a facility that can be advantageous to other entities wanting to bring in tournaments and other events. If Greenville surrounded a sports complex with accessible fields, the door would be opened bigger for an attractive market - people who want to bring in travel baseball tournaments and similar things during the spring or even while the Coastal Plain League team is on the road.

Mayor Thomas stated that at its January 2017 Planning Session, the City Council voted a multi-sports complex as one of the City's priorities.

Council Member Connelly stated that he would like the sports complex to happen in Greenville. His hesitation is that is a significant financial investment to be made. The CPL is looking for the City to make some kind of commitment, saying that the CPL would be willing to come to Greenville at a temporary location. Perhaps at PCC, if that would be feasible. In his personal opinion, the City of Greenville would be as well able to move forward with a sports complex than probably any community in Eastern North Carolina. Greenville could easily attract 1,500-2,000 fans per game due to the amount of kids, who are so interested in baseball. Council Member Connelly asked if the City moves forward with this, is the CPL looking for a guarantee.

Mr. Sellers stated that the CPL is patient and wants to do what makes sense. It has other places that are in front of Greenville right now as far as the timeframe goes. They must be ensured that the City Council is onboard and willing to make the commitment. As far as bringing a franchise to Greenville, the CPL would want to make sure that everybody on the City Council and in the City feel comfortable with a long-term commitment. Regardless, if ironing that out takes a couple of years.

Mr. Sellers stated that it took about four years to get Holly Springs the way the CPL has it and some of that was construction related. The CPL is the best fit for Greenville as far as creating something during the summer that is baseball related especially. He is happy to continue negotiations, discussions, and going down the exploratory path to figure out what options are available. Holly Springs is a stadium built more so for parks and recreation type of needs so there are adjoining fields and other things. Gastonia is looking at doing something more like Fayetteville where the focus is on a big draw facility and building around it. It entails figuring out what makes sense for everybody involved and how the CPL can be a part of it.

Council Member Mercer stated there is a sentiment of those who have spoken, that if there is a way forward with this, it is probably some sort of sports complex and that question is



probably one this community has to decide not solely on the basis of the CPL team, but looking at other considerations. The City Council has not set a timetable for that, but he is glad to hear that CPL's patience may go out for 1-2 years. It may take that long as a community to sort out what can be done with that first bond program.

Council Member Mercer stated that he would like the team to see the community's response over a period of a couple of years before the City is able to make a commitment. But, it does not sound like that kind of formula is available and that is understandable because the CPL needs a commitment from Greenville before locating a team here. The City Council would have to look at other proposals for a sports facility.

Mr. Sellers stated that CPL does not want to ever rule anything out, but typically given what is working elsewhere and where the CPL is trying to become more successful, they do not want to bring a franchise that is going to pack up and leave Greenville. Of their existing 15 franchises, the average lifespan is 17 years. When they bring a franchise to Greenville they want to know that it is there to stay.

Motion was made by Council Member Connelly and seconded by Council Member Mercer to direct staff to study the potential for locating a Coastal Plain League team in Greenville.

Council Member Glover stated that there are already problems with parking including people parking their vehicles the wrong way on streets, there is a one-way street, parking on both sides of a street, and neighbors cannot get out of their driveways. This is a potential mess because people will be parking everywhere in the neighborhood. The entire neighborhood located near the Guy-Smith Stadium should be considered before the City Council makes a decision about the location of a sports complex.

Council Member Glover expressed her concerns about how something like this is done in other City neighborhoods, stating that she can see the potential and the excitement, but before the City makes a commitment the people in the community should give their input. Staff has been asked to do some research and should discuss that with the people in the community to see how they feel about it. There are several churches in the neighborhoods and a meeting can be held at either one of them.

Assistant City Manager Merrill Flood stated that based on the motion and in the City Council's goals, there is the idea of a sports complex with multi-fields. Staff will further try to study, refine and discuss programming and then come back with regular updates to the City Council as milestones are hit in that evaluation process. Hopefully, that will form a program.

Council Member Smiley stated that the City's economic study impact statement suggests that either pools or indoor courts would be a far better investment for the City. He presumes that staff will consider that study as well.



Council Member Mercer stated there is no question that the City will not harm the existing youth baseball programs. If the City Council moves forward with some kind of complex, it would certainly be situated in a way to foster development around such a facility and to fit the City's goals.

There being no further discussion, the motion passed unanimously to direct staff to study the potential for locating a Coastal Plain League team in Greenville.

#### <u>UPDATE ON THE SISTER CITIES INITIATIVE AND CONSIDERATION OF A MEMORANDUM</u> <u>OF UNDERSTANDING</u>

Public Information Officer Brock Letchworth gave an overview of the Sister Cities International program and the benefits of its membership, and he summarized his meetings with prospective partners.

**Overview of Sister Cities International** 

- Sister Cities partnership is a broad-based, long-term partnership between two communities in two countries
- Formed when highest elected or appointed official from both cities sign off on an agreement
- Participants in Sister Cities program can have any number of sister cities
- Offers connections between communities that are mutually beneficial and relevant for partners
- Usually overseen by a nonprofit Sister Cities organization made up of volunteers
- Sister Cities organization pursues activities/areas important to it including municipal, business, trade, educational, and cultural exchanges
- Sister City organization includes a liaison from the City who is often a member of the Board of Directors

Public Information Officer Letchworth displayed photos and stated that in November 2016, Greenville was visited by the delegation from Yeonsu-gu District in Incheon, South Korea. The delegation toured City Hall, the Greenville Utilities Commission building, some of the uptown area, East Carolina University, and Pitt Community College.

Public Information Officer Letchworth stated that at the November 10, 2016 City Council meeting, the City Council directed staff to move forward with the establishment of a Sister Cities International program for the City of Greenville and staff has done so. In December 2016, the City joined the program at a cost of \$765 annually for membership dues, which will be increased in future years to \$780. The benefits of the membership are 1) staff assistance in connecting to other cities, 2) governance and policy services, 3) visa consultations, 4) background checks, and 5) assistance in obtaining grants.

Public Information Officer Letchworth stated that he has been in communications back and forth with representatives from Yeonsu-gu about their visit and the City's plans moving



forward. Also, he has taken time to have discussions with representatives from Sister Cities organizations throughout North Carolina getting an idea of how they operate and exactly what the City needed to do. In early March 2017, he met with Assistant City Manager Merrill Flood and Human Relations Council Members Byung Lee and Heena Shah to discuss the next steps for establishing a successful program. This group established the organizational structure for the Sister Cities Association (SCA) of Greenville.

Public Information Officer Letchworth stated that City Attorney Dave Holec and he prepared the Articles of Incorporation and submitted them to the North Carolina Secretary of State. An application for tax-exempt status (501c3) will be forthcoming. The Mission states that the Sister Cities Association of Greenville, North Carolina seeks to promote multicultural understanding and unity between the City of Greenville and its sister cities. Its goal is bringing communities together through the exchange of ideas and experiences in the fields of education, culture, the arts, business, and economic development. The SCA of Greenville will:

- Serve as the overall Sister Cities corporation with its tax exempt status applied to all of the Sister City Committees
- Represent and promote each of the Sister City committees, providing information to interested individuals and organizations, potential volunteers, the media, and City Hall
- Serve as the forum for communication among the various Sister City committees
- Facilitate fundraising for the individual Sister City committees
- Set criteria for the selection of future sister cities for Greenville, NC

Public Information Officer Letchworth stated that recently, he met with representatives from the East Carolina University (ECU), Pitt Community College (PCC) and the Greenville-Pitt County Chamber of Commerce (Chamber) to gauge their interest in being a part of or having representation with the Sister Cities Association. Jim Hopf made comments about how this aligns closely with the new Chancellor Staton of ECU and his priority of global awareness. Additionally, Amelia Martin of PCC (Global Affairs) said that she has been thinking of ideas about how the group could provide exchanges through such an association. The Chamber also expressed its interest. Future meetings are planned with the Pitt County Schools, Vidant Health Center, private schools, civic groups, and the churches in Greenville. The SCA of Greenville is only going to be as strong as the interest and volunteers involved.

Public Information Officer Letchworth stated that Yeonsu-gu is awaiting the approval from the City Council for a memorandum of understanding (MOU) for friendly exchanges and bilateral cooperation. Under the MOU, Greenville and Yeonsu-gu shall:

• Pursue joint development by working on exchanges and cooperation in diverse fields including, but not limited to, economic development, education, and culture



- Provide active cooperation so that they can maintain a constant relationship regarding common interests and exchange projects while putting in efforts for ongoing exchanges
- Actively facilitate cooperation between organizations in public and private sectors while providing conveniences during visits to each other for the advancement of friendly relationships

Public Information Officer Letchworth stated that if a MOU is approved by the City Council, Yeonsu-gu would like to return to Greenville for a signing ceremony. The proposed dates are May 29-31, 2017 or June 4-6, 2017. (May 29 is Memorial Day and a Council Meeting is scheduled for June 5.) Yeonsu-gu is requesting a delegation from Greenville to visit when possible with preference being late September 2017 for its annual culture festival. No money is currently budgeted for the Sister Cities initiative. There are grants available for exchanges and opportunities are there for financing such a trip, but that must be worked out before taking a trip to Yeonsu-gu.

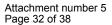
Mayor Thomas stated that he canvassed other cities and asked about their process. Byung Lee is the one who is really excited about the Sister Cities program. All said the obvious key is to have an enthusiastic set of cities who are interested in running a nonprofit to do the exchange. It is a huge advantage for Greenville to have a university and it is extremely important in terms of carrying that torch forward because it provides for partnership.

Mayor Thomas stated that he is interested in the program because it is great to see diversity in the community and some citizens and first and second generations of other parts of the world excited about connecting to Greenville. He is always for economic development relationships and cultural ties. Having the delegation visiting Greenville was obviously impressive. Greenville is not a small community – this is a very tech oriented new community, which is very interesting. Basically, the City Council is saying that this is a good idea to proceed forward and give blessings to setting up a group for the nonprofit, and the City Council has oversight.

Public Information Officer Letchworth responded that is correct. The enthusiasm and support from the community is needed. The other important thing is the City is not seemingly disrespectful on how this is going and playing out and will not be something to happen instantaneously. The City must raise funds, which would take some time and he explained that to the delegation. They are very excited about potentially returning to Greenville for a signing ceremony, if the MOU is approved.

Council Member Connelly stated that his concern is how much time staff would devote to this program.

Public Information Officer Letchworth responded that the goal is once the nonprofit gets going, there will be little involvement with City staff.





Motion was made by Council Member Godley and seconded by Council Member Glover to move forward with a Memorandum of Understanding for Friendly Exchange and Cooperation with Yeonsu-gu. Motion carried unanimously.

#### DISCUSSION ON CAR ACCIDENT CLEAN-UP MAINTENANCE PROCEDURES

Council Member Godley stated that he requested this item to be placed on the agenda.

Council Member Godley asked whether the officer who responds to the scene or a designated crew is responsible for cleaning up the debris left behind after a car accident.

Chief of Police Mark Holtzman stated that he spoke to Parking Enforcement Supervisor Corey Barrett, who communicates with the City's tow companies. The Greenville Police Department (GPD) has a rotation list of tow companies that are approved to pick up cars involved in accidents. Supervisor Barrett was quick to point out that the procedure is in the City's Code of Ordinances under Section 11 7-9, Duties of a Police Rotation List of Tow Services. It states that Cleanup – In the event of a motor vehicle accident, tow service operators shall remove the wreck debris from the road or the road right-a-way and properly dispose of it. So, it is the responsibility of the tow truck driver responding at the GPD's request to clean up the wreck debris.

Chief Holtzman stated that he asked Supervisor Barrett about how often he communicates this to the towing companies' drivers and he reported that on March 10, 2017, a letter was mailed again to them as a reminder. This is something that Supervisor Barrett monitors regularly and he constantly readdresses it with the tow operators.

Council Member Godley asked whether the private sector tow truck companies such as AAA are responsible for the clean-ups as well.

Chief Holtzman responded that these are the ones that come out to a crash scene at the request of the GPD. If the GPD requests them to come out, they are required to do the cleanup and that is what the ordinance states. The GPD police officers are aware of the ordinance as well.

Council Member Godley stated that he feels that the GPD should convey the message to the tow companies more simply because people can get hurt and become involved with another accident afterwards.

Council Member Glover asked if a police officer is required to stay at the accident until the tow truck operator arrives and removes the wreck debris.

Chief Holtzman stated that police officers provide safety for a scene until tow truck operators arrive and clear the debris at a scene, and they can tell them whether the cleanup was done properly. Also, police officers are at a scene dealing with the injuries, clearing the



intersection, and keeping the traffic moving so that people are able to reach their destinations.

Council Member Connelly asked whether the current procedure is the most efficient and the best way of handling the crashes debris.

Chief Holtzman responded that the procedure is efficient. Sometimes, a crash accident causes glass to spread. Police officers along with their other responsibilities at a scene can only do so much in the middle of the night and during rainy weather. The only other fallback is to have the debris removed by a street sweeper.

Council Member Connelly asked is there something that could be set up with the Public Works Department to clear the crash locations at off peak hours or could that department get a list of the crash locations and clear them two or three times a week. Chief Holtzman stated that the Public Works Department employees would be doing a street sweeper route already so there should not be a problem with the GPD communicating the trash locations to them. He will have discussions with the GPD traffic supervisor, Sgt. Mike Ross, and have him to touch base with the Public Works Department to work out a solution. The City's pace is 10 crash accidents per day.

# DISCUSSION OF WAIVING PARKING FINES IN THE UNIVERSITY NEIGHBORHOOD DURING GRADUATION CEREMONIES

Council Member Godley stated that he receives a lot of complaints this time of the year from residents in the University neighborhoods, specifically, because students' parents come to the City for the East Carolina University graduation. They park their cars on the street in front of their children's place of residence and receive a \$20 parking fine. These same people take their children to Bonefish to celebrate and spend \$150. He is requesting the City to waive parking fines in the University neighborhoods during the day of and after graduation ceremonies. August 1<sup>st</sup> might be another time to do the same because that is when students are moving into their new residences.

Chief Holtzman stated that he spoke to Parking Enforcement Supervisor Corey Barrett about this agenda item. Last year was the first time tickets were issued to people parking their vehicles on the streets, in the University neighborhoods, without a permit. In 2013, Supervisor Barrett worked with the City Attorney to create Section 10-2 150 of the City's Code of Ordinances regarding temporary suspension of parking and restriction for special events. This ordinance permits the City to waive parking fines during the days recommended by Council Member Godley.

Chief Holtzman stated that the ordinance states that the Chief of Police or his designee is authorized to temporarily suspend parking. He will notify the City Council about the waiving of parking fines in the University neighborhoods for the upcoming ECU graduation. Supervisor Barrett is familiar with other specific events that should be brought to the City Council's attention.



Chief Holtzman stated that Supervisory Barrett works with the property owners in the area when students are moving out of their residences. The property owners are available during that time to collect the trash and bulk items. Supervisory Barrett gets credit for his knowledge of this ordinance.

### DISCUSSION OF RESOLUTION FOR NAMING THE 10<sup>TH</sup> STREET CONNECTOR IN HONOR OF DR. LEO W. JENKINS AND NAMING THE NEW 10<sup>TH</sup> STREET CONNECTOR BRIDGE IN HONOR OF DR. ANDREW A. BEST – (Resolution No. 030-17)

Council Member Godley stated that Greenville's medical and academic industries would not be where they are today without the late Dr. Leo W. Jenkins and the late Dr. Andrew A. Best. Both of them were huge advocates for education. Dr. Jenkins was a former Chancellor of East Carolina University (ECU). Dr. Best served on the ECU Board of Trustees and he was the first African-American member of the Board of Governors. Both helped to integrate ECU without a court order. There is a corridor going directly to connect these two industries and their districts. He feels that the City should honor the legacy of these two individuals by naming the new 10<sup>th</sup> Street Connector and Connector Bridge in their honor.

Motion was made by Council Member Godley and seconded by Council Member Glover to adopt the resolution naming the 10th Street Connector in honor of Dr. Leo W. Jenkins and naming the new 10th Street Connector Bridge in honor of Dr. Andrew A. Best.

Mayor Thomas emphasized that the City should personalize the community as much as possible because it really brings a sense of history and legacy. When people come to Greenville, there will be stories told in neighborhoods, at a bridge or a crossing explaining what they do connect not only in real life, but also metaphorically.

Council Member Glover stated that a lot of people are unaware that Greenville might not have a medical school if Dr. Best had not been working with Dr. Jenkins. During their discussions about the school, the main people involved asked where are the African-American doctors. Dr. Best introduced them to the old Eastern Medical Association, a group of African-American doctors, and they signed on to the medical school. Additionally, the late Dr. Best and Dr. Iron and her mother integrated the nursery at the hospital.

Council Member Connelly read the following comments from Mayor Pro-Tem Smith:

Although I do know that the NCDOT (North Carolina Department of Transportation) will make a decision after the completion of this project, I think that it is beneficial for the City to share its wishes in order to have the best collaboration in the naming of the final project. I have spoken to members of the community and shared some of the naming suggestions and the feedback was both positive and supportive. The late Dr. Leo Jenkins was a strong contributor to the Greenville community and his work will continue to be recognized for years to come. Naming the new road that shows a path from the



Page 35 of 36

hospital to the University is most fitting in his honor. Dr. Jenkins did not work alone. There was someone who was a strong bridge builder, who was pivotal in his efforts in connecting West Greenville and the rural areas to health care resources - Dr. Andrew Best! Dr. Best practiced in the West Greenville area and did what he could to educate and connect others to the better quality of life. Naming the bridge after him reflects his strong connection, which often serves as a bridge to the community.

> Kandie D. Smith Mayor Pro-Tem

There being no further discussion, the motion passed unanimously to adopt the resolution naming the 10th Street Connector in honor of Dr. Leo W. Jenkins and naming the new 10th Street Connector Bridge in honor of Dr. Andrew A. Best.

DISCUSSION OF THE GREENVILLE BICYCLE AND PEDESTRIAN COMMISSION'S RESOLUTION ON A POLICY TO SUPPORT BIKE LANES AND SIDEWALKS FOR CURRENT AND FUTURE ROAD PROJECTS

City Manager Lipscomb stated that Council Member Mercer requested that this item be placed on tonight's agenda.

Chairperson Katy Webb stated that the Greenville Bicycle and Pedestrian Commission (GBPC) is requesting that bicycle lanes and sidewalks are considered when future projects occur in the City. The GBPC wanted to make sure that other modes of transport were considered in both the discussion tonight and future City of Greenville projects.

Council Member Mercer stated that the GBPC is one of the City's very active commissions and it is great working with the members, who are supportive of the City of Greenville. The members are requesting the City Council to reaffirm its commitment to complete the streets, which is a trend for growing an exciting city and consistent with State standard.

Motion was made by Council Mercer and seconded by Council Member Smiley to support the Greenville Bicycle and Pedestrian Commission's resolution on a policy to support bike lanes and sidewalks for current and future road projects.

City Attorney Holec explained that the City Council received copies of a resolution from the GBPC and there is no resolution proposed for the City Council's action. City Attorney Holec asked whether the City Council is directing staff to prepare a resolution to reaffirm the complete streets. By motion, the City Council could support the recommendation of the resolution from the GBPC.

Council Member Connelly stated that his reservation with the GBPC's request is the language in the last sentence of the resolution. It states that the City is going to apply this



resolution to any and all future projects within the Greenville city limits and Greenville's extraterritorial jurisdiction and to provide the people of Greenville, North Carolina with fewer accidents, more options for transportation, and safer travel for all. He has some hesitation with going forward with or showing support for a resolution forcing the City Council to move forward with every project. Is the resolution referring to resurfacing, development, future expansion like the Evans Street Allen Road, Portertown Road as those projects? It is vague and needs to spell out when that would be applicable. There may be some situations that the City cannot do it or maybe massive amounts of condemnation proceedings that might need to be taken place.

Council Member Mercer stated his sense of this is that the City Council is affirming what is in the <u>Horizons 2026 Community Plan</u>, which has been approved by the Horizons Committee, Planning and Zoning Commission and this City Council. If the City Council needs to wordsmith the resolution, he is open to that.

Council Member Glover stated that the City Attorney should come back with a resolution with the appropriate language because there will be some areas where the bike lanes cannot be placed. If the areas are big enough then bike lanes should be there, but a lot of the City streets that will be resurfaced are not wide enough to have a bicycle lane.

Council Member Godley asked if the City Council supports this resolution is the City of Greenville bounded by anything.

City Attorney Holec responded no. Basically, the City Council is supporting a complete streets concept and as every project comes in, the City Council is stating they would attempt to and this is the City's policy.

Council Member stated that he agrees that sometimes it may not be durable.

Chairperson Webb stated that the GBPC thought it would be presented before hearing from the NCDOT. The members thought of it as a strong affirmation that they supported continuing on with that project as planned or in an amended way that kept those modes of transport on the road.

Council Member Mercer accepted the friendly amendment by Council Member Glover to direct the City Attorney to draft appropriate language for the resolution.

Chairperson Webb invited the Mayor and City Council to participate in a city bike ride on May 13, 2017 starting at the Town Common at 2:00 p.m.

There being no further discussion, the motion passed unanimously to support the Greenville Bicycle and Pedestrian Commission's resolution for the City Council's consideration.



#### **CITY MANAGER'S REPORT**

City Attorney Holec reported the terms of settlements in two lawsuits. In the City of Greenville vs. Heirs of Ben W. Sherrod, Jr., eminent domain action for the Greenville Transportation Activity Center project, the amount of just compensation to pay to the owner is \$95,750. In the City of Greenville vs. W. G. B. Properties, Inc., eminent domain action for the greenway, the amount of just compensation to pay to the owner is \$150,000. No action is required of the City Council.

#### COMMENTS BY MAYOR AND CITY COUNCIL

The Mayor and City Council made comments about past and future events.

#### **CLOSED SESSION**

Council Member Godley moved to enter closed session in accordance with G.S. §143-318.11(a)(6) to consider qualifications, competence, performance, and conditions of appointment of a public officer or employee. Council Member Glover seconded the motion, which passed by unanimous vote.

Mayor Thomas declared the City Council in Closed Session at 9:54 p.m. and called a brief recess to allow Council Members to relocate to Conference Room 337.

Upon conclusion of the closed session discussion, motion was made by Council Member Smiley and seconded by Council Member Godley to return to open session. Motion was approved unanimously, and Mayor Thomas returned the City Council to open session at 10:12 p.m.

#### Adjournment

There being no further business before the City Council, motion was made by Council Member Smiley and seconded by Council Member Godley to adjourn the meeting. Motion carried unanimously, and Mayor Thomas declared the meeting adjourned at 10:13 p.m.



Page 38 of 36

**Respectfully Submitted** 

all iner

Polly Jones Deputy City Clerk



# City of Greenville, North Carolina

Meeting Date: 6/5/2017 Time: 6:00 PM

Title of Item:	Resolution Amending the Assignment of Classes to Salary Grades and Ranges
Explanation:	<b>Abstract:</b> A resolution amending the City of Greenville's Assignment of Classes to Salary Grades and Ranges is being presented for approval. The Financial Services Department is proposing to reclassify two positions in order to maximize managerial effectiveness and efficiency. The Police Department and the Office of Economic Development are requesting to retitle various positions.
	<b>Explanation:</b> The Financial Services Department has recently experienced turnover in the position of Senior Financial Services Manager. Financial Services is proposing to reclassify two positions as they move forward to fill this vacancy. The Police Department and the Office of Economic Development are also requesting to retitle various positions. The following is a detail of the proposed changes for each area:
	Financial Services Department: The Financial Services Department is proposing to reclassify two of its existing positions to create a new job classification within the department. This reclassification would eliminate the current allotment of one (1) vacant Senior Financial Services Manager position (pay grade 121) and one (1) Business Analyst position (pay grade 115). The two positions eliminated would be replaced with two Financial Services Manager positions (pay grade 120). Essentially, the responsibilities of the previous Senior Financial Services Manager and Business Analyst will be split between the new positions. This is a budget neutral reclassification that will not result in additional personnel expenses or an increase to the budget. The reclassifications will improve operational effectiveness by directing expertise to assigned areas of responsibility. Segal Waters has reviewed the job documentation for the proposed position and recommends that the position be placed in Pay Grade 120.
	The positions will perform managerial and administrative work in accounting

The positions will perform managerial and administrative work in accounting, financial reporting, budgeting, collections, and purchasing. In addition, the positions will be assigned responsibility for functional areas within the Financial

	Services Department, based on their skill sets and experience. Additionally, both positions will supervise a number of professional, paraprofessional, and clerical personnel involved in diverse finance-related activities.
	Police Department: The Police Department is proposing to retitle the current Community Services Supervisor position to Telecommunications Supervisor. This proposed title change is consistent with industry titling and will help attract qualified applicants when recruiting for the position. There is no budget impact of the proposed change in title. The position will remain assigned to Pay Grade 115.
	Economic Development: The Office of Economic Development is proposing to retitle two positions so as to provide a greater degree of clarity to prospective applicants as part of the recruitment process for two vacant Economic Development positions. There is currently one vacant Planner II position within the office with a second Planner II position expected to become vacant in the next several weeks. The retitling of positions is intended to assist in expediting the hiring process.
	The Office is proposing to retitle the Planner II position to Economic Developer and the GIS Technician II position to Senior Economic Developer. There is not a change in pay grade associated with these changes as the newly retitled Economic Developer will remain in Pay Grade 114 and the newly retitled Senior Economic Developer will remain in Pay Grade 115. In addition, there is no budget impact of the proposed changes in title.
Fiscal Note:	The former Senior Financial Services Manager was a long-tenured employee. Due to the budgeted salary of the former position being significantly higher than the starting salary of the newly reclassified positions, the proposed changes outlined in this agenda item are budget neutral. There is no negative impact to the budget as a result of the requested reclassifications.
<b>Recommendation:</b>	Approve the resolution amending the Assignment of Classes to Salary Grades and Ranges.

Viewing Attachments Requires Adobe Acrobat. Click here to download.

#### Attachments / click to download

B Resolution\_amending\_pay\_plan\_6\_05\_17\_1052844

### RESOLUTION NO.

#### A RESOLUTION AMENDING THE CITY OF GREENVILLE ASSIGNMENT OF CLASSES TO SALARY GRADES AND RANGES (PAY PLAN)

THE CITY COUNCIL OF THE CITY OF GREENVILLE, NORTH CAROLINA, RESOLVES:

<u>Section 1</u>. The City of Greenville Assignment of Classes to Salary Grades and Ranges is hereby amended by adding the following classifications:

Classification Title	Pay Grade
Telecommunications Supervisor	115
Financial Services Manager	120
Senior Economic Developer	115
Economic Developer	114

<u>Section 2</u>. The City of Greenville Assignment of Classes to Salary Grades and Ranges is hereby amended by deleting the following classifications:

Classification Title	Pay Grade
Community Services Supervisor Business Analyst	115 115
Senior Financial Services Manager	121
GIS Technician II Planner II- Economic Development	115 114
l l	

<u>Section 3.</u> All inconsistent provisions of former resolutions, ordinances, or policies are hereby repealed.

<u>Section 4</u>. This resolution shall be effective June 5, 2017.

Adopted this the 5<sup>th</sup> day of June, 2017.

Allen M. Thomas, Mayor

ATTEST:

Carol L. Barwick, City Clerk



# City of Greenville, North Carolina

Meeting Date: 6/5/2017 Time: 6:00 PM

Title of Item:	Status update on FEMA Reimbursement from Hurricane Matthew
	1
Explanation:	<b>Abstract:</b> Staff is providing a status update on FEMA reimbursements from Hurricane Matthew.
	<b>Explanation:</b> The purpose of this item is to provide an update to the projection of funds the City of Greenville expects to receive as reimbursement from FEMA and the State of North Carolina for work performed and costs incurred related to Hurricane Matthew. It should be noted that all figures are estimates based on meetings with FEMA staff. While confidence in these figures is high, it remains probable that the final reimbursements will vary from these estimates.
	FEMA Public Assistance Program - Emergency Work (Category A – B)
	Category A – Debris Removal
	• Projected Reimbursement: <b>\$250,000</b>
	$\circ$ Project Status: This project has been finalized and submitted to FEMA project writers. This is the final stage of the FEMA approval process.
	Category B – Emergency Protective Measures
	<ul> <li>Projected Reimbursement: \$440,000</li> </ul>
	• Project Status: This project is being finalized and is projected to be submitted to FEMA project writers by June 2, 2017. Per FEMA's Public Assistance Crew Lead, once a project is submitted to FEMA project writers the typical time to reimbursement is six to eight weeks.
	FEMA Public Assistance Program Permanent Work (Category C – G)
	There are Permanent Work projects for the City of Greenville that are in various

stages of completion. (See attached spreadsheet for detail).

• Projected Reimbursement: \$720,000

• Project Status: These projects are being coordinated between the individual City departments and the FEMA Public Assistance Crew Lead. Reimbursement timelines will vary based on the project.

#### FEMA Hazard Mitigation Grant Program

The City has submitted a reimbursement request for buyout costs associated with eight properties. The costs are categorized as follows:

	Total	\$771,416.89
Administrative	Cost	36,203.19
Demolition Cos	st	89,200.00
Purchase Cost		\$646,013.70

This request is in the early stages of the submission process. More information will be available in subsequent updates.

Fiscal Note:	FEMA Category Reimbursement Estimates:
	Debris Removal - \$250,000 Emergency Protective Measures - \$440,000 FEMA Public Assistance Program Permanent Work - \$720,000 FEMA Hazard Mitigation Grant Program - \$771,417
<b>Recommendation:</b>	Receive the status update on FEMA reimbursements from Hurricane Matthew

Viewing Attachments Requires Adobe Acrobat. Click here to download.

#### Attachments / click to download

COG Permanent\_Work\_1052875

Work
Permanent
f Greenville -
City of

Facility / Location	Address	Project	Estimate	Work	Status
West Meadowbrook Park	900 Legion Street	Parking lot fence repairs	\$ 3,000.00	Contract	Out to bid
West Meadowbrook Park	900 Legion Street	Ballfied lights and controls	\$ 250,000.00	Contract	Estimate received
West Meadowbrook Park	900 Legion Street	Restroom buliding	\$ 10,000.00	Contract	Complete
Elm St Park	1055 S Elm St	playground fence repairs	\$ 3,000.00	Contract	Complete
Elm Street Park	1055 South Elm Street	fence repairs at ESP, Lawn Games area	\$ 7,500.00	Contract	Complete
		ADA Gate replacement, electronics submerged. Front Gate automatic			
		motorized opener and control unit, unit submerged. Spit rail removal and			0 mm of 0
		replacement - 453 ft / Broken fence Holly St property / Broken fence		CUIILIACL	COMPRETE
River Park North	1000 Mumford Rd	gate, maintenance entrance to play area.			
		Sand surfacing around concrete animals eroded and inundated / EWF			
River Park North	1000 Mumford Rd	eroded and inundated	\$ 15,000.00		Complete
		Front Gate Lighting inundated (2). Pedal Boat shed 100% inundated, needs			
		inspected, and electrical re-wired. Electrical box near pedal boats			
		inundated. Electricity at large shelter needs inspected and replaced if			
River Park North	1000 Mumford Rd	inundated. (meter base was inundated)	\$ 2,800.00	Force Account	Complete
River Park North	1000 Mumford Rd	Pedal Boat dock and gangway need reset	\$ 150.00	Contract	Complete
		Reset kayak racks at RPN-West. Reset and clean raised garden beds. Drain			
		and Clean Monofilament Collectors. Jon Boat - Replace sand, Clean,			
River Park North	1000 Mumford Rd	Replace Bimini Top, Reset in Place.	\$ 1,800.00	Force Account (Vol)	Reviewing volunteer documentation
River Park North	1000 Mumford Rd	Blue Mulch eroded in play area	\$ 450.00	Force Account	Completed
					Being rebid because Army Corps didn't
South Tar Greenway	<> 5th St and Tar River	Path washed out.	\$ 60,000.00	Contract	accept original plan.
		Roof damage around old chimneys ask about mitigation and water			
		proofing, will contract design and repair. Waiting on proposal from East			
		Group for design. We have a quote for some demo and abatement which			Initial work is done. Cleanup and mold
		we will be completing ahead of East Group design. Intend to ask for			tests are done. Proposal is in the
Sheppard Memorial Library	530 Evans St	mitigation \$.	\$ 250,000.00 Contract	Contract	process of being completed to fix.
		Electric controls - Step A completed for \$1700 which didn't fix problem but			
		confirmed damage was due to inidation. Waiting on bid for full repair and			Initial work completed. Mitigation
Public Works Yard Back Gate	1500 Beatty St	a bid to elevate equipment as mitigation.	\$ 10,000.0C	10,000.00 Contract	needed to raise gate (estimated \$5000)
Various culverts citywide	Various	45 pipe ends damaged, 23 structures damaged	\$ 74,500.00	74,500.00 Contract	Estimated. No work done yet.
Elm Street/ Greens Mill Run Crossing	No address	Culvert failure, water overtopped road, lost part of road	\$ 16,394.06	16,394.06 Force Acct	Completed
Hooker and Millbrook/ Greens Mill Run Crossing	No address	Culevrt failure, water overtopped road, lost sidewalk	\$ 5,117.50	5,117.50 Force Acct	Completed
Oxford Road Bridge	Intersection of Oxford Rd and	Bridge approach failure, water overtopped road	\$ 2,439.48	2,439.48 Force Acct	Completed



# City of Greenville, North Carolina

Meeting Date: 6/5/2017 Time: 6:00 PM

**<u>Title of Item:</u>** Various tax refunds greater than \$100

**Explanation:** Abstract: Pursuant to North Carolina General Statute 105-381, refunds are being reported to City Council. These are refunds created by a change or release of value for City of Greenville taxes by the Pitt County Tax Assessor. Pitt County Commissioners have previously approved these refunds; they are before City Council for their approval as well. These refunds will be reported as they occur when they exceed \$100.

**Explanation:** The Director of Financial Services reports the refund of the following taxes:

Payee	Adjustment Refunds	Amount
Dixon, Lisa M.	Registered Property Tax	723.77
Godley, Quynette	Registered Property Tax	160.36
Hugo, Nelson	Registered Property Tax	128.15
Meads, Wayne O., Sr.	Registered Property Tax	247.86
Pablo, Nereo A.	Registered Property Tax	314.99
Portillo, Miguel A.	Registered Property Tax	176.30
Ramirez, Pedro	Registered Property Tax	140.86
Walker, Lamont L.	Registered Property Tax	119.63
Williams, Gloria	Registered Property Tax	142.60

**Fiscal Note:** The total to be refunded is \$2,154.52

**Recommendation:** Approval of tax refunds by City Council

Viewing Attachments Requires Adobe Acrobat. Click here to download.

Attachments / click to download



# City of Greenville, North Carolina

Meeting Date: 6/5/2017 Time: 6:00 PM

<u>Title of Item:</u> Explanation:	Ordinance and Reimbursement Resolution Amending Greenville Utilities Commission's FY 2016-17 Budget and various capital projects budgets <b>Abstract:</b> Greenville Utilities Commission (GUC) seeks to amend its fiscal year
	2016-17 budget to reflect end of year projections which includes certain capital projects budget amendments.
	<b>Explanation:</b> GUC's fiscal year 2016-17 Electric, Water, Sewer and Gas Fund Budgets need to be amended to ensure that the estimated sources of revenue appropriately cover the estimated expenditures and contingencies for the remainder of the fiscal year and to also alleviate the potential of actual expenditures being over the budget. On May 18, 2017, the GUC Board of Commissioners approved the fiscal year 2016-17 budget amendment which included certain capital projects budget amendments and a reimbursement resolution. The GUC Board of Commissioners recommends similar action by City Council.
Fiscal Note:	No cost to the City.
<b>Recommendation:</b>	Adopt the attached ordinance and resolution amending GUC's fiscal year 2016- 17 budget amendment which includes certain capital projects budget amendments and a reimbursement resolution.

Viewing Attachments Requires Adobe Acrobat. Click here to download.

#### Attachments / click to download

- Reimbursement Resolution GUC Budget Amendment
- **Ordinance GUC Budget Amendment**

#### RESOLUTION NO. 17-\_\_\_ RESOLUTION DECLARING THE INTENTION OF THE CITY COUNCIL OF THE CITY OF GREENVILLE TO REIMBURSE THE GREENVILLE UTILITIES COMMISSION, OF THE CITY OF GREENVILLE, NORTH CAROLINA, A BODY POLITIC DULY CHARTERED BY THE STATE OF NORTH CAROLINA, FROM THE PROCEEDS OF ONE OR MORE TAX EXEMPT FINANCING FOR CERTAIN EXPENDITURES MADE AND TO BE MADE IN CONNECTION WITH THE ACQUISITION AND CONSTRUCTION OF CERTAIN CAPITAL IMPROVEMENTS

WHEREAS, the Greenville Utilities Commission of the City of Greenville, North Carolina, a body politic duly chartered by the State of North Carolina, (the Commission) has determined to pay certain expenditures (the "Expenditures") incurred no more than 60 days prior to the date hereof and thereafter relating to the acquisition and construction of certain improvements (collectively, the "Project") more fully described in Exhibit A attached hereto, consisting of improvements to its electric, gas, sanitary sewer and water systems (collectively, the "System"); and

WHEREAS, the City Council of the City of Greenville, North Carolina (the "City Council") has determined that those moneys previously advanced by the Commission no more than 60 days prior to the date hereof to pay such Expenditures are available only on a temporary period and that it is necessary to reimburse the Commission for the Expenditures from the proceeds of one or more issues of tax-exempt obligations (the "Debt");

NOW, THEREFORE, BE IT RESOLVED BY THE CITY COUNCIL as follows:

Section 1. The City Council hereby declares concurrence with the Commission's intent to reimburse the Commission from the proceeds of the Debt for the Expenditures made with respect to the Project no more than 60 days prior to the date hereof and thereafter. The City Council reasonably expects on the date hereof that it will reimburse the Commission for the Expenditures from the proceeds of a like amount of the Debt.

<u>Section 2</u>. Each Expenditure was or will be either (a) of a type chargeable to capital account under general federal income tax principles (determined as of the date of the Expenditures), (b) the cost of issuance with respect to the Debt, (c) a non-recurring item that is not customarily payable from current revenues of the System, or (d) a grant to a party that is not related to or an agent of the Commission or City of Greenville, North Carolina (the "City") so long as such grant does not impose any obligation or condition (directly or indirectly) to repay any amount to or for the benefit of the Commission or City.

Section 3. The principal amount of the Tax Exempt Financing estimated to be issued to reimburse the Commission for Expenditures for the Improvements is estimated to be not more than \$49,636,858.

<u>Section 4</u>. The Commission and the City will make a reimbursement allocation, which is a written allocation by the Commission and the City that evidences the Commission's

use of proceeds of the Debt to reimburse an Expenditure no later than 18 months after the later of the date on which such Expenditure is paid or the Project is placed in service or abandoned, but in no event more than three years after the date on which the Expenditure is paid. The City Council recognizes that exceptions are available for certain "preliminary expenditures," costs of issuance, certain <u>de minimis</u> amounts, (expenditures by "small issuers" based on the year of issuance and not the year of expenditure), and expenditures for construction projects of at least 5 years.

<u>Section 5</u>. The resolution shall take effect immediately upon its passage.

Adopted this the \_\_\_\_\_ day of \_\_\_\_\_\_, 2017.

Allen M. Thomas, Mayor

ATTEST:

Carol L. Barwick, City Clerk

#### EXHIBIT A

#### THE IMPROVEMENTS

The Improvements referenced in the resolution include, but are not limited to, all operating and capital expenditures associated with the purchase, design and construction of:

FCP10072 New Operations Center Phase 2	40,941,858
WCP-117 Water Treatment Plant Upgrade Phase 1	6,900,000
SCP-121 Sewer Harris Mill Intercepter	995,000
SCP10219 Candlewick Area Sanitary Sewer System Project	800,000
	\$49,636,858

#### ORDINANCE NO. 17-CITY OF GREENVILLE, NORTH CAROLINA TO AMEND THE GREENVILLE UTILITIES COMMISSION 2016-17 BUDGET, AND TO AMEND VARIOUS CAPITAL PROJECTS BUDGETS

#### THE CITY COUNCIL OF THE CITY OF GREENVILLE, NORTH CAROLINA, DOES ORDAIN:

Section I. Estimated Net Revenues and Fund Balances. It is estimated that the following non-tax revenues and fund balances will be available during the fiscal year beginning July 1, 2016 and ending June 30, 2017 to meet the subsequent expenditures according to the following schedules:

A.         Electric Fund           Rates & Charges         \$173,925,971         (5988,238)         \$172,937,733           Fees & Charges         \$1,475,124         419,476         1,880,4000           Mitcellaneous         \$111,399         (282,28)         1,883,441           Interest on Investments         0         667,630         0           Transfer from Capital Projects         0         806,619         0         0           Transfer from Capital Projects         0         806,819         0         0         368,807           Rates & Charges         \$18,815,153,21         \$170,384         \$18,885,705         559         338,206           Mitcellaneous         124,0370         128,030         368,400         124,037         128,030         368,400           Interest on Investments         45,000         2,384         47,384         73,84         47,384           FEMA/Insurance Reinbursement         45,000         2,384         47,384         17,363         10           Transfer from Capital Projects         79,633         79,633         0         73,633         10           Transfer from Capital Projects         12,630         368,400         14,518         22,16         313,734		<u>Revenues</u>	<u>Budget</u>	<u>Change</u>	Revised
Fees & Charges         1.475,124         1.49,476         1.984,600           Miscellaneous         2.111,369         (288,228)         1.823,141           Interest on Investments         0.667,636         667,636         667,636           Bond Proceeds         0.666,619         0.0         0           Transfer from Capital Projects         0         806,619         0.0           Total Electric Fund Revenue         \$178,484,083         (\$146,875)         \$178,337,208           8.         Water Fund         \$18,715,321         \$170,384         \$18,885,705           Fees & Charges         \$18,715,321         \$17,363         17,363           Miscellaneous         240,370         12,8030         368,400           Interest on Investments         45,000         2,384         47,384           FEMA/Insurance Reinbursement         31,667         5.99         358,206           Bond Proceeds         79,633         0.3         17,363         17,363           Total Water Fund         \$19,431,931         \$324,760         \$19,756,691           C         Sewer Fund         \$20,000         (471)         31,525           Fees & Charges         \$21,728,078         \$22,34,760         \$19,756,691	A.	Electric Fund			
Fees & Charges         1.475,124         1.49,476         1.984,600           Miscellaneous         2.111,369         (288,228)         1.823,141           Interest on Investments         0.667,636         667,636         667,636           Bond Proceeds         0.666,619         0.0         0           Transfer from Capital Projects         0         806,619         0.0           Total Electric Fund Revenue         \$178,484,083         (\$146,875)         \$178,337,208           8.         Water Fund         \$18,715,321         \$170,384         \$18,885,705           Fees & Charges         \$18,715,321         \$17,363         17,363           Miscellaneous         240,370         12,8030         368,400           Interest on Investments         45,000         2,384         47,384           FEMA/Insurance Reinbursement         31,667         5.99         358,206           Bond Proceeds         79,633         0.3         17,363         17,363           Total Water Fund         \$19,431,931         \$324,760         \$19,756,691           C         Sewer Fund         \$20,000         (471)         31,525           Fees & Charges         \$21,728,078         \$22,34,760         \$19,756,691		Rates & Charges	\$173.925.971	(\$988.238)	\$172.937.733
Mixelianeous         2,113,60         (28,228)         1,823,141           Interest on Investments         165,000         42,479         207,479           FFMA/Insurance Reimbursement         0         667,636         666,619         0           Total Electric Fund Revenue         \$178,484,083         (\$146,875)         \$178,337,208           B.         Water Fund         \$178,484,083         (\$146,875)         \$178,337,208           B.         Water Fund         \$178,484,083         (\$146,875)         \$178,337,208           B.         Water Fund         \$18,715,321         \$170,384         \$18,885,705           Fees & Charges         \$18,715,321         \$170,384         \$18,885,705           Fees & Charges         \$240,370         12,8,030         368,400           Interest on Investments         45,000         2,384         47,384           FEMA/Insurance Reimbursement         \$17,363         17,363         17,363           Total Water Fund Revenue         \$19,431,931         \$324,760         \$19,756,691           C         Sewer Fund         \$16,151         15,613         15,613           Rates & Charges         \$21,728,078         \$223,447         \$21,981,525           Fees & Charges         \$23,198,517		-			
Interest on Investments         165,000         42,479         207,479           FEMA/Insurance Reimbursement         0         667,636         667,636           Bond Proceeds         0         806,619         (806,619)         0           Total Electric Fund Revenue         \$178,484,083         (\$146,875)         \$178,337,208           B.         Water Fund         \$18,715,321         \$170,384         \$18,885,705           Fees & Charges         \$18,715,321         \$170,384         \$18,885,705           Fees & Charges         \$18,715,321         \$170,384         \$18,885,705           Fees & Charges         \$14,7363         17,363         17,363           Interest on Investments         45,000         2,384         47,384           FEMA/Insurance Reimbursement         17,363         17,363         17,363           Bond Proceeds         79,633         (79,633)         0           Tansfer from Capital Projects         79,633         79,633         79,633           Total Water Fund Revenue         \$21,728,078         \$18,758         \$22,216         \$37,374           Miscelianeous         129,411         \$7,693         186,734         \$19,756,691           C.         Sewer Fund         32,000         (6		-		(288,228)	
FEMA/Insurance Reimbursement         0         667,636         667,637         67,637         67,630         66,619           Bond Proceeds         79,633         17,363         166,613		Interest on Investments	165,000	42,479	207,479
Transfer from Capital Projects         0         806,619         806,619           Total Electric Fund Revenue         \$178,484,083         (\$146,875)         \$178,337,208           8.         Water Fund           Rates & Charges         \$18,715,321         \$170,384         \$18,885,705           Fees & Charges         \$31,607         6,599         \$38,206           Miscellaneous         240,370         128,030         368,400           Interest on Investments         79,633         17,363         17,363           Bond Proceeds         79,633         79,633         79,633           Total Water Fund Revenue         \$19,431,931         \$324,760         \$19,756,691           C.         Sewer Fund         12,001         36,734           Miscellaneous         12,9041         57,693         18,774           Interest on Investments         12,000         16,613         16,613           Miscellaneous         129,041         57,693         18,774           Interest on Investments         120,001         15,738         0           Transfer from Capital Projects         800,000         (67,880)         0           Transfer from Capital Projects         800,000         (632,120)         167,880		FEMA/Insurance Reimbursement	0	667,636	667,636
Total Electric Fund Revenue         \$178,484,083         \$\$178,337,208           B.         Water Fund          State & Charges         \$18,715,321         \$170,384         \$18,885,705           Fees & Charges         \$18,715,321         \$170,384         \$18,885,705         \$352,067         \$6,599         \$352,067           Miscelianeous         240,370         128,030         368,400         \$128,030         368,400           Interest on Investments         45,000         2,384         47,384         \$17,363         \$18,734         \$11,81         \$22,216         \$35,734         \$19,756,91         \$22,14,85,81		Bond Proceeds	806,619	(806,619)	0
8.         Watter Fund           Rates & Charges         \$18,715,321         \$170,384         \$18,885,705           Fees & Charges         331,607         6,599         335,206           Miscellaneous         240,370         128,030         368,400           Interest on Investments         45,000         2,384         47,384           FEMA/Insurance Reinbursement         17,363         17,363         10,00           Transfer from Capital Projects         79,633         0         79,633         79,633           Total Water Fund Revenue         \$19,431,931         \$324,760         \$19,756,691         \$16,734           C.         Sewer Fund         129,041         57,693         186,734           Interest on Investments         129,041         57,693         186,734           Interest on Investments         32,000         (471)         31,525           Fees & Charges         16,734         16,613         16,613           Bond Proceeds         16,734         16,613         16,613           Interest on Investments         32,000         (471)         31,525           Fees & Charges         142,153         13,203         153,565           D         Gas Fund         142,153 <t< td=""><td></td><td>Transfer from Capital Projects</td><td>0</td><td>806,619</td><td>806,619</td></t<>		Transfer from Capital Projects	0	806,619	806,619
Rates & Charges         \$18,715,321         \$170,384         \$18,885,705           Fees & Charges         351,607         6,599         358,206           Miscellaneous         240,370         128,030         368,400           Interest on Investments         45,000         2,384         47,384           FEMA/Insurance Reimbursement         17,363         17,363         17,363           Bond Proceeds         79,633         0         79,633         0           Transfer from Capital Projects         79,633         17,363         17,363           Total Water Fund Revenue         \$19,431,931         \$324,760         \$19,756,691           C.         Sewer Fund         22,000         (471)         31,525           Fees & Charges         \$21,728,078         \$253,447         \$21,981,525           Fees & Charges         \$21,728,078         \$253,447         \$21,981,525           Fees & Charges         \$21,92,041         57,693         186,734           Interest on Investments         32,000         (471)         31,553           Bond Proceeds         167,880         167,880         0           Transfer from Capital Projects         800,000         (632,120)         167,880           Ites & Charges		Total Electric Fund Revenue	\$178,484,083	(\$146,875)	\$178,337,208
Fees & Charges         331,607         6,599         358,206           Miscellaneous         240,370         128,030         368,400           Interest on Investments         45,000         2,384         47,384           FEMA/Insurance Reimbursement         17,363         17,363         17,363           Bond Proceeds         79,633         (79,633)         0           Total Water Fund Revenue         \$19,431,931         \$324,760         \$19,756,691           C.         Sewer Fund         220,21728,078         \$22,344         \$21,981,525           Rests & Charges         \$241,7518         \$22,316         333,734           Miscellaneous         129,041         57,693         186,734           Miscellaneous         16,613         16,613         16,613           Bond Proceeds         167,880         0         0           Transfer from Capital Projects         800,000         (632,120)         167,880           D.         Gas Fund         142,153         13,203         155,350           Miscellaneous         142,153         13,203         155,350           Miscellaneous         145,350         183,474         328,824           Interest on Investments         80,0000         (20,	В.	Water Fund			
Miscellaneous         240,370         128,030         368,400           Interest on Investments         45,000         2,384         47,384           FEMA/Insurance Reinbursement         17,363         17,363         17,363           Bond Proceeds         79,633         (79,633)         0           Transfer from Capital Projects         79,633         79,633         79,633           Total Water Fund Revenue         \$19,431,931         \$324,760         \$19,756,691           C.         Sewer Fund         129,041         \$7,693         166,734           Miscellaneous         129,041         \$7,693         186,734           Miscellaneous         129,041         \$7,693         186,6734           Interest on Investments         32,000         (471)         31,525           Fees & Charges         129,041         \$7,693         186,6734           Interest on Investments         32,000         (471)         31,525           For S& Charges         16,613         16,613         16,613           Bond Proceeds         167,880         0         0           Transfer from Capital Projects         800,000         (632,120)         167,880           Interest on Investments         80,0000         (20		Rates & Charges	\$18,715,321	\$170,384	\$18,885,705
Interest on Investments         45,000         2,384         47,384           FEMA/Insurance Reimbursement         17,363         17,363         17,363           Bond Proceeds         79,633         (9,6,33)         0           Transfer from Capital Projects         79,633         79,633         79,633           Total Water Fund Revenue         \$19,431,931         \$324,760         \$19,756,691           C.         Sewer Fund          \$223,447         \$21,981,525           Ress & Charges         \$221,728,078         \$223,447         \$21,981,525           Fees & Charges         341,518         222,216         363,734           Interest on Investments         129,041         57,693         186,734           Interest on Investments         16,613         16,613         16,613           Bond Proceeds         167,880         (167,880)         0         0           Transfer from Capital Projects         166,780         167,880         0         167,880           Total Sewer Fund Revenue         \$23,198,517         (\$450,502)         \$22,748,015         5           D.         Gas Fund         19,726         19,726         19,726         19,726           Prese & Charges         \$36,555 <t< td=""><td></td><td>-</td><td>,</td><td></td><td></td></t<>		-	,		
FEMA/Insurance Reimbursement Bond Proceeds         17,363         17,363         17,363           Bond Proceeds         79,633         (79,633)         0           Transfer from Capital Projects         79,633         79,633         79,633           Total Water Fund Revenue         \$19,431,931         \$324,760         \$19,756,691           C.         Sewer Fund         \$21,728,078         \$223,447         \$21,981,525           Fees & Charges         \$341,518         22,216         363,734           Miscellaneous         129,041         57,693         186,734           Interrest on Investments         32,000         (471)         13,529           FEMA/Insurance Reimbursement         16,613         16,613         16,613           Bond Proceeds         167,880         (167,880)         0           Transfer from Capital Projects         800,000         (632,120)         167,880           Total Sewer Fund Revenue         \$23,198,517         (\$450,502)         \$22,748,015           D.         Gas Fund         142,153         13,203         155,356           Miscellaneous         145,350         183,474         328,824           Interest on Investments         800,000         (20,100)         59,900					
Bond Proceeds         79,633         (79,633)         0           Transfer from Capital Projects         79,633         734         71,13,15,251         76,613,16,613 <t< td=""><td></td><td></td><td>45,000</td><td></td><td></td></t<>			45,000		
Transfer from Capital Projects         79,633         79,633         79,633           Total Water Fund Revenue         \$19,431,931         \$324,760         \$19,756,691           C.         Sewer Fund           \$253,447         \$21,981,525           Rates & Charges         \$21,728,078         \$223,447         \$21,981,525         \$363,734           Miscellaneous         1229,041         \$7,693         136,734           Interest on Investments         32,000         (471)         31,529           FEMA/Insurace Reimbursement         16,613         16,613         16,613           Bond Proceeds         167,880         0         0           Total Sewer Fund Revenue         \$23,198,517         (\$450,502)         \$22,748,015           D.         Gas Fund          142,153         13,203         155,356           Miscellaneous         143,530         183,474         328,824         10,726         19,726           Jonger From Capital Projects         364,595         364,595         364,595         364,595         364,595         364,595         364,595         364,595         364,595         364,595         364,595         364,595         364,595         364,595         364,595         364,595					
Total Water Fund Revenue         \$19,431,931         \$324,760         \$19,756,691           C.         Sewer Fund         \$21,728,078         \$223,447         \$21,981,525           Fees & Charges         \$341,518         22,216         363,734           Miscellaneous         129,041         57,693         186,734           Interest on Investments         32,000         (471)         31,529           FEMA/Insurance Reimbursement         016,613         16,613         16,613           Bond Proceeds         167,880         (167,880)         0           Transfer from Capital Projects         800,000         (632,120)         167,880           Total Sewer Fund Revenue         \$23,198,517         (\$450,502)         \$22,748,015           D.         Gas Fund         145,350         183,474         328,824           Interest on Investments         80,000         (20,100)         \$59,900           FEMA/Insurance Reimbursement         80,000         (20,100)         \$59,900           FEMA/Insurance Reimbursement         19,726         19,726         19,726           Bond Proceeds         364,595         364,595         0         7ansfer from Capital Projects         364,595         364,595           Transfer from Capital Projec			79,633		
C.         Sewer Fund           Rates & Charges         \$21,728,078         \$223,447         \$21,981,525           Fees & Charges         341,518         22,216         363,734           Miscellaneous         129,041         57,693         186,734           Interest on Investments         32,000         (471)         31,529           FEMA/Insurance Reimbursement         16,613         16,613         16,613           Bond Proceeds         167,880         0         0           Transfer from Capital Projects         800,000         (632,120)         167,880           Total Sewer Fund Revenue         \$23,198,517         (\$450,502)         \$22,748,015           D.         Gas Fund         142,153         13,203         155,356           Miscellaneous         142,350         183,474         328,824           Interest on Investments         80,000         (20,100)         59,900           FEMA/Insurance Reimbursement         19,726         19,726         19,726           Bond Proceeds         364,595         364,595         364,595         364,595           Transfer from Capital Projects         364,595         364,595         364,595         364,595           Transfer from Rate Stabilization         <		Transfer from Capital Projects		/9,633	/9,633
Rates & Charges         \$21,728,078         \$223,447         \$21,981,525           Fees & Charges         341,518         22,216         363,734           Miscellaneous         129,041         57,693         186,734           Interest on Investments         32,000         (471)         31,529           FEMA/Insurance Reimbursement         16,613         16,613         16,613           Bond Proceeds         167,880         0         0           Transfer from Capital Projects         800,000         (632,120)         167,880           Total Sewer Fund Revenue         \$23,198,517         (\$450,502)         \$22,748,015           D.         Gas Fund         142,153         13,203         155,356           Miscellaneous         142,153         13,203         155,356           Miscellaneous         145,350         183,474         328,824           Interest on Investments         80,000         (20,100)         59,900           FEMA/Insurance Reimbursement         80,000         (20,100)         59,900           FEMA/Insurance Reimbursement         80,000         19,726         19,726           Bond Proceeds         364,595         364,595         364,595         364,595           Transfer from Capi		Total Water Fund Revenue	\$19,431,931	\$324,760	\$19,756,691
Fees & Charges       341,518       22,216       363,734         Miscellaneous       129,041       57,693       186,734         Interest on Investments       32,000       (471)       31,529         FEMA/Insurance Reimbursement       16,613       16,613       16,613         Bond Proceeds       167,880       (167,880)       0         Transfer from Capital Projects       800,000       (632,120)       167,880         D.       Gas Fund       \$23,198,517       (\$450,502)       \$22,748,015         D.       Gas Fund       \$35,653,000       (\$5,837,710)       \$29,815,290         Fees & Charges       142,153       13,203       155,356         Miscellaneous       142,153       13,203       155,356         Miscellaneous       142,530       183,474       328,824         Interest on Investments       80,000       (20,100)       59,900         FEMA/Insurance Reimbursement       19,726       19,726       19,726         Bond Proceeds       364,595       364,595       364,595       364,595         Transfer from Capital Projects       364,595       364,595       364,595       364,595         Transfer from Capital Projects       366,385,098       (\$4,241,407)	C.	Sewer Fund			
Miscellaneous         129,041         57,693         186,734           Interest on Investments         32,000         (471)         31,529           FEMA/Insurance Reimbursement         16,613         16,613         16,613           Bond Proceeds         167,880         (167,880)         0           Transfer from Capital Projects         800,000         (632,120)         167,880           D.         Gas Fund         \$23,198,517         (\$450,502)         \$22,748,015           D.         Gas Fund         \$35,653,000         (\$5,837,710)         \$29,815,290           Fees & Charges         142,153         13,203         155,356           Miscellaneous         142,153         13,203         155,356           Miscellaneous         145,350         188,474         328,824           Interest on Investments         80,000         (20,100)         59,900           FEMA/Insurance Reimbursement         19,726         19,726         19,726           Bond Proceeds         364,595         364,595         364,595         364,595           Transfer from Capital Projects         364,595         364,595         364,595         364,595           Transfer from Rate Stabilization         400,000         400,0000 <td< td=""><td></td><td>Rates &amp; Charges</td><td>\$21,728,078</td><td>\$253,447</td><td>\$21,981,525</td></td<>		Rates & Charges	\$21,728,078	\$253,447	\$21,981,525
Interest on Investments         32,000         (471)         31,529           FEMA/Insurance Reimbursement         16,613         16,613         16,613           Bond Proceeds         167,880         (167,880)         0           Transfer from Capital Projects         800,000         (632,120)         167,880           Total Sewer Fund Revenue         \$23,198,517         (\$450,502)         \$22,748,015           D.         Gas Fund         States & Charges         \$35,653,000         (\$5,837,710)         \$29,815,290           Fees & Charges         142,153         13,203         155,356           Miscellaneous         145,350         183,474         328,824           Interest on Investments         80,000         (20,100)         59,900           FEMA/Insurance Reimbursement         19,726         19,726         19,726           Bond Proceeds         364,595         364,595         364,595         364,595           Transfer from Rate Stabilization         400,000         400,000         400,000         1,000,000           Appropriated Fund Balance         \$36,385,098         (\$4,241,407)         \$32,143,691         5257,499,629         (\$4,514,024)         \$252,285,605		Fees & Charges	341,518	22,216	363,734
FEMA/Insurance Reimbursement Bond Proceeds       16,613       16,613         Bond Proceeds       167,880       0         Transfer from Capital Projects       800,000       (632,120)       167,880         Total Sewer Fund Revenue       \$23,198,517       (\$450,502)       \$22,748,015         D.       Gas Fund       \$35,653,000       (\$5,837,710)       \$29,815,290         Fees & Charges       \$335,653,000       (\$5,837,710)       \$29,815,290         Fees & Charges       142,153       13,203       155,356         Miscellaneous       145,350       183,474       328,824         Interest on Investments       80,000       (20,100)       59,900         FEMA/Insurance Reimbursement       19,726       19,726       19,726         Bond Proceeds       364,595       0       364,595       0         Transfer from Rate Stabilization       400,000       400,000       400,000       1,000,000       <		Miscellaneous	129,041	57,693	186,734
Bond Proceeds Transfer from Capital Projects         167,880 800,000         (167,880) (632,120)         0           Total Sewer Fund Revenue         \$23,198,517         (\$450,502)         \$22,748,015           D.         Gas Fund         \$35,653,000         (\$5,837,710)         \$29,815,290           Fees & Charges         \$35,653,000         (\$5,837,710)         \$29,815,290           Fees & Charges         142,153         13,203         155,356           Miscellaneous         143,350         183,474         328,824           Interest on Investments         80,000         (20,100)         59,900           FEMA/Insurance Reimbursement         19,726         19,726         19,726           Bond Proceeds         364,595         364,595         0           Transfer from Rate Stabilization         400,000         400,000           Appropriated Fund Balance         1,000,000         1,000,000         1,000,000           Total Gas Fund Revenue         \$36,385,098         (\$4,241,407)         \$32,143,691		Interest on Investments	32,000		31,529
Transfer from Capital Projects       800,000       (632,120)       167,880         Total Sewer Fund Revenue       \$23,198,517       (\$450,502)       \$22,748,015         D.       Gas Fund         Rates & Charges       \$35,653,000       (\$5,837,710)       \$29,815,290         Fees & Charges       \$35,653,000       (\$5,837,710)       \$29,815,290         Fees & Charges       \$142,153       13,203       155,356         Miscellaneous       1442,550       183,474       328,824         Interest on Investments       80,000       (20,100)       59,900         FEMA/Insurance Reimbursement       19,726       19,726       19,726         Bond Proceeds       364,595       364,595       0       0         Transfer from Capital Projects       364,595       364,595       0         Transfer from Rate Stabilization       400,000       400,000       400,000         Appropriated Fund Balance       1,000,000       1,000,000       1,000,000         Total Gas Fund Revenue       \$36,385,098       (\$4,241,407)       \$32,143,691         Total Revenues       \$252,499,629       (\$4,514,024)       1, \$252,298,605					
Total Sewer Fund Revenue         \$23,198,517         (\$450,502)         \$22,748,015           D.         Gas Fund           Rates & Charges         \$35,653,000         (\$5,837,710)         \$29,815,290           Fees & Charges         142,153         13,203         155,356           Miscellaneous         145,350         183,474         328,824           Interest on Investments         80,000         (20,100)         59,900           FEMA/Insurance Reimbursement         19,726         19,726         19,726           Bond Proceeds         364,595         (364,595)         0           Transfer from Capital Projects         364,595         364,595         364,595           Total Gas Fund Revenue         \$36,385,098         (\$4,241,407)         \$32,143,691           Total Revenues         \$257,499,629         (\$4,514,024)          \$252,285,605					
D.       Gas Fund         Rates & Charges       \$35,653,000       (\$5,837,710)       \$29,815,290         Fees & Charges       142,153       13,203       155,356         Miscellaneous       145,350       183,474       328,824         Interest on Investments       80,000       (20,100)       59,900         FEMA/Insurance Reimbursement       19,726       19,726         Bond Proceeds       364,595       364,595       0         Transfer from Capital Projects       364,595       364,595       364,595         Transfer from Rate Stabilization       400,000       400,000       1,000,000         Appropriated Fund Balance       1,000,000       1,000,000       1,000,000         Total Gas Fund Revenue       \$36,385,098       (\$4,241,407)       \$32,143,691         Total Revenues       \$257,499,629       (\$4,514,024)       \$252,285,605		Transfer from Capital Projects	800,000	(632,120)	167,880
Rates & Charges       \$35,653,000       (\$5,837,710)       \$29,815,290         Fees & Charges       142,153       13,203       155,356         Miscellaneous       145,350       183,474       328,824         Interest on Investments       80,000       (20,100)       59,900         FEMA/Insurance Reimbursement       19,726       19,726         Bond Proceeds       364,595       (364,595)       0         Transfer from Capital Projects       364,595       364,595       364,595         Transfer from Rate Stabilization       400,000       400,000       1,000,000         Appropriated Fund Balance       1,000,000       1,000,000       1,000,000         Total Gas Fund Revenue       \$36,385,098       (\$4,241,407)       \$32,143,691         Total Revenues       \$257,499,629       (\$4,514,024)       1, \$252,985,605		Total Sewer Fund Revenue	\$23,198,517	(\$450,502)	\$22,748,015
Fees & Charges       142,153       13,203       155,356         Miscellaneous       145,350       183,474       328,824         Interest on Investments       80,000       (20,100)       59,900         FEMA/Insurance Reimbursement       19,726       19,726         Bond Proceeds       364,595       (364,595)       0         Transfer from Capital Projects       364,595       364,595       364,595         Transfer from Rate Stabilization       400,000       400,000       400,000         Appropriated Fund Balance       \$36,385,098       (\$4,241,407)       \$32,143,691         Total Gas Fund Revenue       \$257,499,629       (\$4,514,024)       \$252,985,605	D.	Gas Fund			
Fees & Charges       142,153       13,203       155,356         Miscellaneous       145,350       183,474       328,824         Interest on Investments       80,000       (20,100)       59,900         FEMA/Insurance Reimbursement       19,726       19,726         Bond Proceeds       364,595       (364,595)       0         Transfer from Capital Projects       364,595       364,595       364,595         Transfer from Rate Stabilization       400,000       400,000       400,000         Appropriated Fund Balance       \$36,385,098       (\$4,241,407)       \$32,143,691         Total Gas Fund Revenue       \$257,499,629       (\$4,514,024)       \$252,985,605		Rates & Charges	\$35,653,000	(\$5,837,710)	\$29,815,290
Interest on Investments       80,000       (20,100)       59,900         FEMA/Insurance Reimbursement       19,726       19,726         Bond Proceeds       364,595       (364,595)       0         Transfer from Capital Projects       364,595       364,595       364,595         Transfer from Rate Stabilization       400,000       400,000         Appropriated Fund Balance       1,000,000       1,000,000         Total Gas Fund Revenue       \$36,385,098       (\$4,241,407)       \$32,143,691         Total Revenues       \$257,499,629       (\$4,514,024)       \$252,985,605		Fees & Charges	142,153		
FEMA/Insurance Reimbursement       19,726       19,726         Bond Proceeds       364,595       (364,595)       0         Transfer from Capital Projects       364,595       364,595       364,595         Transfer from Rate Stabilization       400,000       400,000       400,000         Appropriated Fund Balance       1,000,000       1,000,000       1,000,000         Total Gas Fund Revenue       \$36,385,098       (\$4,241,407)       \$32,143,691         Total Revenues       \$257,499,629       (\$4,514,024)       \$252,985,605		Miscellaneous	145,350	183,474	328,824
Bond Proceeds       364,595       (364,595)       0         Transfer from Capital Projects       364,595       364,595         Transfer from Rate Stabilization       400,000       400,000         Appropriated Fund Balance       1,000,000       1,000,000         Total Gas Fund Revenue       \$36,385,098       (\$4,241,407)       \$32,143,691         Total Revenues       \$257,499,629       (\$4,514,024)       \$252,985,605		Interest on Investments	80,000	(20,100)	59,900
Transfer from Capital Projects       364,595       364,595         Transfer from Rate Stabilization       400,000       400,000         Appropriated Fund Balance       1,000,000       1,000,000         Total Gas Fund Revenue       \$36,385,098       (\$4,241,407)       \$32,143,691         Total Revenues       \$257,499,629       (\$4,514,024)       \$252,985,605		FEMA/Insurance Reimbursement		19,726	19,726
Transfer from Rate Stabilization       400,000       400,000         Appropriated Fund Balance       1,000,000       1,000,000         Total Gas Fund Revenue       \$36,385,098       (\$4,241,407)       \$32,143,691         Total Revenues       \$257,499,629       (\$4,514,024)       \$252,985,605			364,595	(364,595)	0
Appropriated Fund Balance       1,000,000       1,000,000         Total Gas Fund Revenue       \$36,385,098       (\$4,241,407)       \$32,143,691         Total Revenues       \$257,499,629       (\$4,514,024)       \$252,985,605					
Total Gas Fund Revenue       \$36,385,098       (\$4,241,407)       \$32,143,691         Total Revenues       \$257,499,629       (\$4,514,024)       \$252,985,605					
Total Revenues \$257,499,629 (\$4,514,024) \$252,985,605		Appropriated Fund Balance		1,000,000	1,000,000
Total Revenues         \$257,499,629         (\$4,514,024)         \$252,985,605           Item # 5		Total Gas Fund Revenue	\$36,385,098	(\$4,241,407)	\$32,143,691
		Total Revenues	\$257,499,629	(\$4,514,024)	\$252,985,605 ttem # 5

Section II. Expenditures. The following amounts are hereby estimated for the Greenville Utilities Commission to be expended for managing, operating, improving, maintaining, and extending electric, water, sewer and gas utilities during the fiscal year beginning July 1, 2015 and ending on June 30, 2016, according to the following schedules:

<u>Expenditures</u>	<u>Budget</u>	<u>Change</u>	Revised
Electric Fund	\$178,484,083	(\$146,875)	\$178,337,208
Water Fund	19,431,931	324,760	19,756,691
Sewer Fund	23,198,517	(450,502)	22,748,015
Gas Fund	36,385,098	(4,241,407)	32,143,691
Total Expenditures	\$257,499,629	(\$4,514,024)	\$252,985,605

Section III. Capital Projects. The following Capital Project Budgets previously established are hereby amended.

(a) The revenues anticipated to be available to complete the projects are amended as follows.

Proceeds from long-term debt Capital projects fund balance	\$6,535,000 700,000	\$42,301,858 100,000	\$48,836,858 800,000
	\$7,235,000	\$42,401,858	\$49,636,858
(b) The amounts appropriated for the projects are amended as follows:			
FCP10072 New Operations Center Phase 2	\$4,000,000	\$36,941,858	\$40,941,858
WCP117 Water Treatment Plant Upgrade Phase 1 SCP121 Sewer Harris Mill Intercepter	1,900,000 635,000	5,000,000 360.000	6,900,000 995,000
SCP1013ewer Harrs Mill Intercepter SCP10219 Candlewick Area Sanitary Sewer System Project	700,000	100,000	800,000
	\$7,235,000	\$42,401,858	\$49,636,858

(c) The capital project revenues and expenditures authorizations shall extend from year to year until each project is completed.

#### Section IV. Amendments.

(a) Pursuant to General Statutes 159-15, these budgets may be amended by submission of proposed changes to the City Council.

(b) Notwithstanding Subsection (a) above, the General Manager/CEO of Greenville Utilities Commission is authorized to transfer funds from one appropriation to another in an amount not to exceed \$100,000. Any such transfers shall be reported to the Greenville Utilities Commission and the City Council at their next regular meeting and shall be entered in the minutes.

(c) In case of emergency which threatens the lives, health, or safety of the public, the General Manager/CEO may authorize expenditures in an amount necessary to meet the emergency so long as the expenditure(s) is/are reported to the Greenville Utilities Commission as soon as possible, and appropriate budget amendments are submitted to the City Council, if necessary, at its next meeting.

Section V: Distribution. Copies of this ordinance shall be furnished to the General Manager/CEO and the Chief Financial Officer of the Greenville Utilities Commission, and the Director of Financial Services of the City of Greenville to be kept on file by them for their direction in the disbursement of funds.

Adopted this the \_\_\_\_\_ day of \_\_\_\_\_, 2017.

Attest:

Allen M. Thomas, Mayor



## City of Greenville, North Carolina

Meeting Date: 6/5/2017 Time: 6:00 PM

Title of Item:	Budget Ordinance Amendment #8 to the 2016-2017 City of Greenville budget (Ordinance #16-036), Public Works Capital Projects Fund (Ordinance #17-024),
	Recreation & Parks Capital Projects Fund (Ordinance #17-024), Special Revenue
	Grants Fund (Ordinance #11-003), Facility Improvement Fund (Ordinance #16-036), and Stormwater Utility Fund (Ordinance #16-036)

## **Explanation: Abstract:** This budget amendment is for City Council to review and approve proposed changes to the adopted 2016-2017 budget and other funds as identified.

**Explanation:** Attached for consideration at the June 5, 2017 City Council meeting is an ordinance amending the 2016-2017 City of Greenville budget (Ordinance #16-036), Public Works Capital Projects Fund (Ordinance #17-024), Recreation & Parks Capital Projects Fund (Ordinance #17-024), Special Revenue Grants Fund (Ordinance #11-003), Facility Improvement Fund (Ordinance #16-036), and Stormwater Utility Fund (Ordinance #16-036).

For ease of reference, a footnote has been added to each line item of the budget ordinance amendment, which corresponds to the explanation below:

Item	Justification	Funds Amended	Net Adjustment
A.	Reallocate Insurance Loss and Premium balances to the Human Resources Department to pay the remaining claims for the fiscal year.	- General Fund	\$53,110
В.	Adjust departmental budgets to projected actual for year- end. Adjustments have been made between departments.	- General Fund	\$0
C.	Recognize money received from the Connect NC bond for the Accessible Water Sports Facility	- R&P Capital Fund - Facility	\$224,090 \$0

	project.	Improvement	
D.	Reclass remaining funds in Contingency to cover expenses associated with the NCLM Conference to be held later this year.	- General Fund	\$0
E.	Recognize monies received from the NC Department of Commerce- Building Reuse Program for Caremaster, LLC	- Special Revenue Fund	\$157,500
F.	Recognize monies received from the NC Science Museum for the Love a Sea Turtle Grant	- Special Revenue Fund	\$62,913
G.	Recognize monies received from the NC Housing Finance Agency for the 2017 cycle of the Urgent Repair Program (URP17)	- Special Revenue Fund	\$50,000
H.	Appropriate Stormwater Utility Funding from the Watershed Master Plan project in the Enterprise Capital Project Fund	- Stormwater Utility Fund	\$677,575
I.	Reverse replicated budget for the Golden Leaf Economic Catalyst Grant	- Special Revenue Fund	\$(539,445)
J.	Record Occupancy Tax funds for the Convention Center Expansion project	- Public Works Capital Project Fund	\$30,000

#### Fiscal Note:

The budget ordinance amendment affects the following funds:

	2016-17		2016-17
	Budget		Budget
Fund Name	Per Amend #7	<u>Amend #8</u>	Per Amend #8
General	\$85,154,087	\$53,110	\$85,207,197
Debt Service	5,505,438	0	5,505,438
Stormwater Utility	6,544,434	677,575	7,222,009
Facility Improvement	2,326,152	0	2,326,152
Vehicle Replacement	5,303,743	0	5,303,743
Special Revenue Grant	5,393,298	(269,032)	5,124,266
Public Works Capital	34,459,537	30,000	34,489,537
Projects			
Transportation	2,634,012	0	2,634,012
Health Fund	12,885,572	0	12,885,572
Rec & Parks Capital Projects	5,822,348	224,090	6,046,438
Capital Reserve	2,090,538	0	2,090,538

Fleet Maintenance	4,240,378	0	4,240,378
Sanitation	7,647,951	0	7,647,951
CD- Housing	1,417,781	0	1,417,781
Sheppard Memorial Library	2,547,428	0	2,547,428
FEMA- Hurricane Matthew Fund	2,000,000	0	2,000,000
Pitt-Greenville Convention and Visitors Authority (CVA)	1,294,324	0	1,294,324
CD Capital Projects	18,478,476	0	18,478,476

# **Recommendation:** Approve budget ordinance amendment #8 to the 2016-2017 City of Greenville budget (Ordinance #16-036), Public Works Capital Projects Fund (Ordinance #17-024), Recreation & Parks Capital Projects Fund (Ordinance #17-024), Special Revenue Grants Fund (Ordinance #11-003), Facility Improvement Fund (Ordinance #16-036), and Stormwater Utility Fund (Ordinance #16-036)

Viewing Attachments Requires Adobe Acrobat. Click here to download.

Attachments / click to download

**•** FY2016-17 Amend #8

#### ORDINANCE NO. 17-CITY OF GREENVILLE, NORTH CAROLINA

Ordinance (#8) Amending the 2016-2017 City of Greenville Budget (Ordinance #16-036), Public Works Capital Projects Fund (Ordinance #17-024), Recreation & Parks Capital Projects Fund (Ordinance #17-024), Special Revenue Grants Fund (Ordinance #11-003), Facility Improvement Fund (Ordinance #16-036), and Stormwater Utility Fund (Ordinance #16-036)

#### THE CITY COUNCIL OF THE CITY OF GREENVILLE, NORTH CAROLINA DOES ORDAIN:

Section I: Estimated Revenues and Appropriations. General Fund, of Ordinance #16-036, is hereby amended by increasing estimated revenues and appropriations in the amount indicated:

			Budget Ar	nend	dment #8		]
	2016-17 Budget per Amend #8	Α.	В.		D.	Total Amend #8	2016-17 Budget per Amend #8
ESTIMATED REVENUES							
Property Tax	\$ 32,444,935	\$-	\$ -	\$	-	\$ -	\$ 32,444,935
Sales Tax	17,831,023	-	-		-	-	17,831,023
Video Prog. & Telecom. Service Tax	914,621	-	-		-	-	914,621
Rental Vehicle Gross Receipts	130,763	-	-		-	<b>-</b> .	130,763
Utilities Franchise Tax	7,158,899	-	-		-	-	7,158,899
Motor Vehicle Tax	1,383,674	-	-		-	-	1,383,674
Other Unrestricted Intergov't	874,012	-	-		-	-	874,012
Powell Bill	2,220,065	-	-		-	-	2,220,065
Restricted Intergov't Revenues	1,735,640	-	-		-	-	1,735,640
Licenses, Permits and Fees	4,427,874	-	-		-	-	4,427,874
Rescue Service Transport	3,096,519	-	-		-	-	3,096,519
Parking Violation Penalties, Leases,	378,386	-	-		-	-	378,386
Other Sales & Services	343,328	-	-		-	-	343,328
Other Revenues	1,797,131	-	-		-	-	1,797,131
Interest on Investments	500,000	-	+		-	-	500,000
Transfers In GUC	6,498,420	•	-		-	-	6,498,420
Other Financing Sources	-	53,110	-		-	53,110	53,110
Appropriated Fund Balance	3,418,797	-	-		-	-	3,418,797
Total Revenues	\$ 85,154,087	\$ 53,110	\$ 	\$	-	\$ 53,110	\$ 85,207,197
APPROPRIATIONS							
Mayor/City Council	\$ 378,265	\$ 1,732	\$ 35,000	\$	-	\$ 36,732	\$ 414,997
City Manager	2,783,031	(4,081)	-		6,275	2,194	2,785,225
City Clerk	244,879	(499)	5 <i>,</i> 000		-	4,501	249,380
City Attorney	455,059	2,000	2,500		-	4,500	459,559
Human Resources	2,808,701	766,359	(52,500)		-	713,859	3,522,560
Information Technology	3,136,382	187	-		-	187	3,136,569
Fire/Rescue	14,339,758	(33,881)	-		-	(33,881)	14,305,877
Financial Services	2,491,809	(2,248)	10,000		-	7,752	2,499,561
Recreation & Parks	8,347,997	(83,331)	-		-	(83,331)	8,264,666
Police	23,638,955	(118,109)	-		-	(118,109)	23,520,846
Public Works	10,884,484	(464,367)	-		-	(464,367)	10,420,117
Community Development	2,599,005	(10,652)	-		-	(10,652)	2,588,353
OPEB	500,000	-	-		-	-	500,000
Contingency	6,275	-	-		(6,275)	(6,275)	-
Indirect Cost Reimbursement	(1,432,859)	- 1	-		-	-	(1,432,859)
Capital Improvements	250,000	-	-		-	-	250,000
Total Appropriations	\$ 71,431,741	\$ 53,110	\$ -	\$	-	\$ 53,110	\$ 71,484,851
OTHER FINANCING SOURCES							
Transfers to Other Funds	\$ 13,722,346	\$-	\$ -	\$	-	-	13,722,346
Total Other Financing Sources	\$ 13,722,346		\$ -	\$	-	\$ -	\$ 13,722,346
Total Approp & Other Fin Sources	\$ 85,154,087	\$ 53,110	\$ -	\$	-	\$ 53,110	\$ 85,207,197
							Iten

Section II: Estimated Revenues and Appropriations. Public Works Capital Projects Fund, of Ordinance #17-024, is hereby amended by increasing estimated revenues and appropriations in the amount indicated:

	Budget Amendment #8							
		2016-17		_				2016-17
	В	udget per				Total	8	udget per
		Amend #7		J.	Amend #8		4	Amend #8
ESTIMATED REVENUES								
Tax Revenue	\$	88,000	\$	30,000	\$	30,000	\$	118,000
Transfers from Convention Center		400,000		-		-		400,000
Bond Proceeds		9,096,803		-		-		9,096,803
Restricted Intergovernmental	:	15,052,766		-		-		15,052,766
Capital Lease		2,591,373		-		-		2,591,373
Transfer from Powell Bill		1,443,015		-		-		1,443,015
Transfer from General Fund		5,439,972		-		-		5,439,972
Transfer from West Third Street		109,498		-		-		109,498
Transfer from Stormwater Utility		80,170		-		-		80,170
Transfer from Public Transportation		104,000		-		-		104,000
Investment Earnings		33,440		-		-		33,440
Other Revenues		20,500		-		-		20,500
Total Revenues	\$ 3	34,459,537	\$	30,000	\$	30,000	\$	34,489,537
APPROPRIATIONS								
Stantonsburg Rd./10th St Con Project	\$	6,044,950	\$	-	\$	-	\$	6,044,950
Thomas Langston Rd. Project		3,980,847		-		-		3,980,847
GTAC Project		9,336,917		-		-		9,336,917
Energy Efficiency Project		777,600		-		-		777,600
King George Bridge Project		1,341,089		-		-		1,341,089
Energy Savings Equipment Project		2,591,373		-		-		2,591,373
Convention Center Expansion Project		4,688,000		30,000		30,000		4,718,000
Pedestrian Improvement Project		210,761		-		-		210,761
Street Improvements Project		5,488,000		-		-		5,488,000
Total Appropriations	\$	34,459,537	\$	30,000	\$	30,000	\$	34,489,537

Section III: Estimated Revenues and Appropriations. Recreation and Parks Capital Projects Fund, of Ordinance #17-024, is hereby amended by increasing estimated revenues and appropriations in the amount indicated:

			Budget Amendment #8					
	2016-17						2016-17	
	Budget per				Total		Budget per	
		Amend #7		С.	Α	mend #8		Amend #8
ESTIMATED REVENUES								
Restricted Intergovernmental	\$	1,350,000	\$	179,272	\$	179,272	\$	1,529,272
Transfer from General Fund		2,217,695		-		-		2,217,695
Transfer from Debt Service		32,500		-		-		32,500
Transfer from Facilities Improvement		-		44,818		44,818		44,818
Transfer from Capital Reserve		122,153		•		-		122,153
Bond Proceeds		2,100,000		-		-		2,100,000
Total Revenues	\$	5,822,348	\$	224,090	\$	224,090	\$	6,046,438
APPROPRIATIONS								
South Greenville Renovations & Add	\$	3,238,000	\$	-	\$	-	\$	3,238,000
Trillium Park Equipment Project		1,001,331		-		-		1,001,331
Town Common Renovations		985,932		-		-		985,932
Water Sports Facility Project		-		239,390		239,390		239,390
Westside Park Acquisition & Dev		271,153		-		-		271,153
Tar River		325,932		(15,300)		(15,300)		310,632
Total Appropriations	\$	5,822,348	\$	224,090	\$	224,090	\$	6,046,438

Section IV: Estimated Revenues and Appropriations. Special Revenue Grant Fund, of Ordinance #11-003, is hereby amended by increasing estimated revenues and appropriations in the amount indicated:

	Budget Amendment #8								
	2016-17 Budget per Amend #7	<u>E.</u>		F		G	<u>l.</u>	Total nend #8	2016-17 Budget per Amend #8
ESTIMATED REVENUES									
Special Fed/State/Loc Grant Transfer From General Fund Transfer From Pre-1994 Entitlement	\$ 4,723,265 590,033 80,000	\$ 150,000 7,500 -	\$ 6	52,913 - -	\$	50,000 - -	\$ (539,445) - -	\$ (276,532) 7,500 -	\$ 4,446,733 597,533 80,000
Total Revenues	\$ 5,393,298	\$ 157,500	\$ (	52,913	\$	50,000	\$ (539,445)	\$ (269,032)	\$ 5,124,266
APPROPRIATIONS									
Personnel Operating Capital Outlay Transfers	\$ 1,052,069 3,034,554 1,306,675	\$ 157,500 - -	\$	- 62,913 - -	\$	- 50,000 - -	\$ - (539,445) - -	\$ - (269,032) - -	\$ 1,052,069 2,765,522 1,306,675 -
Total Appropriations	\$ 5,393,298	\$ 157,500	\$ 1	62,913	\$	50,000	\$ (539,445)	\$ (269,032)	\$ 5,124,266

Section V: Estimated Revenues and Appropriations. Stormwater Utility Fund Fund, of Ordinance #16-036, is hereby amended by increasing estimated revenues and appropriations in the amount indicated:

		Budget Am		
	2016-17 Budget per Amend #7	H.	Total Amend #8	2016-17 Budget per Amend #8
ESTIMATED REVENUES				
Stormwater Fee Appropriated Fund Balance	\$    5,374,886 1,169,548	\$ - 677,575	\$- 677,575	\$ 5,374,886 1,847,123
Total Revenues	\$ 6,544,434	\$ 677,575	\$ 677,575	\$ 7,222,009
APPROPRIATIONS				
Stormwater Fund	\$ 6,544,434	\$ 677,575	\$ 677,575	\$ 7,222,009
Total Appropriations	\$ 6,544,434	\$ 677,575	\$ 677,575	\$ 7,222,009

Section VI: Estimated Revenues and Appropriations. Facility Improvement Fund, of Ordinance #16-036, is hereby amended by increasing estimated revenues and appropriations in the amount indicated:

	2016-17 Budget per Amend #7		В	Budget Amendment #8 Total C. Amend #8			2016-17 Budget per Amend #8	
ESTIMATED REVENUES								
Transfer From General Fund Appropriated Fund Balance	\$	1,590,000 736, <b>1</b> 52	\$	-	\$	-	\$ 1,590,000 736,152	
Total Revenues	\$	2,326,152	\$	-	\$	-	\$ 2,326,152	
APPROPRIATIONS								
Capital Improvements Transfer to Rec & Parks Capital Fund	\$	2,326,152 -	\$	(44,818) 44,818	\$	(44,818) 44,818	\$ 2,281,334 44,818	
Total Appropriations	\$	2,326,152	\$	-	\$	-	\$ 2,326,152	

Section VII: All ordinances and clauses of ordinances in confict with this ordinance are heeby repealed.

Adopted this 5th day of June, 2017

Allen M. Thomas, Mayor

ATTEST:

Carol L. Barwick, City Clerk

City of Greenville Budget Amendment #8 Fiscal Year 2016-17

#### **GENERAL FUND**

#### Fund Balance Appropriated per Amendment #8

		General		Powell		
		Fund	E	Bill Fund		Total
2016-17 Adopted Budget Ordinance						
Purchase of Imperial Site	Ş	1,040,000	\$	-	Ş	1,040,000
Budget Contingency		38,808		-		38,808
Powell Bill Carryover				717,186		717,186
Subtotal	Ş	1,078,808	Ş	717,186	Ş	1,795,994
Capital Project Carryover From FY2015-16	\$	139,551	\$		\$	139,551
Fire/Rescue #3 Parking Lot Project	Ş	136,932	ç		ç	136,932
Tar River Study Public Works Dept Carryover		191,187		-		191,187
Town Common Improvements		260,534				260,534
Mast Arm Poles Project		100,000		_		100,000
City Hall Lobby Renovation Project		34,719				34,719
Fire/Rescue Defibrillators		35,500		_		35,500
Historical Loan Pilot Projects		70,000		_		70,000
Subtotal	\$	968,423	\$	-	\$	968,423
Economic Development Carryover						
Revolving Loan Fund	\$	110,000	\$	-	\$	110,000
The Boundary Property Tax Credit	-	175,000		-		175,000
Subtotal	\$	285,000	\$	-	\$	285,000
Other Appropriations						
King George Road Bridge Project	\$	-	20	164,761	\$	164,761
Police Vehicles	\$	197,500	\$	-	\$	197,500
Parking Residuals	\$	7,119	\$	-	\$	7,119
Subtotal	Ş	204,619	Ş	164,761	\$	369,380
Total Appropriated as of Amendment #8	\$	2,536,850	\$	881,947	\$	3,418,797

City of Greenville Budget Amendment #8 Fiscal Year 2016-17

#### **GENERAL FUND**

General Fund Contingency Available for Appropriation per	r Amen	dment #8:	
2016-17 Contingency Fund Budget			\$ 150,000
Appropriations As of Amendment #8:			
Pedestrian Bridge Study (20% Match) Governor's Crime Commission Grant (20% Match) Recreation and Parks Credit Card Chip Readers Security Cameras at South Greenville Rec Center Uptown Greenville Contract Uptown Brewing Company (5% Match) South Greenville Rec Center LEAD N.C. League of Municipalities Conference	\$	(5,000) (27,725) (7,000) (6,000) (50,000) (3,000) (45,000) (6,275)	(150,000)
Contengency Available for Appropriation per Amend #8			\$ -



## City of Greenville, North Carolina

Meeting Date: 6/5/2017 Time: 6:00 PM

<u>Title of Item:</u>	<ul><li>Public hearing on proposed Fiscal Year 2017-18 budgets including public hearing to be held concurrently on proposed stormwater management utility rate increase</li><li>a) City of Greenville including Sheppard Memorial Library and Pitt-Greenville Convention &amp; Visitors Authority</li></ul>
	b) Greenville Utilities Commission
Explanation:	<b>Abstract:</b> The City Council is required by Section 159-12 of the North Carolina General Statutes to hold a public hearing before adopting the budget ordinances. The City of Greenville's budget ordinance also includes Sheppard Memorial Library and Pitt-Greenville Convention & Visitors Authority budgets.
	<b>Explanation:</b> Attached are the 2017-18 proposed City of Greenville and Greenville Utilities Commission budget ordinances. The City Council is required by Section 159-12 of the North Carolina General Statutes to hold a public hearing before adopting the budget ordinances. The City of Greenville's budget ordinance also includes Sheppard Memorial Library and Pitt-Greenville Convention & Visitors Authority budgets. Also attached is an abbreviated version of items to be implemented into the Manual of Fees and includes fee changes for Sanitation and Stormwater for your consideration.
	It should be noted that the required public hearing on the proposed stormwater management utility rate increase will be held concurrently with the public hearing on the proposed fiscal year 2017-18 budgets as authorized by North Carolina General Statute 160A-314.
	The 2017-18 budget has been adjusted from the proposed budget that was presented at the May 8, 2017 City Council meeting. At the May 8th meeting, Council approved a motion that directed staff to make various adjustments to the 2017-18 proposed General Fund budget.
	The following is a summary of the adjustments made to the General Fund budget:

Budget Increases:	
Street Lighting	\$ 100,000
Street Improvements	_200,000
Total Budget Increases	\$ _300,000
Budget Adjustments:	
<b>R&amp;P</b> Capital Project Reduction	
Eastside Park	\$ (102,000)
Westside Park	(18,000)
Subtotal	(120,000)
CDBG Fund Allocation	(100,000)
Routers/Switches Reduction	(50,000)
Public Works: Operations & Capital	(30,000)
Total Budget Adjustments	\$ (300,000)

The following is a reconciliation between the 2017-18 proposed General Fund budget as presented at the May 8, 2017 City Council meeting and the budget as adjusted per the motion approved by Council at the May 8th meeting:

	2017-18	Increase	Rð	&P Capital		Other	2017-18
	Proposed	Streets		Budget		Budget	Adjusted
	Budget	 & Lights	A	ljustments	Ac	ljustments	Budget
Revenue							
Property Tax	\$32,750,000	\$ -	\$	-	\$	-	\$ 32,750,000
Sales Tax	18,823,000	-		-		-	18,823,000
UFT	7,102,077	-		-		-	7,102,077
GUC Transfer	6,651,919	-		-		-	6,651,919
Powell Bill	2,220,065	-		-		-	2,220,065
Rescue Fees	3,127,484	-		-		-	3,127,484
Investment	500,000	-		-		-	500,000
Motor Vehicle	1,503,457	-		-		-	1,503,457
Inspections	950,000	-		-		-	950,000
Recreation	1,999,487	-		-		-	1,999,487
Other Rev	5,107,966	-		-		100,000	5,207,966
Approp FB	1,178,344	 		-	-		1,178,344
Total Revenue	\$ <u>81,913,799</u>	\$ 	\$		\$	100,000	\$ <u>82,013,799</u>
Expense							
Personnel	\$53,265,688	\$ -	\$	-	\$	-	\$ 53,265,688
Operating	17,505,441	-		-		(15,000)	17,490,441
Capital	5,727,631	100,000		(120,000)		(65,000)	5,642,631
Transfers	6,874,558	200,000		-		-	7,074,558
Indirect Cost	<u>(1,459,519)</u>	 					(1,459,519)
Total Expense	\$ <u>81,913,799</u>	\$ 300,000	\$	(120,000)	\$	(80,000)	\$ 82,013,799

The attached ordinances are submitted for consideration at the City Council's June 8, 2017 meeting.

### **Fiscal Note:** The fiscal year 2017-18 budget ordinances provide revenues and appropriations for the following funds:

\$82,013,799
5,448,934
2,858,391
4,337,071
7,619,286
5,928,998
1,424,149
13,135,690
4,934,770
1,542,000
-
250,541,773
1,228,484
2,432,280

## **Recommendation:** Receive staff presentations and conduct a public hearing on the proposed budget ordinances for fiscal year 2017-18, including the concurrent public hearing on the stormwater management utility rate increase.

Viewing Attachments Requires Adobe Acrobat. Click here to download.

#### Attachments / click to download

- Budget Introduction
- Managers Proposed Budget
- Budget\_Ordinance\_2017\_18\_COG\_1052227
- Budget\_Ordinance\_2017\_18\_GUC\_1052225
- D FY2018 Fee Changes 1052694

#### ORDINANCE NO. 17-

### CITY OF GREENVILLE, NORTH CAROLINA 2017-2018 BUDGET ORDINANCE

#### THE CITY COUNCIL OF THE CITY OF GREENVILLE, NORTH CAROLINA, DOES ORDAIN:

Section I: Estimated Revenue. It is estimated that the following revenues will be available for the City of Greenville during the fiscal year beginning July 1, 2017 and ending June 30, 2018:

#### GENERAL FUND

Unrestricted Intergovernmental Revenues: Ad Valorem Taxes; Current Year Taxes - Operations Prior Year's Taxes and Penalties Subtotal	\$ 32,413,458 336,542	\$ 32,750,000
Sales Tax Video Programming & Telecommunication Services Tax Rental Vehicle Gross Receipts Utilities Franchise Tax Motor Vehicle Tax Other Unrestricted Intergovernmental Revenues Subtotal	\$ 18,823,000 923,767 133,378 7,102,077 1,503,457 878,341	\$ 29,364,020
Restricted Intergovernmental Revenues: Restricted Intergovernmental Revenues Powell Bill - State allocation payment Subtotal	\$ 420,501 2,220,065	\$ 2,640,566
Licenses, Permits, & Fees: Other Licenses, Permits & Fees Subtotal	\$ 4,512,792	\$ 4,512,792
Sales and Services: Rescue Service Transport Parking Violation Penalties, Leases, and Meters Other Sales and Services Subtotal	\$ 3,127,484 216,363 178,386	\$ 3,522,233
Other Revenues: Other Revenue Sources Subtotal	\$ 793,925	\$ 793,925
Investment Earnings: Interest on Investments Subtotal	\$ 500,000	\$ 500,000
Other Financing Sources: Transfer from Greenville Utilities Commission Appropriated Fund Balance Other Transfers Subtotal	\$ 6,651,919 1,178,344 100,000	\$ 7,930,263
TOTAL GENERAL FUND REVENUES		\$ 82,013,799

#### DEBT SERVICE FUND

Powell Bill Fund Occupancy Tax Transfer from General Fund	\$	73,299 711,932 4,663,703						
TOTAL DEBT SERVICE FUND			\$ 5,448,934					
PUBLIC TRANSPORTATION	FUND							
Operating Grant 2017-2018 Planning Grant 2017-2018 State Maintenance Assistant Program Hammock Source Convergys Pitt Community College Bus Fare Bus Fares Bus Ticket Sales Pitt County Bus Service Transfer from General Fund Appropriated Fund Balance	\$	1,434,397 37,800 285,000 974 979 9,744 255,297 108,149 4,871 603,781 117,399						
TOTAL TRANSPORTATION FUND			\$ 2,858,391					
FLEET MAINTENANCE FU	ND							
Fuel Markup Labor Fees Parts Markup Commercial Labor Markup Other Revenue Sources	\$	1,222,336 1,136,773 1,471,233 496,796 9,933						
TOTAL FLEET MAINTENANCE FUND			\$ 4,337,071					
SANITATION FUND								
Refuse Fees Extra Pickup Recycling Revenue Cart and Dumpster Solid Waste Tax	\$	7,449,600 5,400 10,552 94,880 58,854						
TOTAL SANITATION FUND			\$ 7,619,286					
STORMWATER MANAGEMENT UTILITY FUND								
Utility Fee	\$	5,928,998						
TOTAL STORMWATER MANAGEMENT UTILITY FUND			\$ 5,928,998					
COMMUNITY DEVELOPMENT HOUSING FUND								
Annual CDBG Grant Funding HUD City of Greenville Transfer from General Fund	\$	796,296 327,047 300,806						
TOTAL COMMUNITY DEVELOPMENT HOUSING FUND			\$ 1,424,149					

#### HEALTH FUND

Employer Contributions - City of Greenville Employee Contributions - City of Greenville Retiree Contributions - City of Greenville Other Health Sources Appropriated Fund Balance TOTAL HEALTH FUND	\$		9,197,718 991,464 1,349,309 1,251,447 345,752	\$ 13,135,690
F	ACILITY IMPROVEMENT FUNI	D		
Transfer from General Fund	\$		1,542,000	
TOTAL FACILITY IMPROVEMENT FUND				\$ 1,542,000
V	EHICLE REPLACEMENT FUNI	D		
Sale of Property Transfer from Sanitation Fund Transfer from Other Funds Other Revenues Appropriated Fund Balance	\$		227,460 250,000 3,328,636 51,000 1,077,674	
TOTAL VEHICLE REPLACEMENT FUND				\$ 4,934,770
TOTAL ESTIMATED CITY OF GREENVILLE	REVENUES			\$ 129,243,088
SHEF	PPARD MEMORIAL LIBRARY F	UND		
City of Greenville Pitt County Pitt County-Bethel/Winterville Town of Bethel Town of Winterville State Aid Desk/Copier Receipts Interest Other Revenues Greenville Housing Authority Appropriated Fund Balance	\$		1,232,969 598,529 12,000 30,315 167,780 191,774 128,775 1,000 31,500 10,692 26,946	
TOTAL SHEPPARD MEMORIAL LIBRARY F	UND			\$ 2,432,280
PITT-GREENVILLE				
Occupancy Tax (2%)	\$		1,061,783	
Miscellaneous Revenue Appropriated Fund Balance			60 166,641	
TOTAL PITT-GREENVILLE CONVENTION A	AND VISITORS AUTHORITY FL	JND		\$ 1,228,484

Section II: Appropriations. The following amounts are hereby appropriated for the operation of the City of Greenville and its activities for the fiscal year beginning July 1, 2017 and ending June 30, 2018:

#### GENERAL FUND

Mayor & City Council	\$	457,998
City Manager		2,077,618
City Clerk		265,083
City Attorney		460,767
Human Resources		2,790,698
Information Technology		2,993,452
Fire/Rescue		14,023,486
Financial Services		2,428,481
Contingency		200,000
Other Post Employment Benefits		500,000
Police		24,750,354
Recreation & Parks		7,573,949
Public Works		9,671,950
Community Development		2,562,292
Capital Improvement		2,100,631
Transfers to Other Funds		10,616,558
Indirect Cost Reimbursement		(1,459,519)
TOTAL GENERAL FUND	\$	82,013,799
DEBT SERVICE FUND		
Debt Service	\$	5,448,934
PUBLIC TRANSPORTATION FUND		
Public Transportation	\$	2,858,391
FLEET MAINTENANCE FUND		
Fleet Maintenance	\$	4,337,071
SANITATION FUND		
Sanitation Service	\$	7,619,286
STORMWATER MANAGEMENT UTILITY FUND		
Stormwater Management Utility Fund	\$	5,928,998
	Ψ	0,020,000

Community Development Housing/CDBG	\$ 1,424,149
HEALTH FUND	
Health Fund	\$ 13,135,690
FACILITY IMPROVEMENT FUND	
Facility Improvement Fund	\$ 1,542,000
VEHICLE REPLACEMENT FUND	
Vehicle Replacement Fund	\$ 4,934,770
TOTAL CITY OF GREENVILLE APPROPRIATIONS	\$ 129,243,088
SHEPPARD MEMORIAL LIBRARY FUND	
Sheppard Memorial Library	\$ 2,432,280
PITT-GREENVILLE CONVENTION AND VISITORS AUTHORITY	

COMMUNITY DEVELOPMENT HOUSING FUND

Pitt-Greenville Convention and Visitors Authority

Section III: Encumbrances. Appropriations herein authorized and made shall have the amount of outstanding purchase orders as of June 30, 2017, added to each appropriation as it appears in order to account for the expenditures in the fiscal year in which it was paid.

Section IV: Taxes Levied. There is hereby levied a tax rate of 52 cents per one hundred dollars (\$100) valuation of taxable properties, as listed for taxes as of January 1, 2017, for the purpose of raising the revenue from current year's property tax, as set forth in the foregoing estimates of revenue, and in order to finance the foregoing appropriations.

#### Section V: Salaries.

(a) Salaries of Elected Officials. The annual salaries of the Mayor, Mayor Pro-Tem, and other members of the City Council shall be as follows:

Mayor	\$ 13,90	0
Mayor Pro-Tem	\$ 9,60	0
Council Members	\$ 8,70	0

(b) Salary Cap of Greenville Utilities Commission Members. Pursuant to Section 4 of the Charter of the Greenville Utilities Commission of the City of Greenville, the monthly salaries of members of the Greenville Utilities Commission shall not exceed the following caps:

Chair	\$ 350
Member	\$ 200

1,228,484

\$

Section VI: Amendments.

(a) Pursuant to General Statutes 159-15, this budget may be amended by submission of proposed changes to the City Council.

(b) Notwithstanding Subsection (a) above, the City Manager is authorized to transfer funds from one appropriation to another within the same fund in an amount not to exceed \$10,000. Any such transfers shall be reported to the City Council at its regular meeting and shall be entered in the minutes.

(c) In case of emergency which threatens the lives, health, or safety of the public, the City Manager may authorize expenditures in an amount necessary to meet the emergency so long as such amount does not exceed the amount in contingency accounts and the expenditure is reported to the City Council as soon as possible, and the appropriate budget amendments are submitted at the next regular meeting.

Section VII: The Manual of Fees, dated July 1, 2017, is adopted herein by reference.

Section VIII: Motor Vehicle Tax.

(a) Pursuant to the provisions of General Statute 20-97 (b1) and Section 10-3-1 of the Code of Ordinances, City of Greenville, an annual motor vehicle tax in the amount of thirty dollars (\$30) is hereby levied upon any vehicle resident in the city.

Section IX: Community Development. The City Council does hereby authorize grant project funds for the operation of FY 2016-2017 CDBG Entitlement and Community Development Home Consortium programs under the Community Development Block Grant Program and Home Consortium Program for the primary purpose of housing rehabilitation and other stated expenditures.

Section X: Greenville Utilities Commission. The City Council adopts a separate ordinance for the budget of the Greenville Utilities Commission.

Section XI: Distribution. Copies of this ordinance shall be furnished to the City Manager and the Director of Financial Services of the City of Greenville to be kept on file by them for their direction in the disbursement of funds.

ADOPTED this the 8th day of June, 2017.

ATTEST:

Allen M. Thomas, Mayor

Carol L. Barwick, City Clerk

#### ORDINANCE NO. \_\_\_\_\_ CITY OF GREENVILLE, NORTH CAROLINA 2017-18 GREENVILLE UTILITIES COMMISSION BUDGET ORDINANCE

#### THE CITY COUNCIL OF THE CITY OF GREENVILLE, NORTH CAROLINA, DOES ORDAIN:

Section I. Estimated Net Revenues and Fund Balances. It is estimated that the following non-tax revenues and fund balances will be available during the fiscal year beginning July 1, 2017 and ending June 30, 2018 to meet the subsequent expenditures, according to the following schedules:

	Revenues		<u>Budget</u>
A.	Electric Fund		
	Rates & Charges Fees & Charges Miscellaneous Interest on Investments	\$169,026,175 1,777,452 2,295,301 204,000	
	Total Electric Fund Revenue		\$173,302,928
В.	Water Fund		
	Rates & Charges Fees & Charges Miscellaneous Interest on Investments	\$19,010,430 359,787 246,053 45,000	
	Total Water Fund Revenue		\$19,661,270
C.	Sewer Fund		
	Rates & Charges Fees & Charges Miscellaneous Interest on Investments	\$22,065,490 304,686 145,866 27,000	
	Total Sewer Fund Revenue		\$22,543,042
D.	Gas Fund		
	Rates & Charges Fees & Charges Miscellaneous Interest on Investments Appropriated Fund Balance	\$33,683,200 135,176 156,157 60,000 1,000,000	
	Total Gas Fund Revenue		\$35,034,533
	Total Revenues		\$250,541,773

Section II. Expenditures. The following amounts are hereby estimated for the Greenville Utilities Commission to be expended for managing, operating, improving, maintaining, and extending electric, water, sewer and gas utilities during the fiscal year beginning July 1, 2017 and ending on June 30, 2018, according to the following schedules:

Expenditures	Budget	
Electric Fund	\$173,302,928	
Water Fund	19,661,270	
Sewer Fund	22,543,042	
Gas Fund	35,034,533	

Total Expenditures

\$250,541,773

Section III. Capital Improvements. The following Capital Improvements anticipated revenues and project appropriations as listed below in this section are hereby adopted in the fiscal year beginning July 1, 2017.

(a) It is estimated that the following non-tax revenues and long term debt proceeds will be available to fund capital project expenditures that will begin in the fiscal year beginning July 1, 2017.

Capital Projects Revenues		<u>Budget</u>
Electric Fund - Long Term Debt Proceeds	\$2,500,000	
Sewer Fund - Long Term Debt Proceeds	6,780,000	
Gas Fund - Long Term Debt Proceeds	12,300,000	
Total Revenues		\$21,580,000

(b) The following amounts are hereby appropriated for capital projects that will begin during the fiscal year beginning July 1, 2017.

Capital Projects Expenditures		<u>Budget</u>
Electric System Expansion Project	\$2,500,000	
Southeast Area Sewer Extensions Project	2,500,000	
Sewer Outfall Rehabilitation Phase 4 Project	2,480,000	
Regional Pump Station Upgrades Project	1,800,000	
High-Pressure Multiple Gas Facilities Relocation Project	9,500,000	
NCDOT Southwest Bypass Relocations Project	1,500,000	
Firetower Road Widening Project	1,300,000	
Total Capital Projects Expenditures		\$21,580,000

#### Section IV: Amendments.

(a) Pursuant to General Statutes 159-15, this budget may be amended by submission of proposed changes to the City Council.

(b) Notwithstanding Subsection (a) above, the General Manager/CEO of Greenville Utilities Commission is authorized to transfer funds from one appropriation to another in an amount not to exceed \$100,000. Any such transfers shall be reported to the Greenville Utilities Commission and the City Council at their next regular meeting and shall be entered in the minutes.

(c) In case of emergency which threatens the lives, health, or safety of the public, the General Manager/CEO may authorize expenditures in an amount necessary to meet the emergency so long as such amount does not exceed the amount in contingency accounts and the expenditure is reported to the Greenville Utilities Commission as soon as possible, and appropriate budget amendments are submitted to the City Council, if necessary, at its next regular meeting.

(d) Capital Projects listed in section III may be amended on an individual project basis.

Section V: Appropriation. The capital project revenue and expenditure authorizations shall extend from year to year until each project is completed.

Section VI: Distribution. Copies of this ordinance shall be furnished to the General Manager/CEO and the Chief Financial Officer of the Greenville Utilities Commission, and the Director of Financial Services of the City of Greenville to be kept on file by them for their direction in the disbursement of funds.

Adopted this the 8th day of June, 2017.

Allen M. Thomas, Mayor

Attest:

Carol L. Barwick, City Clerk

#### PROPOSED FEE CHANGES FOR CITY OF GREENVILLE MANUAL OF FEES ALL DEPARTMENTS- SUMMARIZED BY FINANCIAL SERVICES

Doc# 1052694

Department/Division	FEE DESCRIPTION	ACCOUNT NUMBER	CURRENT	RECOMMENDED FEE	REVENUE INCREASE
STORMWATER					
	Storm Water Utility Fee for each equivalent rate unit (ERU) proposed to be raised by \$0.50/ERU	033-01-00-00-000-000-480034	\$4.85/ERU	\$5.35/ERU	\$554,112.00
SANITATION					
	Curbside Fee (Monthly)	032-01-00-00-000-000-476002	\$15.75	\$16.00	\$27,000.00
	Backyard Fee (Monthly)	032-01-00-00-000-000-476002	\$44.30	Service Eliminated	\$0.00
	Multi-family fee (Monthly)	032-01-00-00-000-000-476002	\$15.75	\$16.00	\$31,305.00
TOTAL FUND					\$612,417.00

### CITY OF GREENVILLE ADJUSTMENTS TO 2017-18 PROPOSED GENERAL FUND BUDGET AS DIRECTED BY CITY COUNCIL AT MAY 8, 2017 COUNCIL MEETING

#### CONTENTS:

Section	Page #
Motion Approved at May 8, 2017 Council Meeting	1.
Recreation & Parks Capital Projects Included in the 2017-18 Proposed Budget	1.
Parameters Used to Carry Out Motion	2.
Budget Adjustment Scenario Summary	3.
Summary of Adjustments to Eastside and Westside Park Projects	4.
Reconciliation of Adjustments to the 2017-18 Proposed Budget	5.

Motion Approved at May 8, 2017 Council Meeting

The following motion was approved by Council in reference to the 2017-18 PROPOSED BUDGET:

Direct staff to increase the street lighting budget by an additional \$100,000-\$150,000 and the road construction budget by an additional \$200,000-\$250,000; looking first to R&P capital projects, particularly Eastside Park, as a funding source.

Recreation & Parks Capital Projects Included in the 2017-18 Proposed Budget

*	Town Common	\$ 461,033
	Westside Park	190,000
	Eastside Park	140,000
*	Tar River Legacy Plan	 180,000
	Total	\$ 971,033

\* The following Recreation & Park projects are not being considered for budget adjustment:

	Reason
Town Common:	Identified as Council's #1 Priority
Tar River Legacy Plan:	Already reduced by \$139,000 to cover wage increase

Parameters Used to Carry Out Motion

Budget Increases:	
Street Lighting:	<ul> <li>Increase budget by \$100,000 (From \$100,000 to \$200,000)</li> </ul>
Street Improvements:	<ul> <li>Increase budget by \$200,000 (From \$2.0 Million to \$2.2 Million)</li> </ul>

#### Budget Adjustments to Offset Budget Increases:

R&P Capital Projects:	<ul> <li>\$120,000 budget adjustment (represents 40% of total budget adjustment)</li> </ul>
	<ul> <li>Eastside Park: 85% of R&amp;P adjustment allocated to Eastside (\$102,000)</li> <li>Westside Park: 15% of R&amp;P adjustment allocated to Westside (\$18,000)</li> </ul>
CDBG Fund Allocation:	<ul> <li>\$100,000 allocated to street lighting</li> </ul>
Routers/Switches:	- \$50,000 budget adjustment
Public Works Budgets:	- \$30,000 budget adjustment

#### Allocation of Budget Adjustments:

R&P Capital Project Reduction			
Eastside Park	\$ (102,000)	34.0%	(see note 1 and 2 below)
Westside Park	 (18,000)	6.0%	(see note 1 and 2 below)
Subtotal	 (120,000)	40.0%	(see note 1 below)
CDBG Fund Allocation	(100,000)	33.3%	
Routers/Switches Reduction	(50,000)	16.7%	
Public Works: Operations & Capital	 (30,000)	10.0%	
Total Budget Adjustments	\$ (300,000)	100.0%	

#### Notes:

(1) The largest percentage of the total budget adjustments is coming from R&P (40%)

(2) The Eastside park was looked to first within R&P with 85% of the R&P reduction coming from the Eastside and the remaining 15% from the Westside

### Budget Adjustment Scenario Summary

Budget Increases:		
Street Lighting	\$ 100,000	
Street Improvements	200,000	
Total Budget Increases	\$ 300,000	
Budget Adjustments:		
R&P Capital Project Reduction		
Eastside Park	\$ (102,000)	34.0%
Westside Park	(18,000)	6.0%
Subtotal	(120,000)	40.0%
CDBG Fund Allocation	(100,000)	33.3%
Routers/Switches Reduction	(50 <i>,</i> 000)	16.7%
Public Works: Operations & Capital	(30,000)	10.0%
Total Budget Adjustments	\$ (300,000)	100.0%
Balance	 -	

#### Note:

- The largest percentage of the total budget adjustment is coming from R&P (40%)

- The Eastside park was looked to first within R&P with 85% of the R&P reduction coming from the Eastside and the remaining 15% from the Westside

Eastside Park	\$ (102,000)	85.0%
Westside Park	(18,000)	15.0%
Total	\$ (120,000)	100.0%

		Eastside Park	Westside Park	 Total
FY2017-18 Budget Summary				
2017-18 Financial Plan	\$	150,000	\$ 200,000	\$ 350,000
Adjustment for Wage Increase Adjustment for Streets / Lighting		(10,000) (102,000)	(10,000) (18,000)	(20,000) (120,000)
Total Adjustments		(112,000)	(28,000)	 (140,000)
2017-18 Adjusted Budget	\$	38,000	\$ 172,000	\$ 210,000
Biennial Budget Summary	_			
2016-17 Current Year Budget 2017-18 Adjusted Budget	\$	150,000 38,000	\$ 300,000 172,000	450,000 210,000
Total Biennial Budget Original Biennial Budget		188,000 300,000	472,000 500,000	660,000 800,000
Budget Reduction	\$	(112,000)	\$ (28,000)	\$ (140,000)
Percentage Reduction		-37.3%	-5.6%	-17.5%

### Sumary of Adjustments to Eastside & Westside Park Projects

Note:

- City Council has approved the purchase of land for the Westside Park and the City is currently moving forward with acquisition.

### Reconciliation of Adjustments to 2017-18 Proposed Budget

		2017-18 Proposed Budget	Increase Streets & Lights		kP Capital Budget justments		Other Budget justments	2017-18 Adjusted Budget	
Revenue				0	 				
Property Tax	\$	32,750,000	\$	-	\$ -	\$	-	\$ 32,750,000	
Sales Tax		18,823,000		-	-		-	18,823,000	
Utility Franchise Tax		7,102,077		-	-		-	7,102,077	
GUC Transfer In		6,651,919		-	-		-	6,651,919	
Powell Bill		2,220,065		-	-		-	2,220,065	
Rescue Fees		3,127,484		-	-		-	3,127,484	
Investment Earnings		500,000		-	-		-	500,000	
Motor Vehicle Fees		1,503,457		-	-		-	1,503,457	
Inspections		950,000		-	-		-	950,000	
Recreation		1,999,487		-	-	-		1,999,487	
All Other Revenues		5,107,966		-	-		100,000	5,207,966	
Appropriated Fund Balanc	(	1,178,344		-	-		-	1,178,344	
Total Revenue	\$	81,913,799	\$		\$ _	\$	100,000	\$ 82,013,799	
Expense									
Personnel	\$	53,265,688	\$	-	\$ -	\$	-	\$ 53,265,688	
Operating		17,505,441		-	-		(15,000)	17,490,441	
Capital		5,727,631		100,000	(120,000)	) (65,000)		5,642,631	
Transfers		6,874,558	200,000		-	-		7,074,558	
Indirect Cost		(1,459,519)	-		-	-		(1,459,519)	
Total Expense	\$	81,913,799	\$	300,000	\$ (120,000)	\$	(80,000)	\$ 82,013,799	
Balance	\$		\$	(300,000)	\$ 120,000	\$	180,000	\$ -	

## FY 2017-18 Proposed Budget

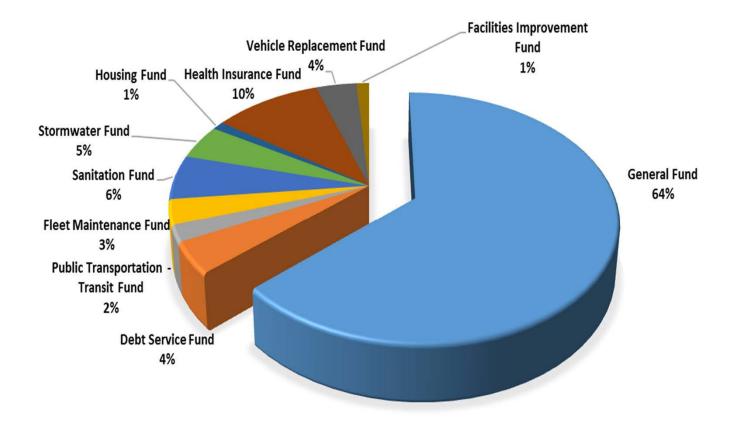


Find yourself in good company®

## Budget Comparison City Managed Funds

#### CITY OF GREENVILLE BUDGET COMPARISON OF CITY MANAGED FUNDS FOR FISCAL YEAR 2018

		2015	2016			2017		2018	%	
Fund	Actual		Actual			Budget	Proposed		Change	
General Fund	\$	77,407,669	\$	78,092,981	\$	82,640,550	\$	82,013,799	-0.8%	
Debt Service Fund		4,749,894		10,991,661		5,433,438		5,448,934	0.3%	
Public Transportation - Transit Fund		4,157,308		2,638,981		2,530,012		2,858,391	13.0%	
Fleet Maintenance Fund		3,575,629		4,058,800		4,240,378		4,337,071	2.3%	
Sanitation Fund		7,571,736		7,460,008		7,647,951		7,619,286	-0.4%	
Stormwater Fund		4,522,239		4,905,213		5,850,219		5,928,998	1.3%	
Housing Fund		1,690,458		1,251,636		1,416,027		1,424,149	0.6%	
Health Insurance Fund		12,336,663		12,233,779		12,785,572		13,135,690	2.7%	
Vehicle Replacement Fund		2,854,810		2,161,930		5,066,743		4,934,770	-2.6%	
Facilities Improvement Fund		1,545,434		1,579,180		1,590,000		1,542,000	-3.0%	
Capital Reserve Fund		43,370		1,447,851		2,083,419		-	<u>-100.0%</u>	
Total	\$	120,455,210	\$	126,822,020	\$	131,284,309	\$	129,243,088	<u>-1.6%</u>	



## FY 2017-18 Proposed Budget



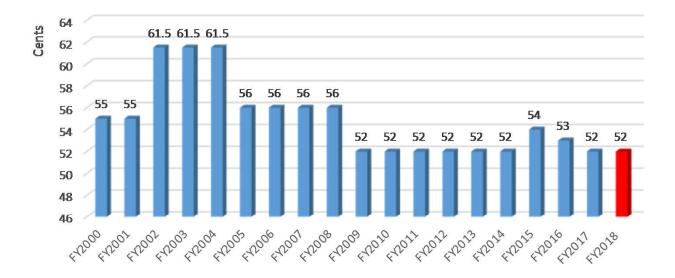
Find yourself in good company®

## General Fund Budget Summary

## **General Fund**

The General Fund is established to account for the revenues and expenditures in operating the general functions of a nonproprietary nature. This fund receives ad valorem tax revenues, state shared revenues, licenses, permits, and fees. The major operating activities include general government, police, fire, public works, recreation and parks, and other governmental service functions.

#### CITY OF GREENVILLE AD VALOREM PROPERTY TAX RATE FOR FISCAL YEAR 2018

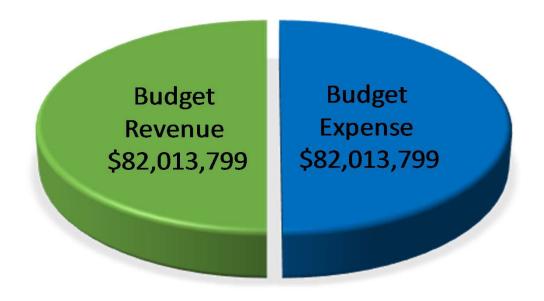


#### CITY OF GREENVILLE SUMMARY OF BUDGET PROPOSAL FOR GENERAL FUND FOR FISCAL YEAR 2018

2017-18 Budget Plan	\$81,950,799
Budget Adjustment	63,000
2017-18 Proposed Budget	\$82,013,799

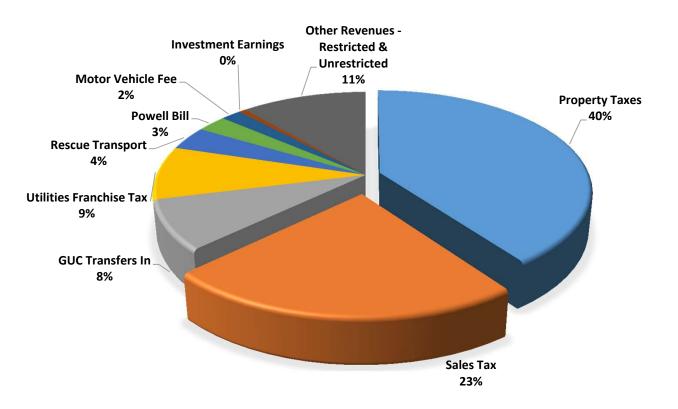
% Increase

0.08%



#### CITY OF GREENVILLE BUDGET PROPOSAL FOR GENERAL FUND REVENUES FOR FISCAL YEAR 2018

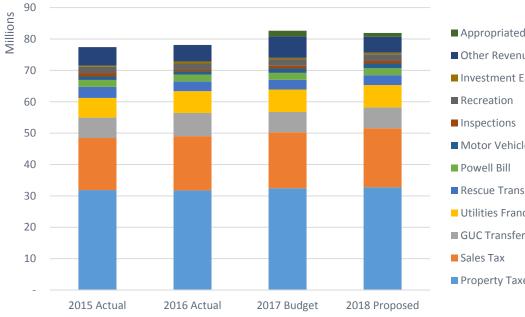
		2015 20				2017		2018
		Actual		Actual		Budget		Proposed
	٠	04 000 474	<b>^</b>	04 700 405	٠	00 444 005	٠	00 750 000
Property Taxes	\$	31,860,174	\$	31,760,125	\$	32,444,935	\$	32,750,000
Sales Tax		16,588,706		17,289,708		17,831,023		18,823,000
GUC Transfers In		6,505,044		7,383,935		6,459,112		6,651,919
Utilities Franchise Tax		6,282,750		6,949,180		7,158,899		7,102,077
Rescue Transport		3,499,651		3,033,907		3,096,519		3,127,484
Powell Bill		2,235,741		2,220,065		2,220,065		2,220,065
Motor Vehicle Fee		1,096,015		1,015,680		1,383,674		1,503,457
Inspections		1,084,774		658,573		916,402		950,000
Recreation		2,007,186		1,864,639		1,979,690		1,999,487
Investment Earnings		363,857		683,778		500,000		500,000
Other Revenues - Restricted & Unrestricted		5,883,771		5,233,391		6,854,237		5,207,966
Appropriated Fund Balance								
General Fund		-		-		1,078,808		465,766
Powell Bill		-		-		717,186		712,578
Subtotal	\$	77,407,669	\$	78,092,981	\$	82,640,550	\$	82,013,799



BUDGET	PROPOSAL	OF GREEN	AL F		JES			
	FOR	FISCAL YEAF	R 201					
		2015 Actual		2016 Actual		2017 Budget		2018 Proposed
Unrestricted Intergovernmental								
Property Taxes								
Current Year Taxes	\$	28,938,765	\$	28,842,926	\$	29,694,435	\$	29,944,490
Motor Vehicle Taxes		2,884,760		2,994,670		2,907,541		2,965,692
Prior Years Taxes		281,964		204,359		146,159		149,082
Tax Penalties & Interest		220,768		172,176		183,784		187,460
Tax Discounts		(316,067)		(409,232)		(404,197)		(412,281
Tax Refunds		(150,016)		(44,774)		(82,787)		(84,443
Subtotal	\$	31,860,174	\$	31,760,125	\$	32,444,935	\$	32,750,000
Other Unrestricted Intergovernmental	<u>+</u>		<u>+</u>	01,100,120	<u>+</u>	0_,,0000	<u>+</u>	
Sales Taxes		16,588,706		17,289,708		17,831,023		18,823,000
Rental Vehicle - Gross Receipts		127,304		142,723		130,763		133,378
Video Program & Supplemental PEG		908,091		871,962		914,621		923,767
Motor Vehicle Fee		1,096,015		1,015,680		1,383,674		1,503,457
Payment in Lieu of Taxes		51,075		46,584		51,075		51,075
State Fire Protection		380,431		386,926		390,000		390,000
Utilities Franchise Tax		6,282,750		6,949,180		7,158,899		7,102,077
Wine & Beer		416,085		390,180		432,937		437,266
Subtotal	\$	25,850,457	\$	27,092,943	\$	28,292,992	\$	29,364,020
Restricted Intergovernmental	<u>Ψ</u>	20,000,101	<u>Ψ</u>	21,002,010	Ψ	20,202,002	<u>Ψ</u>	20,001,020
Traffic Control Lights Maintenance		290,776		(78,869)		157,000		157,000
Street Sweeper Agreement		50,070		(70,003) 25,035		25,035		25,035
Reimbursable Agreements		50,070		20,000		503,000		20,000
Federal Forfeiture Money		69,237		_		505,000		-
Powell Bill State Allocation		2,235,741		2,220,065		2,220,065		2,220,065
Special State/Federal/Local Grants		32,698		2,220,005		2,220,005		2,220,003
Controlled Substance Tax		32,090		- 34,173		13,100		13,100
Police Department Grants		313		54,175		-		-
				-		-		-
Task Force Overtime Reimbursement Section 104 F Planning Grant MPO		25,044 160,358		- 91,763		- 225,280		- 225,280
Recreation & Parks Donations - Restricted						223,200		220,200
Subtotal	\$	90,703 2,985,684	\$	72,837 2,365,004	\$	3,143,566	\$	2,640,566
	φ	2,900,004	φ	2,303,004	φ	3,143,300	φ	2,040,000
Licenses, Permits & Fees		704.040		00				
Privilege Licenses		724,810		23		-		-
Inspection Division Permits		1,084,774		658,573		916,402		950,000
Planning Fees		102,943		135,975		109,625		110,721
Recreation Department Activity Fees		2,007,186		1,864,639		1,979,690		1,999,487
Police Fees		1,243,985		1,344,499		1,205,625		1,229,621
Engineering Fees		14,973		29,981		14,386		14,508
Fire / Rescue Fees	-	229,511	-	202,061		207,955	_	208,455
Subtotal	\$	5,408,182	\$	4,235,751	\$	4,433,683	\$	4,512,792

#### **CITY OF GREENVILLE BUDGET PROPOSAL FOR GENERAL FUND REVENUES** FOR FISCAL YEAR 2018

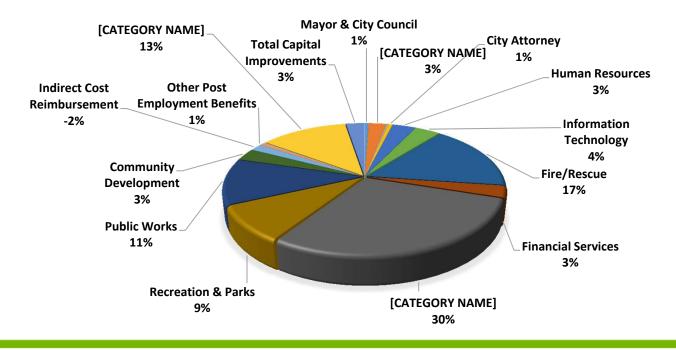
	2015	2016	2017	2018
_	Actual	Actual	 Budget	 Proposed
Sales & Services				
Rescue Service Transport	3,499,651	3,033,907	3,096,519	3,127,484
Leased Parking & Meters	171,459	186,697	178,386	178,386
Parking Violations	188,324	297,783	200,000	216,363
Other Sales & Services	 482,884	 361,545	 343,328	 -
Subtotal	\$ 4,342,318	\$ 3,879,932	\$ 3,818,233	\$ 3,522,233
Other Revenues				
Donations	8,121	-	-	-
Sale of Property	7,139	70,435	1,525,758	26,016
Other Revenue	 18,822	 179,279	 226,277	 767,909
Subtotal	\$ 34,082	\$ 249,714	\$ 1,752,035	\$ 793,925
Investment Earnings				
Investment Earnings	\$ 363,857	\$ 683,778	\$ 500,000	\$ 500,000
Other Financing Sources				
Transfer in GUC	6,505,044	7,383,935	6,459,112	6,651,919
Transfer from Capital Reserve	-	50,000	-	-
Transfer from Housing	-	-	-	100,000
Transfer from Sanitation	-	58,942	-	-
Other Transfers	57,871	332,857	-	-
Appropriated Fund Balance - General Fund	-	-	1,078,808	465,766
Appropriated Fund Balance - Powell Bill	 -	 -	 717,186	 712,578
Subtotal	\$ 6,562,915	\$ 7,825,734	\$ 8,255,106	\$ 7,930,263
Total Revenues not including Other Financing Sources	 70,844,754	 70,267,247	 74,385,444	 74,083,536
Total Revenues including Other Financing Sources	\$ 77,407,669	\$ 78,092,981	\$ 82,640,550	\$ 82,013,799



- Appropriated Fund Balance Other Revenues - Restricted & Unrestricted
- Investment Earnings
- Motor Vehicle Fee
- Rescue Transport
- Utilities Franchise Tax
- GUC Transfers In
- Property Taxes

#### CITY OF GREENVILLE BUDGET PROPOSAL FOR GENERAL FUND EXPENDITURES FOR FISCAL YEAR 2018

	2015 2016 Actual Actual		2017 Budget	2018 Proposed		
Mayor & City Council	\$ 363,076	\$	399,017	\$ 378,265	\$	457,998
City Manager	1,060,062		1,257,272	2,181,371		2,077,618
City Clerk	261,408		232,546	244,879		265,083
City Attorney	456,107		468,044	455,059		460,767
Human Resources	2,412,518		3,607,855	2,796,037		2,790,698
Information Technology	2,909,254		3,263,760	2,963,382		2,993,452
Fire/Rescue	12,839,310		13,630,366	13,568,513		14,023,486
Financial Services	2,454,669		2,490,011	2,487,958		2,428,481
Police	22,575,236		23,551,071	23,087,392		24,750,354
Recreation & Parks	7,400,170		7,644,946	7,572,763		7,573,949
Public Works	7,924,225		8,471,925	9,470,961		9,671,950
Community Development	 2,466,066		2,624,262	 2,661,558		2,562,292
Total by Department	\$ 63,122,101	\$	67,641,075	\$ 67,868,138	\$	70,056,129
Indirect Cost Reimbursement	\$ (1,284,768)	\$	(1,390,869)	\$ (1,432,859)	\$	(1,459,519)
Other Post Employment Benefits	400,000		450,000	500,000		500,000
Contingency	 -		-	 150,000		200,000
Total Expenses by Department	\$ 62,237,333	\$	66,700,205	\$ 67,085,279	\$	69,296,610
Transfers to Other Funds	\$ 11,408,692	\$	11,116,896	\$ 11,582,013	\$	10,616,558
Total Capital Improvements	 2,596,181		78,419	 3,973,258		2,100,631
Total General Fund	\$ 76,242,206	\$	77,895,520	\$ 82,640,550	\$	82,013,799

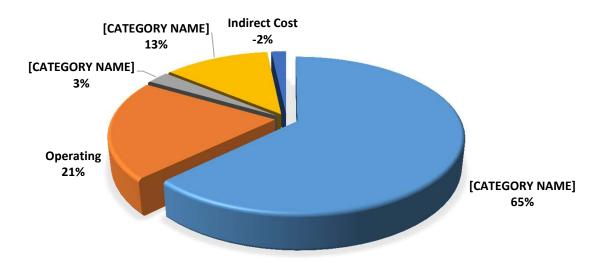


#### CITY OF GREENVILLE BUDGET PROPOSAL FOR GENERAL FUND EXPENDITURES FOR FISCAL YEAR 2018

	2015	2016	2017	2018
	 Actual	 Actual	 Budget	 Proposed
Personnel				
Regular Salaries	31,341,269	32,322,096	33,699,614	35,258,772
Overtime Salaries	1,000,421	1,229,450	1,165,338	1,456,762
Off-Duty	413,046	369,374	237,838	237,838
Allowances	459,223	366,982	467,940	459,540
FICA	2,419,415	2,500,280	2,355,312	2,703,818
Retirement	2,235,190	2,229,691	2,243,874	2,732,279
Health Insurance	7,940,242	8,113,249	8,946,371	8,691,174
Group Life Insurance	72,915	93,162	116,118	140,398
Workers Compensation	663,609	630,099	656,068	559,512
Education/Training Assistance	28,087	52,549	17,100	30,000
401K Program	817,076	837,572	811,488	903,386
Other Personnel Expense	128,210	102,344	179,895	92,209
Total Personnel	\$ 47,518,703	\$ 48,846,846	\$ 50,896,956	\$ 53,265,688
Operating				
Contracted Services	3,168,977	3,661,916	3,787,361	3,760,647
Supplies & Equipment	3,838,932	4,137,821	3,417,302	3,314,310
Utilities/Fuel	3,103,161	2,984,295	3,351,600	3,285,729
Maintenance	1,263,631	1,247,705	1,451,609	1,493,001
Fleet Expense	1,539,797	1,688,938	1,966,140	1,960,170
Technology	913,622	1,181,658	1,265,057	1,271,348
Liability Insurance	1,025,774	1,533,970	811,000	811,000
Other Post-Employment Benefits	400,000	450,000	500,000	500,000
Travel & Training	338,264	318,879	386,034	378,245
Contingency	-	-	150,000	200,000
Elections	-	63,362	-	-
Other Expense	411,240	300,172	497,061	515,991
Total Operating	\$ 16,003,398	\$ 17,568,717	\$ 17,583,164	\$ 17,490,441
Capital Outlay / Capital Improvements	 2,596,181	 1,753,930	 4,011,276	 2,100,631
Total Capital	\$ 2,596,181	\$ 1,753,930	\$ 4,011,276	\$ 2,100,631

#### CITY OF GREENVILLE BUDGET PROPOSAL FOR GENERAL FUND EXPENDITURES FOR FISCAL YEAR 2018

	2015		2016	2017	2018
	Actual		Actual	 Budget	 Proposed
Transfers					
Facilities Improvement Fund	1,545,434		1,579,180	1,590,000	1,542,000
Street Improvement Program	2,650,000		1,138,000	1,700,000	2,200,000
Debt Service Fund	4,113,477		4,281,286	4,737,002	4,737,002
Sheppard Memorial Library	1,248,774		1,162,192	1,197,058	1,232,969
Housing Division	211,327		235,561	292,684	300,806
Transit Fund	711,443		712,963	565,269	603,781
Capital Reserve Fund	43,369		1,447,301	460,000	-
Imperial Site Project Fund	-		-	1,040,000	-
South Greenville Project	200,000		81,000	-	-
FEMA - Hurricane Irene	180,592		-	-	-
COPS Law Enforcement	262,968		-	-	-
Other Transfers	241,308		479,412	-	-
Total Transfers	\$ 11,408,692	\$	11,116,896	\$ 11,582,013	\$ 10,616,558
Indirect Cost Reimbursement	(1,284,768	)	(1,390,869)	(1,432,859)	(1,459,519)
Total Expenditures	\$ 76,242,206	\$	77,895,520	\$ 82,640,550	\$ 82,013,799





Find yourself in good company®

## Other Fund Budget Summaries

## **Other Funds**

This section will include the revenues and expenses for the following funds:

- Debt Service Fund
- Public Transportation
- Fleet Maintenance
- Sanitation
- Stormwater
- Housing
- Health Insurance
- Vehicle Replacement
- Facilities Improvement
- Capital Reserve



Find yourself in good company®

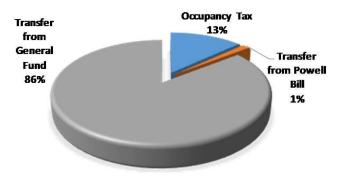
# Debt Service Fund Budget Summary

### **Debt Service Fund**

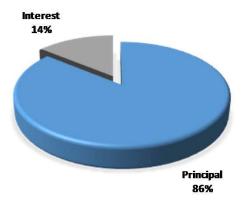
The Debt Service Fund accounts for the payment of the City's debt. When payments are due, the General Fund transfers the needed funds into this fund for payment.

	DEE	Y OF GREEN 3T SERVICE FISCAL YEA	FUN	D		
		2015 Actual		2016 Actual	 2017 Budget	 2018 Proposed
Revenues:						
Occupancy Tax	\$	636,088	\$	520,822	\$ 696,436	\$ 711,932
Transfer from Powell Bill		66,107		49,845	68,677	73,299
Transfer from General Fund		4,047,370		4,231,441	4,668,325	4,663,703
Bond Proceeds		-		6,185,392	-	-
Investment Earnings		329		4,161	 -	 -
Total	<u>\$</u>	4,749,894	\$	10,991,661	\$ 5,433,438	\$ 5,448,934
Expenses:						
Principal	\$	3,766,065	\$	3,808,442	\$ 4,606,181	\$ 4,682,088
Interest		1,024,261		815,107	827,257	766,846
Closing Costs		-		6,248,200	-	-
Transfer to South Greenville Center		-		102,500	-	-
Other		9,671		56,050	 	 -
Total	\$	4,799,997	\$	11,030,298	\$ 5,433,438	\$ 5,448,934

#### **DEBT SERVICE REVENUES**



#### **DEBT SERVICE EXPENSES**





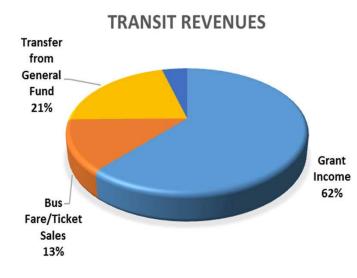
Find yourself in good company®

## Public Transportation Budget Summary

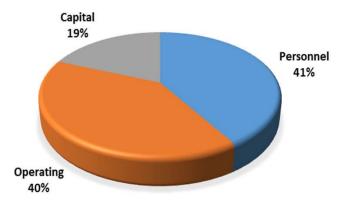
### **Public Transportation Fund**

Planning activities remain approximately the same and are reimbursed at 80% from Federal funds. Federal operating funding remains at 50% of the total. Capital items and ADA service and preventative maintenance items requested are reimbursable at 80% Federal share.

#### **CITY OF GREENVILLE PUBLIC TRANSPORTATION FUND** FOR FISCAL YEAR 2018 2015 2016 2017 2018 Actual Actual **Budget** Proposed **Revenues:** Grant Income \$ 3,043,669 \$ 1,642,200 \$ 1,584,729 \$ 1,757,197 Bus Fare/Ticket Sales 319,129 281,058 380,014 380,014 2,759 Other Revenues 83,067 Transfer from General Fund 711,443 712,963 565,269 603,781 Appropriated Fund Balance 117,399 -Total 4,157,308 2,638,981 2,530,012 2,858,391 \$ \$ \$ \$ Expenses: Personnel \$ 1,114,361 \$ 1,114,245 \$ 1,099,591 \$ 1,177,241 Operating 797,856 1,087,378 1,013,309 1,141,561 347,945 Capital 2,071,804 417,112 539,589 Other (419,782)\_ \_ Total \$ 3,984,021 \$ 2,129,787 \$ 2,530,012 \$ 2,858,391



#### **TRANSIT EXPENSES**





Find yourself in good company®

## Fleet Maintenance Budget Summary

### **Fleet Maintenance**

The Fleet Maintenance Fund has been established as an internal service fund to account for charge-backs to the respective departments of the City for labor, fuel, and parts for items needed to maintain City vehicles. The creation of this fund will assist the City in more accurately reflecting the true costs of the vehicle maintenance by department.

#### **CITY OF GREENVILLE** FLEET MAINTENANCE FUND FOR FISCAL YEAR 2018

		2015 Actual		2016 Actual		2017 Budget		2018 Proposed
Revenues:								
Fuel Markup	\$	1,095,091	\$	935,828	\$	1,169,099	\$	1,222,336
Labor Fees		939,388		1,261,071		1,142,540		1,136,773
Parts Markup		1,093,418		1,208,087		1,434,129		1,471,233
Commercial Labor Markup		438,418		613,651		484,925		496,796
Other		9,314		40,163		9,685		9,933
Total	<u>\$</u>	3,575,629	\$	4,058,800	\$	4,240,378	\$	4,337,071
Expenses:								
Personnel	\$	1,397,377	\$	1,364,193	\$	1,408,128	\$	1,466,383
Operating		2,677,115		2,585,079		2,832,250		2,870,688
Capital		-		-		-		-
Transfer to General Fund		-		8,487		-		-
Other		-	_	(19,344)		-	_	-
Total	\$	4,074,492	\$	3,938,415	\$	4,240,378	\$	4,337,071

**FLEET MAINTENANCE REVENUES** 

Commercial

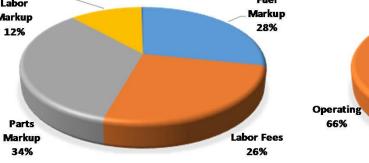
Labor

Markup

12%

34%





Personnel 34%

FLEET MAINTENANCE EXPENSES



Find yourself in good company®

# Sanitation Fund Budget Summary

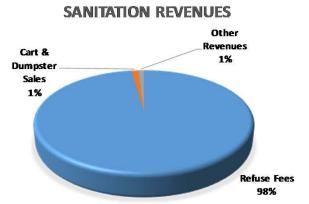
### **Sanitation Fund**

The Sanitation Fund is established to account for the user charges, fees, and all operating costs associated with the operation of the Sanitation Division operated through the Public Works Department of the City. The Sanitation Division offers comprehensive solid waste services such as garbage, recyclable, bulky trash, leaf collection, as well as mosquito and rodent control. A rate increase of \$0.25/per month is proposed for the next year as to move forward with the elimination of backyard service and to make the service self-supporting.

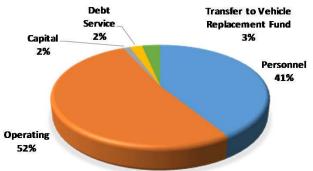
	Back Yard Rates				[		Curbside	Rat	tes		
	Monthly Rate			Change		Change		Mon	thly Rate	C	hange
2015 Actual	\$	43.55	\$	1.25	-	\$	14.50	\$	1.25		
2016 Actual		44.30		0.75			15.25		0.75		
2017 Actual		44.30		-			15.75		0.50		
2018 Projected		-		-			16.00		0.25		
2019 Projected		-		-			16.25		0.25		
2020 Projected		-		-			16.50		0.25		

#### Scheduled Changes in Monthly Rates

	SANITA	GREENVIL TION FUN AL YEAR 2	D			
		2015 Actual		2016 Actual	 2017 Budget	 2018 Proposed
Revenues:						
Refuse Fees	\$	7,015,305	\$	7,307,613	\$ 7,481,586	\$ 7,449,600
Cart & Dumpster Sales		91,196		66,866	93,020	94,880
Other Revenues		105,235		85,529	73,345	74,806
Transfer from General Fund		-		-	-	-
Bond Proceeds		360,000		-	 -	 -
Total	\$	7,571,736	\$	7,460,008	\$ 7,647,951	\$ 7,619,286
Expenses:						
Personnel	\$	3,178,689	\$	2,951,139	\$ 2,950,369	\$ 3,135,859
Operating		3,239,932		2,885,696	4,076,855	3,963,668
Capital		608,034		326,401	200,000	101,606
Debt Service		57,991		58,942	170,727	168,153
Contra Expense		-		(48,359)	-	-
Transfer to Vehicle Replacement Fund		-		-	 250,000	 250,000
Total	\$	7,084,646	\$	6,173,819	\$ 7,647,951	\$ 7,619,286



#### **SANITATION EXPENSES**





Find yourself in good company®

# Stormwater Fund Budget Summary

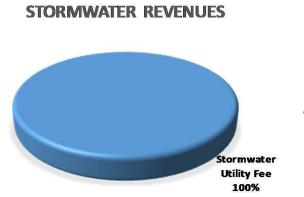
#### **Stormwater Fund**

The Stormwater Utility Fund is an enterprise fund established to implement the City's Stormwater Management Program. Revenue for this program is generated through a Stormwater fee paid by citizens owning improved property with buildings, parking lots, driveways, etc. The Stormwater Management implemented through the Public Program Works is Department's Engineering and Street Maintenance Divisions. It is directed at compliance with Federal and State environmental regulations through the implementation of local development regulations, capital improvements, and storm drain maintenance. A fee increase of \$0.50/ERU is proposed for the next year so as to move forward with the Watershed Master Plan and complete various other projects of high priority.

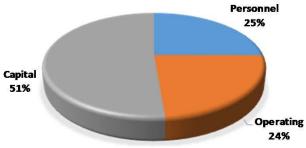
#### **Scheduled Changes in Monthly Rates**

	Mon	thly Rate	Change
2015 Actual	\$	3.85	\$ 0.50
2016 Actual		4.35	0.50
2017 Actual		4.85	0.50
2018 Projected		5.35	0.50
2019 Projected		5.35	-
2020 Projected		5.35	-

	STORM	GREENVIL VATER FUN AL YEAR 2						
		2015 Actual		2016 Actual		2017 Budget		2018 Proposed
Revenues:								
Stormwater Utility Fee	\$	4,354,309	\$	4,932,955	\$	5,374,886	\$	5,928,998
Other Revenues		167,930		(28,221)		-		-
Transfer from Other Funds		-		479		-		-
Appropriated Fund Balance		-		-		475,333		-
Total	<u>\$</u>	4,522,239	\$	4,905,213	\$	5,850,219	\$	5,928,998
Expenses:								
Personnel	\$	1,261,563	\$	1,268,564	\$	1,427,041	\$	1,487,637
Operating		1,333,290		757,434		1,423,178		1,398,361
Capital		3,112,364		209,153		3,000,000		3,043,000
Other Expenses		-		(115,352)		-		-
Transfer Out		257,515		406,056		-		-
Total	\$	5,964,732	\$	2,525,855	\$	5,850,219	\$	5,928,998



**STORMWATER EXPENSES** 





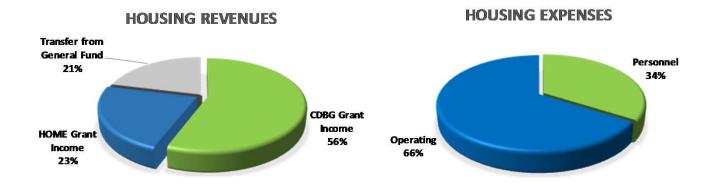
Find yourself in good company®

# Housing Fund Budget Summary

## **Housing Fund**

The Housing Division administers US Department of Housing and Urban Development Community Development Block Grant Funds and Local Bond Funds. The funds are used to develop programs to serve low and moderate-income To this end, this fund is responsible for households. monitoring programs for compliance with local, state, and federal program standards. This fund also provides housing rehabilitation assistance to owner occupants, assistance to nonprofit agencies, down-payment assistance to homebuyers, acquisition and demolition of substandard structures, and program administrative funding.

	HOUS	GREENVIL ING FUND AL YEAR 2						
	2015 Actual		2016 Actual		2017 Budget		2018 Proposed	
Revenues:								
CDBG Grant Income	\$	1,006,478	\$	684,002	\$	796,296	\$	796,296
HOM E Grant Income		446,867		332,073		327,047		327,047
Program Income		25,786		-		-		-
Transfer from General Fund		211,327		235,561		292,684		300,806
Total	<u>\$</u>	1,690,458	\$	1,251,636	\$	1,416,027	\$	1,424,149
Expenses:								
Personnel	\$	285,248	\$	261,773	\$	463,182	\$	485,655
Operating		1,383,869		957,880		952,845		938,494
Capital		-		29,987		-		-
Transfer Out		-		9,960		-		-
Total	\$	1,669,117	\$	1,259,601	\$	1,416,027	\$	1,424,149





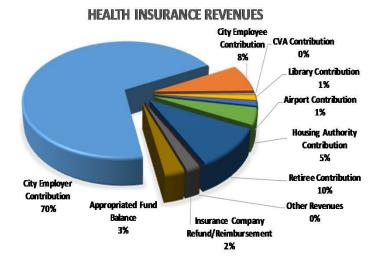
Find yourself in good company®

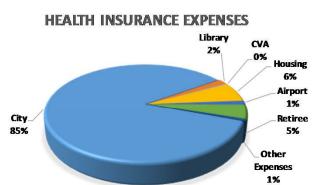
## Health Fund Budget Summary

## **Health Fund**

The Health Fund is used to account for the administration of the City's health insurance program.

	HEAI	GREENVIL LTH FUND							
	FOR FISC	AL YEAR 2	2018						
	2015			2016		2017		2018	
	Actual		Actual		Budget		Proposed		
Revenues:									
City Employer Contribution	\$	8,394,660	\$	7,878,601	\$	8,837,053	\$	9,197,718	
City Employee Contribution		1,624,498		1,619,812		1,245,311		991,464	
CVA Contribution		45,988		47,936		48,670		51,713	
Library Contribution		177,134		166,147		176,895		182,536	
Airport Contribution		158,947		157,489		168,179		173,411	
Housing Authority Contribution		597,920		581,240		581,284		599,541	
Retiree Contribution		1,094,678		1,401,474		1,311,058		1,349,309	
Other Revenues		86		94		4,246		4,246	
Insurance Company Refund/Reimbursement		242,752		380,987		240,000		240,000	
Appropriated Fund Balance		-		-		172,876		345,752	
Total	\$	12,336,663	\$	12,233,779	\$	12,785,572	\$	13,135,690	
Expenses:									
City	\$	9,854,263	\$	10,548,236	\$	10,851,187	\$	11,137,330	
Library		186,670		184,658		209,203		216,313	
CVA		38,511		49,495		52,814		54,611	
Housing		782,673		804,968		812,915		841,305	
Airport		156,146		159,164		177,167		183,234	
Retiree		563,766		426,888		592,286		612,897	
Other Expenses		56,819		-		90,000		90,000	
Total	\$	11,638,848	\$	12,173,410	\$	12,785,572	\$	13,135,690	







Find yourself in good company®

## Vehicle Replacement Fund Budget Summary

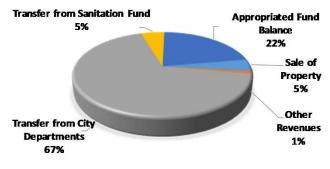
### **Vehicle Replacement Fund**

The Vehicle Replacement Fund accounts for monies to fund the City's capital budget, for the replacement of vehicles. All vehicles/equipment maintained by the Fleet Maintenance Division of the Public Works Department are considered under this fund. This fund minimizes fluctuations in the annual budget for vehicle expenditures and establishes a manageable replacement cycle.

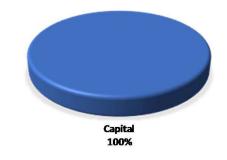
#### CITY OF GREENVILLE VEHICLE REPLACEMENT FUND FOR FISCAL YEAR 2018

	 2015 Actual		2016 Actual		2017 Budget		2018 Proposed
Revenues:							
Sale of Property	\$ 219,488	\$	63,819	\$	223,000	\$	227,460
Other Revenues	-		-		50,000		51,000
Transfer from City Departments	2,635,322		2,098,112		3,176,826		3,328,636
Transfer from Sanitation Fund	-		-		250,000		250,000
Appropriated Fund Balance	 		-		1,366,917		1,077,674
Total	\$ 2,854,810	\$	2,161,930	\$	5,066,743	\$	4,934,770
Expenses:							
Operating	\$ -	\$	1,782,721	\$	-	\$	-
Capital	3,334,759		4,320,146		5,066,743		4,934,770
Contra Expense	 -		(3,483,687)		-		-
Total	\$ 3,334,759	\$	2,619,180	\$	5,066,743	\$	4,934,770

#### **VEHICLE REPLACEMENT REVENUES**



#### **VEHICLE REPLACEMENT EXPENSES**





Find yourself in good company®

## Facilities Improvement Fund Budget Summary

### **Facilities Improvement Fund**

The Facilities Improvement Fund accounts for monies to fund deferred maintenance projects as outlined in the City's 10 Year Facilities Improvement Plan. The projects funded include facility operations projects that are overseen by the Public Works department as well as Parks and Recreation improvement projects that are overseen by the Parks and Recreation department. The fund was created back in fiscal year 2014-15 through a \$0.01 increase in the ad valorem property tax rate. The fund receives funding through transfers from the General Fund in an amount needed to fund the annual budgeted projects.

#### **CITY OF GREENVILLE** FACILITIES IMPROVEMENT FUND FOR FISCAL YEAR 2018 2015 2016 2017 2018 Actual Actual **Budget** Proposed **Revenues:** Transfer from General Fund 1,545,434 \$ \$ 1,579,180 \$ 1,590,000 \$ 1,542,000 \$ Total \$ \$ \$ 1,545,434 1,579,180 1,590,000 1,542,000 Expenses: \$ \$ 40,734 \$ Depreciation \$ ---Capital/Capital Improvements 577,498 752,770 1,590,000 1,542,000 Contra Expense (441,254) Total 752,770 \$ 176,979 \$ 1,590,000 \$ 1,542,000 \$

#### FACILITIES IMPROVEMENT REVENUES



#### FACILITIES IMPROVEMENT EXPENSES



## FY 2017-18 Proposed Budget



Find yourself in good company®

# Capital Reserve Fund Budget Summary

# **Capital Reserve Fund**

Capital Reserve Fund is a fund established to set aside and appropriate current funding to future capital projects. Routinely, the Council has transferred unassigned fund balance from the General Fund above the 14% Fund Balance policy into the Capital Reserve Fund to fund specifically identified projects as approved by Council. Currently, the Capital Reserve Fund contains funding appropriated to land banking for future park sites as well as funding for the Dickinson Sidewalk Project.

#### CITY OF GREENVILLE CAPITAL RESERVE FUND FOR FISCAL YEAR 2018

		2015 Actual		2016 Actual		2017 Budget		018 posed
Revenues:								
Investment Earnings	\$	-	\$	550	\$	-	\$	-
Transfers from General Fund		43,370		1,447,301		460,000		-
Transfers from Convention Center		-		-		-		-
Appropriated Fund Balance		-		-		1,623,419		-
Total	\$	43,370	\$	1,447,851	\$	2,083,419	\$	
Expenses:	•	40.070	•		•		•	
Increase in Reserve	\$	43,370	\$	-	\$	-	\$	-
Transfer to Capital Project Fund		-		-		2,083,419		-
Transfer to General Fund		-		50,000		-		-
Total	\$	43,370	\$	50,000	\$	2,083,419	\$	-



## City of Greenville, North Carolina

Meeting Date: 6/5/2017 Time: 6:00 PM

Presentations by Boards and Commissions:			
a. Neighborhood Advisory Board			
The Neighborhood Advisory Board is scheduled to make their annual presentation to City Council at the June 5, 2017 meeting.			
No direct cost.			
Hear the presentation from the Neighborhood Advisory Board.			

Viewing Attachments Requires Adobe Acrobat. Click here to download.

Attachments / click to download



## City of Greenville, North Carolina

Meeting Date: 6/5/2017 Time: 6:00 PM

<u>Title of Item:</u>	East Carolina University Campus Law Enforcement Agency Extended Jurisdiction Agreement and Cooperation Agreements for Mutual Assistance with East Carolina University Police Department
<u>Explanation:</u>	Abstract: The City of Greenville Police Department and the ECU Police Department have been discussing cooperative measures which will (1) provide extended jurisdiction and designated authority to the ECU Police to include the area within the City's corporate limits and (2) have ECU Police provide four loaned police officers to the City Police in the Center City area. In order to accomplish this, three agreements are required. The purpose of these three agreements is to enhance overall law enforcement capabilities, response effectiveness and efficiency, and to provide a highly visible law enforcement presence in the Center City Area.
	<b>Explanation:</b> The City of Greenville Police Department and the ECU Police Department have been discussing cooperative measures which will (1) provide extended jurisdiction and designated authority to the ECU Police to include the area within the City's corporate limit and (2) have ECU Police provide four loaned police officers to the City Police in the Center City area. In order to accomplish this, three agreements are required. The purpose of these three

agreements is to enhance overall law enforcement capabilities, response effectiveness and efficiency, and to provide a highly visible law enforcement presence in the Center City Area.

The three agreements are the following:

**First Amended and Restated Agreement for Police Cooperation and Campus Law Enforcement Agency Extended Jurisdiction.** This agreement allows ECU Police officers extended jurisdiction to all of the City's territorial jurisdiction within the corporate boundaries of the City and designates and defines the roles and authority of ECU Police officers in the extended jurisdictional area by broadening their authority (more specifically addressed below in paragraphs 4., 5., 6., 8., 9., and 13. under the heading First Amended and Restated Agreement for Police Cooperation and Campus Law Enforcement Agency Extended Jurisdiction). Currently under an existing agreement, the extended jurisdiction of ECU Police officers is limited to in both area and scope. As to area, the current ECU Police area of extended jurisdiction is the following area: The area bounded to the north by the Tar River, to the east by Greene Street, Reade Circle, down Cotanche Street and Charles Boulevard, and then to the south and west by Greenville Boulevard/Alternate US 264 east and back up to the Tar River. As to scope, the current scope of authority for ECU Police officers within the area of existing extended jurisdiction, is limited to 1) when the ECU Police officer has probable cause to believe that a person to be arrested has committed a felony or 2) the officer has probable cause to believe that the person to be arrested has committed a misdemeanor in or out of the officer's presence and has probable cause to believe that either a) the person to be arrested will not be apprehended unless immediately arrested, or b) the person to be arrested may cause physical injury to self or others unless immediately arrested, or c) the person to be arrested may damage property of another unless immediately arrested.

State law (N.C.G.S. § 116-40.5(b)) authorizes the City and ECU to enter into agreements to extend the law enforcement authority of ECU Police officers into any or all of the municipality's jurisdiction and to determine the circumstances in which this extension of authority may be granted. Without such an agreement, the jurisdiction of the ECU Police officers would be limited to that which is statutorily defined by N.C.G.S. § 116-40.5(a), which states that "the territorial jurisdiction of a campus police officer shall include all property owned or leased to the institution employing the campus police officer and that portion of any public road or highway passing through such property or immediately adjoining it, wherever located." This agreement is required to be approved by City Council and the ECU Board of Trustees. This agreement is scheduled to be presented to the ECU Board of Trustees at its July meeting.

**Interagency Mutual Assistance Agreement.** This agreement allows the City Police and ECU Police to provide to each other, upon request and when feasible to do so, temporary assistance in enforcing the laws of North Carolina and other matters. This agreement is the same as a mutual aid agreement which provides the basis for temporary assistance by one law enforcement agency to another. This agreement updates the existing mutual aid agreement. State law and City ordinance (N.C.G.S. § 160A-288, § 90-95.2, § 116-40.5, and City Code § 5-1-21) authorizes the head of the City Police (Chief of Police Mark R. Holtzman) and ECU Police (Interim Chief/Director Jason L. Sugg) to enter into this agreement. Approval by City Council is also sought. This agreement is also scheduled to be presented to the ECU Board of Trustees at its July meeting.

**Request for Interagency Mutual Assistance and Agreement.** This agreement provides that from August 1, 2017 to July 31, 2018, ECU Police will provide to the City four (4) loaned police officers to be assigned to the Center City area (as defined by the Agreement) and assume non-exclusive law enforcement responsibility with City Police officers during specified times. This agreement involves an action under the authority of the above- described Interagency Mutual Assistance Agreement, where this inter-agency assistance is requested by the City Police and being provided by the ECU Police. Chief of Police Holtzman is authorized to make this request on behalf of the City Police Department and ECU Police Chief Sugg is authorized to grant the request on behalf of the ECU Police Department. Approval by City Council is also sought. This agreement is also scheduled to be presented to the ECU Board of Trustees at its July meeting.

The agreements are attached and provide as follows:

#### First Amended and Restated Agreement for Police Cooperation and Campus Law Enforcement Agency Extended Jurisdiction

1. Must be approved by City Council and the ECU Board of Trustees.

2. The agreement amends the September 26, 2006 Agreement whereby the City and ECU agreed to an extension of ECU Police officers' law enforcement authority beyond that as provided by N.C.G.S. § 116-40.5(a).

3. Defines the ECU Police extended area of jurisdiction to mean, pursuant to N.C.G.S. § 116-40.5(b), all of the City's territorial jurisdiction except that area outside of the corporate boundaries of the City known as the City's extraterritorial jurisdiction ("City's ETJ"), as defined in Chapter 160A, Article 19, Part 1 of the North Carolina General Statutes. The ECU Police Extended Area of Jurisdiction shall specifically include all buildings, rooms, adjacent grounds, common areas, and parking areas of all commercial and residential properties leased by ECU within the corporate limits of the City and those portions of any public road or highway passing through such property or immediately adjoining it, wherever located within the City.

4. Designates, clarifies, and defines the primary responsibilities of City Police and ECU Police and their scope of authority. ECU Police will have and maintain primary responsibility in the following instances: 1) To respond to calls for service and investigate offenses committed on ECU's original area of jurisdiction as defined by N.C.G.S. § 116-40.5(a); 2) To respond to calls for service originating from and investigate offenses committed on the following portion of the ECU Police extended area of jurisdiction: all buildings, rooms, adjacent grounds, common areas, and parking areas of all commercial and residential properties leased by ECU within the corporate limits of the City; and 3) The response and investigation of an offense committed on the ECU Police original area of jurisdiction for which the suspect or alleged perpetrator is no longer present on the ECU Police original area of jurisdiction, whether or not officers are in active or immediate pursuit.

5. ECU Police officers may exercise all law enforcement authority and powers, including the powers of arrest, anywhere within the ECU Police extended area of jurisdiction. This includes, but is not limited to participating in joint operations or training with City Police officers so long as those activities are approved by both the Head of the City Police and the Head of the ECU Police. ECU Police officers are further authorized to conduct routine law enforcement patrols outside of the ECU Police original area of jurisdiction and anywhere within the ECU

Police extended area of jurisdiction whether in the performance of routine law enforcement activity, traveling to and from property leased by ECU, participating in a joint operation with the City Police, or while participating in, responding to, or consistent with a mutual assistance request by the City Police under any mutual assistance agreement in effect at the time of such a request.

6. When in pursuit of suspects of offenses that occurred on the ECU Police original area of jurisdiction or arising from other instances defined in the agreement, ECU Police officers shall provide notice to the City Police as soon as possible when continuing the pursuit otherwise into the corporate limits of the City.

7. When in pursuit of suspects of offenses that occurred within its jurisdiction, City Police officers shall provide notice to the ECU Police as soon as possible when continuing the pursuit upon the ECU Police original area of jurisdiction.

8. City Police shall have primary responsibility for those portions of any public road or highway passing through such property or immediately adjoining all commercial and residential properties leased by ECU, wherever located within the City and in all other instances, including but not limited to investigating parking violations occurring on City streets adjacent the ECU original area of jurisdiction.

9. When an ECU Police officer has in the officer's possession either a search authorization to search an area outside of the ECU Police original area of jurisdiction or has an arrest warrant for an offense committed on the ECU Police original area of jurisdiction but where such search or arrest authorizations are to be served outside of the ECU Police original area of jurisdiction, but within the ECU Police extended area of jurisdiction, ECU Police will request assistance from City Police in service of such authorizations and a member of the City Police will accompany the ECU Police officer in service of such authorizations.

10. When a City Police Officer has in the officer's possession either a search authorization to search an area within the ECU Police original area of jurisdiction or has an arrest warrant for an offense committed outside of the ECU Police original area of jurisdiction but to be served on the ECU Police original area of jurisdiction, the City Police will request assistance from ECU Police in service of such authorizations and a member of the ECU Police will accompany the City Police officer in service of such authorizations.

11. The Head of ECU Police, exercising discretionary authority, may request the assistance of the City Police in investigating any offense committed on the ECU Police original area of jurisdiction. This provision has no effect on the obligation of the ECU Police to notify the State Bureau of Investigation as required by statute, regulation, directive, or policy.

12. The Head of the City Police, exercising discretionary authority, may request that the ECU Police assume full responsibility for investigations of any offense, and the Head of the ECU Police, exercising discretionary authority, may accept

such responsibility.

13. In addition to the powers ECU Police officers normally possess, while onduty and acting in a law enforcement capacity within the ECU Police extended area of jurisdiction under the authority of N.C.G.S. § 116-40.5(b) and the agreement, ECU Police officers will have the same powers, rights, privileges, and immunities (including those relating to civil actions and payment of judgments) as City Police officers, including all law enforcement powers as authorized by statute, case law, and the common law of the State of North Carolina.

14. The City, its managers, officers, directors, or employees make no assumption of liability or waiver of any sovereignty for the actions taken by ECU Police officers while said officers are acting in a law enforcement capacity within the City's corporate limits and the ECU Police extended area of jurisdiction under the authority of N.C.G.S. § 116-40.5(b) and the agreement.

15. ECU, its governing board, officers, agents, and employees make no assumption of liability or waiver of any sovereignty for the actions taken by the City Police officers within the City's corporate limits and jurisdiction.

16. The City Police and ECU Police agree to periodically participate in joint training exercises and programs, including but not limited to, natural and manmade disasters, active shooter, civil disorder, and incident command and control. Such continuing training exercises and programs shall not be a substitute for each law enforcement agency's current training programs but in addition to or as a supplement to such ongoing training.

17. The City Police and ECU Police agree to independently conduct ongoing officer training related to community policing, sensitivity, and bias-based policing.

18. The agreement does not supersede any mutual assistance agreement between the City Police and the ECU Police currently in effect.

19. Any mutual assistance agreement in effect during the term of the agreement shall be read in conjunction with the agreement and not contrary to the terms of such mutual assistance agreement.

20. The agreement begins on the last date signed by a party to the agreement.

21. The agreement will remain in force and effect until terminated by either party upon written notice to the respective agency Head. Such written notification shall be effective upon date of receipt by the party not issuing the termination notice. All such investigations, citations, cases, and actions opened by the ECU Police pursuant to the agreement shall be completed by the ECU Police and so much of the agreement as needed shall remain in effect until all such cases, investigations, citations, and judicial actions are completed and closed.

22. The City Police and ECU Police may amend the agreement by written concurrence of both parties.

#### **Interagency Mutual Assistance Agreement**

1. Establishes that while working with the requesting agency, a temporarily assigned loaned officer from the loaning agency shall have the same jurisdiction, powers, rights, privileges, and immunities (including those relating to the defense of civil actions and payments of judgments) as the officers of the requesting agency in addition to those the loaned officer normally possesses.

2. Establishes that while on duty with the requesting agency, a loaned officer shall be subject to the lawful operational commands of the loaned officer's superior officers in the requesting agency, but the loaned officer shall, for personnel and administrative purposes, remain under the control of the loaned officer's own agency, including for purposes of pay, whether by salaries, wages, bonuses, or other compensation. A loaned officer shall furthermore be entitled to workers' compensation and the same benefits from the loaning agency to the same extent and as though he or she were functioning within the normal scope of his or her duties.

3. When temporary assistance is needed, the head of the requesting agency shall notify the loaning agency of the need for such assistance and the assistance shall be provided if feasible to do so. A requesting agency which needs temporary assistance shall notify the loaning agency of such need in writing, when possible. In an emergency situation, the notification of the need for temporary assistance need not be in writing, but a written notification from respective agency head shall be provided as soon thereafter as possible.

4. Any disciplinary actions arising out of the temporary work assignment of any loaned officer will remain the responsibility of the loaned officer's own agency.

5. The loaning agency assumes liability to pay compensation for personal injury or death by accident arising out of and in the course of any loaned officer's employment while responding to the request for assistance from the requesting agency pursuant to the North Carolina Workers' Compensation Act, N.C. Gen. Stat. § 97-1, *et. seq.*, and its exclusive coverage.

6. The loaning agency will not attempt to hold the requesting agency liable or responsible for damages to the supplies, materials, or equipment of the loaning agency when responding to a request for assistance from the requesting agency.

7. The loaning agency assumes no liability or responsibility for the death of or injury to any personnel of the requesting agency.

8. The loaning agency assumes no liability or responsibility for damage to the supplies, materials, or equipment of the requesting agency.

9. The requesting agency is responsible for the conduct of its officers, agents,

and employees arising out of the performance of the agreement to the extent permitted and limited by the laws of North Carolina, including the North Carolina Tort Claims Act, N.C.G.S. § 143-291, *et. seq.*, the Defense of State Employees Act, and the Excess Liability Policy administered through the North Carolina Department of Insurance, subject to availability of appropriations and in proportion to and to the extent that such liability for damages is caused by or results from the acts of the requesting agency, its officers, or employees. As a state agency, East Carolina University does not waive any rights or defenses under the Act or the rights and authority of the Attorney General of the State of North Carolina to represent East Carolina University.

10. The agreement is exclusively for the benefit of the parties and it may not be enforced by any party other than the parties to the agreement and shall not give rise to liability to any third party. Nothing in the agreement shall limit the jurisdiction, powers, rights, privileges and immunities of loaned officers, the control of the loaned officers' own agency for personnel and administrative purposes, or the entitlement to workers' compensation and the same benefits when acting pursuant to the agreement as though a loaned officer were functioning within the normal scope of his or her duties, as provided by N.C.G.S. § 160A-288 and as restated herein.

11. The agreement will remain in force and effect until terminated by either party upon written notice to the respective agency head of the other party.

#### **Request for Interagency Mutual Assistance and Agreement**

1. The agreement is a request for temporary law enforcement assistance pursuant to the contemporaneously approved Interagency Mutual Assistance Agreement.

2. The agreement defines the City as the requesting agency and ECU as the loaning agency.

3. The agreement further defines the "Center City Area" as follows: that specified area limited to the land area located within the following boundary: bounded on the north by the Tar River, on the east by Elm Street, extended to the Tar River, on the south by 10th Street, and on the west by Dickinson Avenue between 10th Street and Pitt Street, and Pitt Street between Dickinson Avenue northward extended to the Tar River.

4. ECU agrees to provide to the City four (4) loaned officers to be assigned to the Center City Area and assume the non-exclusive responsibility with the City Police during specified times as herein stated for law enforcement services in the Center City Area as follows:

A. As the loaning agency, ECU will provide to the City two (2) loaned officers to supplement the City Police officers assigned to the Center City Area from Wednesday night through Sunday morning of each week, during times as assigned by the City Police but not less than 80 hours every two-weeks, for the duration of the agreement.

B. As the loaning agency, ECU will provide to the City two (2) additional loaned officers to supplement the City Police officers assigned to the Center City Area not to exceed six consecutive hours per day per officer, Wednesday night through Sunday morning of each week for the duration of the agreement.

5. The loaned officers shall have the same powers, rights, privileges, and immunities (including those relating to civil actions and payment of judgments) as City Police officers, including all law enforcement powers as authorized by statute, case law, and the common law of the State of North Carolina.

6. Loaned officers shall report to and will be supervised by the City Police Chief or the City Police Chief's designee. The City Police will ensure a clearly defined command structure and will establish procedures governing the use of loaned officers including processing arrestees, transporting prisoners, and operating temporary detention facilities, when applicable. While on-duty pursuant to the agreement, loaned officers shall be subject to the lawful operational commands of the assigned and designated City Police supervisor, but shall, for all personnel and administrative purposes, remain under the authority and control of ECU and ECU Police, including for purposes of pay. When acting pursuant to the agreement, loaned officers shall be entitled to the same and continuous workers' compensation coverage and other benefits provided by ECU and ECU Police that the loaned officers. ECU shall be responsible for the payment of all compensation and benefits for all loaned officers.

7. The officer in charge of the division or unit in which a loaned officer is temporarily assigned pursuant to this Agreement may, at any time, relieve such loaned officer of his or her duties and shall immediately forward to the head of the loaning agency, or designee, a written statement setting forth the reason for such action.

8. Loaned officers shall report for work with all necessary equipment, including vehicles, issued to them by ECU and ECU Police. The City may furnish loaned officers with other equipment and personnel support as may be reasonably necessary to perform the assigned duties required under the agreement. Additionally, ECU may furnish equipment and supplies to the City if so requested by the City.

9. Each loaned officer shall provide a weekly report to the City Police through the loaned officer's ECU Police chain of command. Such report shall include a daily breakdown of the number of hours worked and the assignments performed by the loaned officer.

10. Loaned officers shall assist the City, as required, in any court actions or proceedings related to loaned officers' service under the agreement.

11. The term of the agreement will be for a twelve (12) month period commencing on <u>August 1, 2017</u> and terminating on <u>July 31, 2018</u>.

	12. If either party should desire to terminate this arrangement, the terms of the agreement shall control and the party desiring termination shall provide a thirty (30) day written notice to the other party setting forth the effective date of such termination.
	13. Unless otherwise specified, termination of this agreement will not terminate the Interagency Mutual Assistance Agreement.
<u>Fiscal Note:</u>	There are no costs to the City associated with these Agreements nor attached to this proposal. However, the City is receiving the benefit of four ECU police officers in the Center City area without incurring an expense. There may be expenses incurred or benefits received when future requests for assistance are made.
<u>Recommendation:</u>	It is recommended that the City Council approve the First Amended and Restated Agreement for Police Cooperation and Campus Law Enforcement Agency Extended Jurisdiction and authorize the City Manager to sign same. It is further recommended that the City Council approve the Interagency Mutual Assistance Agreement and Request for Interagency Mutual Assistance and Agreement as proposed.

Viewing Attachments Requires Adobe Acrobat. <u>Click here</u> to download.

#### Attachments / click to download

- **Extended Jurisdiction and Center Center Area Maps**
- COG\_ECU\_First\_Amended\_Extended\_Jurisdiction\_Agreement\_1052459
- COG\_ECU\_Interagency\_Mutual\_Assistance\_Agreement\_1052461
- COG\_ECU\_Request\_for\_Interagency\_Mutual\_Assistance\_and\_Agreement\_1052466

#### FIRST AMENDED AND RESTATED AGREEMENT FOR POLICE COOPERATION AND CAMPUS LAW ENFORCEMENT AGENCY EXTENDED JURISDICTION

THIS FIRST AMENDED AND RESTATED AGREEMENT FOR POLICE COOPERATION AND CAMPUS LAW ENFORCEMENT AGENCY EXTENDED JURISDICTION ("Amended Agreement") is made and entered into this the \_\_\_\_\_\_day of \_\_\_\_\_\_\_, 2017, by and between the **City of Greenville**, a municipal corporation organized and existing under the laws of the State of North Carolina (the "CITY"), and **East Carolina University**, a constituent institution of the University of North Carolina as designated by N.C.G.S. § 116-4 ("ECU")(collectively referred to herein as the "Parties") as follows:

#### WITNESSETH:

WHEREAS, the CITY has established, organized, and maintained an accredited law enforcement agency, the Greenville Police Department ("CITY Police"), with territorial jurisdiction and all law enforcement powers as authorized by statute, case law, and the common law of the State of North Carolina within the corporate limits of the CITY, pursuant to N.C.G.S. § 160A-281 and § 160A-285;

WHEREAS, ECU has established, organized, and maintained an accredited law enforcement agency, the East Carolina University Police Department ("ECU Police"), with territorial jurisdiction and all law enforcement powers as authorized by statute, case law, and the common law of the State of North Carolina within the territorial jurisdiction defined by N.C.G.S. § 116-40.5(a);

WHEREAS, the Parties have a close working relationship in the function of law enforcement, which both desire to maintain;

WHEREAS, pursuant to N.C.G.S. § 116-40.5(b), § 90-95.2, and § 160A-288, ECU may enter into agreements with the CITY to extend the law enforcement authority of ECU Police officers from that as defined by N.C.G.S. § 116-40.5(a) into any or all of the CITY's jurisdiction and to determine the circumstances in which this extension of authority may be granted;

WHEREAS on September 26, 2006, pursuant to N.C.G.S. § 116-40.5(b), the Parties entered into an agreement (the "September 26, 2006 Agreement") whereby the CITY and ECU agreed to an extension of ECU Police officers' law enforcement authority beyond that as provided by N.C.G.S. § 116-40.5(a); and

WHEREAS, pursuant to paragraph 5.5 of the September 26, 2006 Agreement, the Parties desire to amend said September 26, 2006 Agreement to modify and extend the law enforcement authority of ECU Police officers;

NOW THEREFORE, IN CONSIDERATION OF THESE MUTUAL INTERESTS, THE PARTIES AMEND THE AGREEMENT AND RESTATE THE AGREEMENT IN FULL BY REWRITING THE AGREEMENT AS FOLLOWS:

#### 1.0 <u>Definitions.</u>

1.1. "CITY" shall mean the City of Greenville, a municipal corporation organized and existing under the laws of the State of North Carolina.

1.2. "CITY Police" shall mean the Greenville Police Department, an accredited law enforcement agency with territorial jurisdiction and all law enforcement powers as authorized by statute, case law, and the common law of the state of North Carolina within the corporate limits of the CITY, pursuant to N.C.G.S. § 160A-281 and § 160A-285.

1.3. "Head of CITY Police" shall mean the Chief of Police of the City of Greenville Police Department.

1.4. "ECU" shall mean East Carolina University, a constituent institution of the University of North Carolina as designated by N.C.G.S. § 116-4.

1.5. "ECU Police" shall mean the ECU Police Department, an accredited law enforcement agency with territorial jurisdiction and all law enforcement powers as authorized by statute, case law, and the common law of the State of North Carolina within the territorial jurisdiction defined by N.C.G.S. § 116-40.5(a).

1.6. "Head of ECU Police" shall mean the Chief/Director of ECU Police.

1.7. "ECU Police Original Area of Jurisdiction" or "ECU Police OAJ" shall interchangeably and synonymously mean the territorial jurisdiction of ECU Police officers as defined by N.C.G.S. § 116-40.5(a) which shall include all property owned or leased to ECU and that portion of any public road or highway passing through such property or immediately adjoining it, wherever located.

1.8. "ECU Police Extended Area of Jurisdiction" or "ECU Police EAJ" shall interchangeably and synonymously mean and include, pursuant to N.C.G.S. § 116-40.5(b), all of the CITY's territorial jurisdiction except that area outside of the corporate boundaries of the CITY known as the CITY's extraterritorial jurisdiction ("CITY's ETJ"), as defined in Chapter 160A, Article 19, Part 1 of the North Carolina General Statutes. The ECU Police EAJ shall specifically include all buildings, rooms, adjacent grounds, common areas, and parking areas of all commercial and residential properties leased by ECU within the corporate limits of the CITY and those portions of any public road or highway passing through such property or immediately adjoining it, wherever located within the CITY.

1.9. "Primary Responsibility" shall mean the responsibility and authority by either the CITY Police or ECU Police to assume principal duties of responding to calls for service, initiating and conducting investigations, and concluding the investigations of an offense with or without the assistance of the other law enforcement agency that is a party to this Amended Agreement.

1.10. "Mutual assistance agreement" shall mean an interagency mutual aid or mutual assistance agreement in effect during the term of this Amended Agreement to provide temporary assistance pursuant to N.C.G.S. § 160A-288.

1.11. "On-Duty" shall mean a police officer's scheduled work period and shall include the period of time immediately before a police officer's scheduled work period, when the officer is driving to work. It also includes the period of time immediately following a police officer's work period, when the officer is driving from work.

#### 2.0 <u>Designation and Clarification of Primary Responsibilities of CITY Police and ECU</u> Police and Scope of Authority.

2.1. Given that pursuant to this Amended Agreement and N.C.G.S. § 116-40.5(b), the CITY Police has extended the authority of ECU Police to include the ECU Police EAJ, the parties desire to designate, clarify, and further define which law enforcement agency has Primary Responsibility for responding to calls for service and the investigation of offenses originating on the ECU Police OAJ and offenses originating on the ECU Police EAJ.

2.2. ECU Police shall have and maintain Primary Responsibility in the following instances:

- 2.2.1. To respond to calls for service and investigate offenses committed on the ECU OAJ.
- 2.2.2. To respond to calls for service originating from and investigate offenses committed on the following portion of the ECU Police EAJ: all buildings, rooms, adjacent grounds, common areas, and parking areas of all commercial and residential properties leased by ECU within the corporate limits of the CITY.
- 2.2.3. The response and investigation of an offense committed on the ECU Police OAJ for which the suspect or alleged perpetrator is no longer present on the ECU Police OAJ, whether or not officers are in active or immediate pursuit.
- 2.2.4. Unless otherwise specified, CITY Police shall have Primary Responsibility for those portions of any public road or highway passing through such property or immediately adjoining all commercial and residential properties leased by ECU, wherever located within the CITY and in all other instances, including but not limited to investigating parking violations occurring on CITY streets adjacent the ECU OAJ.

2.3. Notwithstanding the designation of Primary Responsibility as established in paragraph 2.2. (2.2.1. to 2.2.4.), ECU Police Officers may exercise all law enforcement authority and powers, including the powers of arrest, anywhere within the ECU Police EAJ. This includes, but is not limited to participating in joint operations or training with CITY Police

officers so long as those activities are approved by both the Head of the CITY Police and the Head of the ECU Police. ECU Police officers are further authorized to conduct routine law enforcement patrols outside of the ECU Police OAJ and anywhere within the ECU Police EAJ whether in the performance of routine law enforcement activity, traveling to and from property leased by ECU, participating in a joint operation with the CITY Police, or while participating in, responding to, or consistent with a mutual assistance request by the CITY Police under any mutual assistance agreement in effect at the time of such a request.

2.4. When in pursuit of suspects of offenses that occurred on the ECU Police OAJ or arising from instances defined by paragraphs 2.2.1. to 2.2.3., ECU Police officers shall provide notice to the CITY Police as soon as possible when continuing the pursuit otherwise into the corporate limits of the CITY.

2.5. When in pursuit of suspects of offenses that occurred within its jurisdiction, CITY Police officers shall provide notice to the ECU Police as soon as possible when continuing the pursuit upon the ECU Police OAJ.

2.6. When an ECU Police officer has in the officer's possession either a search authorization to search an area outside of the ECU Police OAJ or has an arrest warrant for an offense committed on the ECU Police OAJ but where such search or arrest authorizations are to be served outside of the ECU Police OAJ, but within the ECU Police EAJ, ECU Police will request assistance from CITY Police in service of such authorizations and a member of the CITY Police will accompany the ECU Police officer in service of such authorizations.

2.7. When a CITY Police Officer has in the officer's possession either a search authorization to search an area within the ECU Police OAJ or has an arrest warrant for an offense committed outside of the ECU Police OAJ but to be served on the ECU Police OAJ, the CITY Police will request assistance from ECU Police in service of such authorizations and a member of the ECU Police will accompany the CITY Police officer in service of such authorizations.

2.8. Notwithstanding the responsibilities described in paragraphs 2.2. (2.2.1. to 2.2.4.) and 2.4., the Head of ECU Police, exercising discretionary authority, may request the assistance of the CITY Police in investigating any offense committed on the ECU Police OAJ. This provision has no effect on the obligation of the ECU Police to notify the State Bureau of Investigation as required by statute, regulation, directive, or policy.

2.9. Notwithstanding the primary responsibilities described in paragraphs 2.2. (2.2.1. to 2.2.4.) and 2.4., the Head of the CITY Police, exercising discretionary authority, may request that the ECU Police assume full responsibility for investigations of any offense, and the Head of the ECU Police, exercising discretionary authority, may accept such responsibility.

#### 3.0 <u>Privileges, Rights, and Immunities</u>.

3.1. In addition to the powers ECU Police officers normally possess, while On-Duty and acting in a law enforcement capacity within the ECU Police EAJ under the authority of

N.C.G.S. § 116-40.5(b) and this Amended Agreement, ECU Police officers shall have the same powers, rights, privileges, and immunities (including those relating to civil actions and payment of judgments) as CITY Police officers, including all law enforcement powers as authorized by statute, case law, and the common law of the State of North Carolina.

3.2. The CITY, its managers, officers, directors, or employees make no assumption of liability or waiver of any sovereignty for the actions taken by ECU Police officers while said officers are acting in a law enforcement capacity within the CITY's corporate limits and the ECU Police EAJ under the authority of N.C.G.S. § 116-40.5(b) and this Amended Agreement.

3.3. ECU, its governing board, officers, agents, and employees make no assumption of liability or waiver of any sovereignty for the actions taken by the CITY Police officers within the CITY's corporate limits and jurisdiction.

3.4. The CITY Police and ECU Police agree to periodically participate in joint training exercises and programs, including but not limited to, natural and manmade disasters, active shooter, civil disorder, and incident command and control. Such continuing training exercises and programs shall not be a substitute for each law enforcement agency's current training programs but in addition to or as a supplement to such ongoing training.

3.5. The CITY Police and ECU Police agree to independently conduct ongoing officer training related to community policing, sensitivity, and bias-based policing.

#### 4.0 <u>Terms and Amendments.</u>

4.1. This Amended Agreement does not supersede any mutual assistance agreement between the CITY Police and the ECU Police currently in effect.

4.2. Any mutual assistance agreement in effect during the term of this Amended Agreement shall be read in conjunction with this Agreement and not contrary to the terms of such mutual assistance agreement.

4.3. This Amended Agreement shall be effective on the date last signed by a signatory to this agreement.

4.4. This Amended Agreement shall remain in force and effect until terminated by either party upon written notice to the respective agency Head. Such written notification shall be effective upon date of receipt by the party not issuing the termination notice. All such investigations, citations, cases, and actions opened by the ECU Police pursuant to this Amended Agreement shall be completed by the ECU Police and so much of this Amended Agreement as needed shall remain in effect until all such cases, investigations, citations, and judicial actions are completed and closed.

4.5. The parties to this Amended Agreement may amend this agreement by written concurrence of both parties.

IN WITNESS WHEREOF, the parties hereto have executed this Agreement, in duplicate originals, pursuant to authority duly granted.

#### CITY OF GREENVILLE

By:\_\_\_\_\_ Barbara Lipscomb, City Manager

Date:\_\_\_\_\_

#### EAST CAROLINA UNIVERSITY

By:\_\_\_\_\_

Cecil Staton, Chancellor On behalf of the Board of Trustees

Date:\_\_\_\_\_

#### **APPROVED AS TO FORM:**

BY: \_\_\_\_\_ David A. Holec, City Attorney

#### **PRE-AUDIT CERTIFICATION:**

This instrument has been pre-audited in the manner required by the Local Government Budget and Fiscal Control Act.

Bernita W. Demery, Director of Financial Services

Account Number

Project Code (if applicable)

#### STATE OF NORTH CAROLINA COUNTY OF PITT

#### LAW ENFORCEMENT MUTUAL AID

#### INTERAGENCY MUTUAL ASSISTANCE AGREEMENT

Pursuant to N.C.G.S. § 160A-288, § 90-95.2, and § 116-40.5 and § 5-1-21 of the Code of Ordinances, City of Greenville, North Carolina, the undersigned do hereby request of each another, and agree to provide to each another, when feasible to do so, temporary assistance in enforcing the laws of North Carolina and other matters. This Interagency Mutual Assistance Agreement ("Agreement") shall serve as the request, in writing for such assistance. The assistance may consist of, but is not limited to, the loaning of officers (including in an undercover capacity) and equipment and supplies.

1. While working with a requesting agency, a temporarily assigned loaned officer from the assisting agency ("loaned officer") shall have the same jurisdiction, powers, rights, privileges, and immunities (including those relating to the defense of civil actions and payments of judgments) as the officers of the requesting agency in addition to those the loaned officer normally possesses.

2. While on duty with the requesting agency, a loaned officer shall be subject to the lawful operational commands of the loaned officer's superior officers in the requesting agency, but the loaned officer shall, for personnel and administrative purposes, remain under the control of the loaned officer's own agency, including for purposes of pay, whether by salaries, wages, bonuses, or other compensation. A loaned officer shall furthermore be entitled to workers' compensation and the same benefits from the assisting agency to the same extent and as though he or she were functioning within the normal scope of his or her duties.

3. When temporary assistance is needed pursuant to this Agreement, the head of the requesting agency shall notify the assisting agency of the need for such assistance and the assistance shall be provided if feasible to do so. A requesting agency which needs temporary assistance shall notify the assisting agency of such need in writing, when possible. In an emergency situation, the notification of the need for temporary assistance need not be in writing, but a written notification from respective agency head shall be provided as soon thereafter as possible.

4. Any disciplinary actions arising out of the temporary work assignment of any loaned officer will remain the responsibility of the loaned officer's own agency.

5. The assisting agency assumes liability to pay compensation for personal injury or death by accident arising out of and in the course of any loaned officer's employment while responding to the request for assistance from the requesting agency pursuant to the North Carolina Workers' Compensation Act, N.C. Gen. Stat. § 97-1, *et. seq.*, and its exclusive coverage.

6. The assisting agency will not attempt to hold the requesting agency liable or responsible for damages to the supplies, materials, or equipment of the assisting agency when responding to a request for assistance from the requesting agency.

7. The assisting agency assumes no liability or responsibility for the death of or injury to any personnel of the requesting agency.

8. The assisting agency assumes no liability or responsibility for damage to the supplies, materials, or equipment of the requesting agency.

9. Without waiving any of its rights or defenses, and notwithstanding any other provision of this Agreement, the requesting agency is responsible for the conduct of its officers, agents and employees arising out of the performance of this Agreement to the extent permitted and limited by the laws of North Carolina, including the North Carolina Tort Claims Act, N.C.G.S. § 143-291, *et. seq.*, the Defense of State Employees Act, and the Excess Liability Policy administered through the North Carolina Department of Insurance, subject to availability of appropriations and in proportion to and to the extent that such liability for damages is caused by or results from the acts of the requesting agency, its officers, or employees. As a state agency, East Carolina University does not



waive any rights or defenses under the Act or the rights and authority of the Attorney General of the State of North Carolina to represent East Carolina University.

10. This Agreement is exclusively for the benefit of the parties hereto and it may not be enforced by any party other than the parties to this Agreement and shall not give rise to liability to any third party; provided, however, that nothing herein shall limit the jurisdiction, powers, rights, privileges and immunities of loaned officers, the control of the loaned officers' own agency for personnel and administrative purposes, or the entitlement to workers' compensation and the same benefits when acting pursuant to this Agreement as though a loaned officer were functioning within the normal scope of his or her duties, as provided by N.C.G.S. § 160A-288 and as restated herein.

11. The undersigned enter into this agreement pursuant to duly adopted resolutions, rules, policies, or guidelines officially adopted by their respective governing bodies, as authorized by N.C.G.S. § 160A-288.

12. This Agreement shall remain in force and effect until terminated by either party upon written notice to the respective agency head of the other party.

#### SO AGREED.

STATE OF NORTH CAROLINA COUNTY OF PITT

I, \_\_\_\_\_\_, a Notary Public for said County and State aforesaid, certify that Jason L. Sugg, personally came before me this day and acknowledged that she executed the foregoing document.

Witness my hand and Notarial Seal this \_\_\_\_\_ day of \_\_\_\_\_, 2017.

#### EAST CAROLINA UNIVERSITY POLICE DEPARTMENT

Jason L. Sugg Interim Chief/Director East Carolina University Police Department

This the \_\_\_\_\_ day of \_\_\_\_\_\_, 2017.

(Seal)

#### SO AGREED.

STATE OF NORTH CAROLINA COUNTY OF PITT

I, \_\_\_\_\_, a Notary Public for said County and State aforesaid, certify that Mark R. Holtzman, personally came before me this day and acknowledged that she executed the foregoing document.

Witness my hand and Notarial Seal this \_\_\_\_\_ day of \_\_\_\_\_, 2017.

#### GREENVILLE POLICE DEPARTMENT

Mark R. Holtzman Chief of Police Greenville Police Department

This the \_\_\_\_\_ day of \_\_\_\_\_, 2017.

(Seal)

1050487



#### STATE OF NORTH CAROLINA COUNTY OF PITT

#### LAW ENFORCEMENT MUTUAL AID

#### **REQUEST FOR INTERAGENCY MUTUAL ASSISTANCE AND AGREEMENT**

This Request for Mutual Assistance and Agreement (the "Request and Agreement") is made and entered into by the **City of Greenville**, a municipal corporation organized and existing under the laws of the State of North Carolina (the "City"), and **East Carolina University**, a constituent institution of the University of North Carolina as designated by N.C.G.S. § 116-4 ("ECU")(individually referred to herein as "Party" and collectively referred to herein as the "Parties") pursuant to the Parties' current Interagency Mutual Assistance Agreement ("IMAA") and N.C.G.S. § 90-95.2, § 160A-288, § 116-40.5, and § 5-1-21 of the Code of Ordinances, City of Greenville, North Carolina, as follows:

The mutual assistance herein provided pursuant to the IMAA will enable each Party to enhance its law enforcement capabilities, response effectiveness, and efficiency, and provide a highly visible law enforcement presence in the Center City Area as herein defined;

The Parties have agreed that such law enforcement undertaking shall be subject to certain terms and conditions as provided in the IMAA and as herein stated; and

NOW, THEREFORE, pursuant to the mutual promises set forth in the IMAA, the Parties herein agree as follows:

#### **DEFINITIONS**

1. "Center City Area" shall mean that specified area limited to the land area located within the following boundary: bounded on the north by the Tar River, on the east by Elm Street, extended to the Tar River, on the south by 10th Street, and on the west by Dickinson Avenue between 10th Street and Pitt Street, and Pitt Street between Dickinson Avenue northward extended to the Tar River.

2. "On-Duty" shall mean a loaned officer's scheduled work period under this Request and Agreement and shall include the period of time immediately before a loaned officer's scheduled work period, when the officer is driving to work. It also includes the period of time immediately following a loaned officer's work period, when the officer is driving from work.

3. "Loaned officer" (and "loaned officers" in its plural form) shall mean any and all temporarily assigned loaned officer from the assisting agency, which are those ECU Police officers provided to the City pursuant to this Request and Agreement.

#### REQUEST AND AGREEMENT

4. In accordance with the IMAA, the City, as the requesting agency, herein requests from ECU, and ECU, as the assisting agency, herein agrees to provide to the City four (4) loaned officers to be assigned to the Center City Area and assume the non-exclusive responsibility with

the City Police during specified times as herein stated for law enforcement services in the Center City Area as follows:

- A. As the assisting agency, ECU will provide to the City two (2) loaned officers to supplement the City Police officers assigned to the Center City Area from Wednesday night through Sunday morning of each week, during times as assigned by the City Police but not less than 80 hours every two-weeks, for the duration of this Request and Agreement.
- B. As the assisting agency, ECU will provide to the City two (2) additional loaned officers to supplement the City Police officers assigned to the Center City Area not to exceed six consecutive hours per day per officer, Wednesday night through Sunday morning of each week for the duration of this Request and Agreement.

5. In addition to the powers loaned officers normally possess, acting in a law enforcement capacity with the City under the terms of the IMAA and that First Amended and Restated Agreement for Police Cooperation and Campus Law Enforcement Agency Extended Jurisdiction Agreement, executed contemporaneously with the Agreement, the loaned officers shall have the same powers, rights, privileges, and immunities (including those relating to civil actions and payment of judgments) as City Police officers, including all law enforcement powers as authorized by statute, case law, and the common law of the State of North Carolina.

6. Loaned officers shall report to and will be supervised by the City Police Chief or the City Police Chief's designee. The City Police will ensure a clearly defined command structure and will establish procedures governing the use of loaned officers including processing arrestees, transporting prisoners, and operating temporary detention facilities, when applicable. While On-Duty pursuant to this Agreement, loaned officers shall be subject to the lawful operational commands of the assigned and designated City Police supervisor, but shall, for all personnel and administrative purposes, remain under the authority and control of ECU and ECU Police, including for purposes of pay. When acting pursuant to this Request and Agreement, loaned officers shall be entitled to the same and continuous workers' compensation coverage and other benefits provided by ECU and ECU Police that the loaned officers receive within the normal course and scope of their duties as ECU Police officers. ECU shall be responsible for the payment of all compensation and benefits for all loaned officers.

7. The officer in charge of the division or unit in which a loaned officer is temporarily assigned pursuant to this Agreement may, at any time, relieve such loaned officer of his or her duties and shall immediately forward to the head of the assisting agency, or designee, a written statement setting forth the reason for such action.

8. Loaned officers shall report for work under this Request and Agreement with all necessary equipment, including vehicles, issued to them by ECU and ECU Police. The City may furnish loaned officers with other equipment and personnel support as may be reasonably necessary to perform the assigned duties required under this Request and Agreement. Additionally, ECU may furnish equipment and supplies to the City if so requested by the City.

9. Each loaned officer shall provide a weekly report to the City Police through the loaned officer's ECU Police chain of command. Such report shall include a daily breakdown of the number of hours worked and the assignments performed by the loaned officer.

10. Loaned officers shall assist the City, as required, in any court actions or proceedings related to loaned officers' service under this Request and Agreement.

11. The term of this Request and Agreement pursuant to the Parties IMAA shall be for a twelve (12) month period commencing on <u>August 1, 2017</u> and terminating on <u>July 31, 2018</u>. Notwithstanding the foregoing, in the event that either of the Parties should desire to terminate this arrangement, the terms of this Request and Agreement shall control and the Party desiring termination shall provide a thirty (30) day written notice to the other Party setting forth the effective date of such terminate the IMAA. Notice to either Party as required by this paragraph shall be as follows:

If to the City:	Chief of Police City of Greenville P.O. Box 7207 Greenville, NC 27835-7207
If to ECU:	Chief/Director of ECU Police East Carolina University Police Department 609 East Tenth Street Greenville, NC 27858-4353

IN WITNESS WHEREOF, the parties hereto have agreed to provide this Interagency Mutual Assistance as requested by the City and as agreed to by ECU, herein memorialized by this writing and executed below, in duplicate originals, pursuant to authority duly granted.

EAST CAROLINA UNIVERSITY POLICE DEPARTMENT

GREENVILLE POLICE DEPARTMENT

By:\_\_\_

Jason L. Sugg Interim Chief/Director of ECU Police By:\_\_\_\_\_

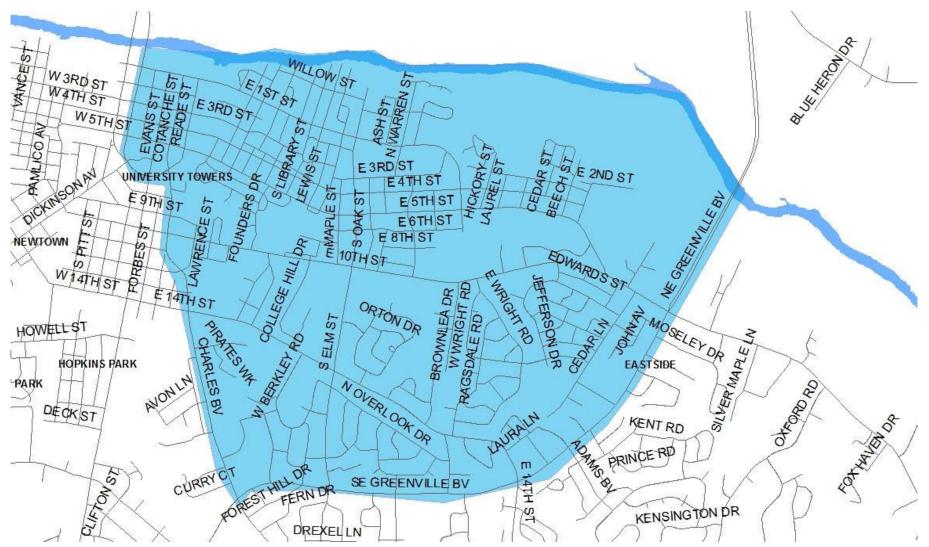
Mark R. Holtzman Chief of Police

Date:\_\_\_\_\_

Date:\_\_\_\_\_

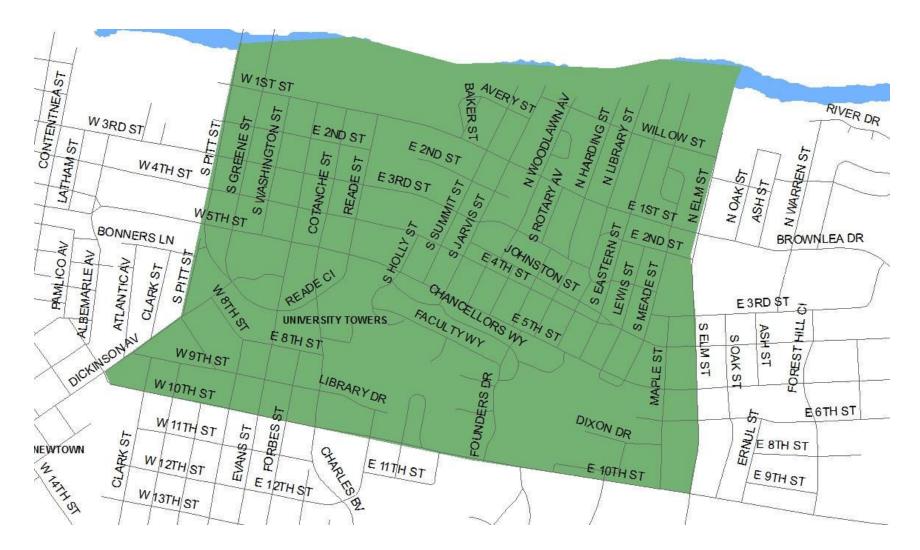
# **Current Extended Jurisdiction Area**

"Campus Law Enforcement Agency Area of Extended Jurisdiction"



Amended Extended Jurisdiction Agreement rescinds allows ECU Police officers to patrol throughout the City.

## **Proposed "Center City Area"**



Area where four (4) ECU Police officers will assist the  $C^{\#0}$ .



## City of Greenville, North Carolina

Meeting Date: 6/5/2017 Time: 6:00 PM

Title of Item:	Contract Negotiations for	Golf Management Agreement

# **Explanation:** Abstract: Staff was instructed to research the possibility of a golf management firm operating the Bradford Creek Public Golf Course. A Request for Proposals (RFP) was recently issued for such a management arrangement, and staff subsequently interviewed and received presentations from the three (3) firms that submitted proposals. Staff is seeking permission to negotiate the provisions of a possible management contract with the preferred company.

**Explanation:** In an effort to increase financial efficiencies at the Bradford Creek Public Golf Course while maintaining a high level of service, the possibility of an outside firm managing the course has been investigated. An RFP targeting eastern U.S. golf management firms was issued, resulting in the City receiving operational proposals from three (3) golf management companies: Billy Casper Golf, Cornerstone Golf, and Pope Golf.

A staff committee composed of Assistant City Manager Michael Cowin, Business Analyst Byron Hayes, Recreation and Parks Director Gary Fenton, and Parks Superintendent Dean Foy hosted in-person interviews and received presentations from all three firms. Staff is seeking Council approval to pursue contract negotiations with Billy Casper Golf, the preferred company, for the possible management of Bradford Creek Public Golf Course. Billy Casper Golf has extensive experience in golf course management throughout the nation and manages just over 140 courses with 80 of those courses being municipal. In North Carolina, they manage the Fairfield Harbour Property Owners Association course in New Bern. Billy Casper Golf has a strong marketing program and approach for the courses they manage.

The negotiated contract would then be brought back to Council at a future meeting for consideration and possible approval.

**Recommendation:** Grant permission for staff to negotiate the provisions of a management contract with Billy Casper Golf for the company's possible operation of the Bradford Creek Public Golf Course.

Viewing Attachments Requires Adobe Acrobat. Click here to download.

Attachments / click to download



## City of Greenville, North Carolina

Meeting Date: 6/5/2017 Time: 6:00 PM

<u>Title of Item:</u>	Request to utilize Federal and State Asset Forfeiture Funds to purchase various equipment for the Police Department
Explanation:	<b>Abstract:</b> The Police Department is requesting authorization to purchase needed equipment for the department by utilizing Federal and State Asset Forfeiture Funds. These funds are the direct result of money and property seized during criminal investigations.
	<b>Explanation:</b> The Police Department is seeking approval to use both Federal and State Asset Forfeiture funds to purchase equipment needed for the department. Copies of quotes for each item are attached for your information.
	The following is a description of proposed expenditures requested from the <b>Federal</b> Asset Forfeiture account:
	Mini-Caliber Robot and Accessory package: \$54,110.85 This equipment will be for use by the Emergency Response Team during various

This equipment will be for use by the Emergency Response Team during various critical incidents. This device allows the operator to penetrate areas that are initially unsafe for human intervention. The unit will provide the operator with live camera footage from anywhere within its mobile range and can be used to interact with a violent or potentially violent person absent the presence of an officer.

#### Crash and Crime Scene Laser Scanning System: \$123,298.69

This device will provide a means for precise mapping of crash and major crime scenes. Laser technology will replace the need for analog measurements that officers must utilize when responding to these types of major scenes. It will also provide a digital map whereby scenes can be created/recreated for use in the investigative process as well as in court proceedings.

#### **Three-Line Message Board**

With speed measurement and data collection capabilities: \$17,000.00 The current digital message board, which is heavily used throughout the city, is obsolete. This item will not only allow for messaging but will also measure speed when needed and provide the ability to collect data such as traffic volume, high traffic times of day, and vehicular count in regard to a specific area.

#### Speed Patrol Trailer: \$8,347.18

This device is needed to replace an outdated, out of service speed measurement trailer that has been utilized by the department for years. This trailer can be placed in areas experiencing chronic speed issues and can serve as a tremendous deterrent for violators thereby gaining voluntary compliance and addressing a major quality of life issue.

#### **30 Tasers and Holsters: \$41,340.02**

These units are needed to replace units that are no longer supported for repair by TASER and continue with the current complement among the sworn law enforcement officers. The new units will ensure that the devices are supported for service and that they function properly when deployed.

The proposed expenditure requested from the State Asset Forfeiture account will

be used to purchase the following:

#### Ballistic Resistant Emergency Rescue Vehicle: \$259,559.00

This vehicle will be utilized when the standard police vehicle no longer provides the protection needed for either the responding officers or members of the public. It will provide officers the ability to respond to a victim in a critical incident who otherwise might not be rescued. The vehicle will also be utilized as part of the de-escalation model to safely resolve crisis negotiations. In addition, the Greenville Police Department has developed a policy that governs and restricts the use of the vehicle under certain conditions so as not to negatively impact public perception.

The anticipated cost for the vehicle is \$259,559. However, as indicated on the attached letter of support from Pitt County Sheriff Neil Elks, the Sheriff's Office has agreed to contribute \$20,000 towards the purchase of this vehicle for use as needed within Pitt County.

Additionally, in support of the Pitt County Mutual Aid Agreement, regional police departments support the availability of this vehicle in the area. Letters of support from Ayden Police Department, Grifton Police Department, Farmville Police Department, and Winterville Police Department are also attached.

**Fiscal Note:** The total proposed expenditures from the **Federal** Asset Forfeiture account are \$244,096.74. The City's Federal Forfeiture cash account has an available balance of \$314,489.

The total proposed expenditure from the **State** Asset Forfeiture account is \$259,559.00. The City's State Controlled Substance account has an available balance of \$328,673.

#### **Recommendation:**

Staff recommends approval to utilize Federal and State Asset Forfeiture Funds for the purchase of the stated equipment needs.

Viewing Attachments Requires Adobe Acrobat. Click here to download.

Attachments / click to download

- D Quotes
- Letters of Support
- Emergency Rescue Vehicle



935 Ages Drive Ottawa, ON K1G 6L3 CANADA

P: 613,745,3600 F: 613,745,3590 TF: 877,483,7978

www.icortechnology.com sales@icortechnology.com

# QUOTE

	Richard		E NO.:	QUO-033	
-			DATE:	3/3/2017	
Тс		EALINGTION	DATE:	6/3/2	2017
	Greenvil	le, NC 27858			
			ENCY:	US	_
		SHIPPING ME		Gro	
Email	: RTyndall	@greenvillenc.gov SHIPPING Ti		FOB-DEST	
		DELIVERY		14 - 16 w	eeks APO
		PAYMENT TO		Net	
All Second Second		GSA Contract Nu		GS-07F	0430V
QTY	P/N	DESCRIPTION Mini-GALIBER® SWAT Robot	\$/UNIT	% DISC.	LINE TOTAL
a	GAL-MINI	Comes standard with: • RuBber Tracks for traversing rough terrain and dimbing stairs • Wirelessly Controlled Frontiand'Rear El ppers with positional feedback with preset Home and Stair Climbing positions • Turreted Robotic Claw arm with dSIDs   friand:5 axes of movement • 10x Color zoom camera on claw arm • Frontiand Rear Color/IR:Drive Cameras • Wide Angle color rear mast camera • Color Claw camera • 2. Way Audio: Talk/Listen through the robot • LED drive lights for Front and MastiCameras • Wireless RF control: 2.4GBz Video; 900MHz.Data • Portable, Lightweight, Handheid Controller • 2x 24V DCILithium-iron Phosphate Robot Battery Packs (1x onboard; 1x:spare) & 1x 24V DC Battery Charger • 2x 12V DC Lithiun-Ion GCU Battery Packs (1x onboard; 1x:spare) & 1x 24V DC Battery Charger • 2 year limited warranty • Mini-IRad electronic manual with training videos and hard copy of operator manual. *Note: Mini-CALIBERIIs shipped:In a wooden crate. Hardshe I case is available as an option. Claw Attachment Kit - Mini	\$44;500.00	3.00%	\$43,165.00
1	CAL-CAL	A set of specially designed tools for the Mini-CALIBER® claw, includes: camera extension, box cutters, extension poles, tire deflator, finger extension, cutting fook, utility shears, multiple effectors and hook & line accessories. Digital Video Recorder (DVR) for Mini-CALIBER	\$2,950.00	3.00%	\$2;861.50
1	CAL-MDVR	Capture Video images from your Mini-CALIBER CGU. 1080p RD video recording and picture capture up to 320G8 of MPEG-4 video and/or PEG images. Onboard 5" (12-7cm) LCD Screen for quick review of recorded images and video. (Available for MK3, T5, or Mini) Eiring Circuit AND Duke 2ro	\$1,950.00	3.00%	\$1,891.50
1	CAL-OP002	24V DC Firing Gircuit AND Duke Pro Single Channel Shock Tube Initiator with mounting bracket for Mini-CALIBER® Robot Mini-CALIBER case	\$2,260.00	3.00%	\$2,192.20
d.	CAL-OP014	Mini-CALIBER hardshell transit case with custom cutifoam and tie downs to secure robot. Note: the transit case only holds the Mini-CALIBER robot. There is a separate hardshell case for the CCU.	\$1,570.00	3.00%	\$1,522.90
1	CAL-SP2	Mini Basic Spare Parts Kit Essential items to maintain and repair your Mini-CALIBEB® robot	\$1,575.00	3.00%	\$1,527:75
1	5&H	SHIPPING AND HANDLING	\$950.00		\$950.00
				TOTAL	\$54,110.85

This is a quotation on the goods named, subject to the conditions noted below:

Unless otherwise provided: This quote is in US Dollars; shipping terms are EX WORKS for domestic and international shipments; all prices are exclusive of shipping costs, insurance, custom clearance and any applicable Taxes of any kind; all price quotations are valid for 90 days. Published list prices are subject to change without notice. Due to a policy of continuous product improvement, ICOR reserves the right to change specifications and appearance without notice. Please reference the invoice number on your cheque and remit to ICOR Technology inc. 935 Ages Drive, Ottawa, Ontario K1G 6L3 Canada. The CALIBER® Robot (including the MK3, T5, Mini, and MK4) contains up to 35% US-source materials and are ITAR export license free and not subject to AECA or EAR regulations. DISCLAIMER REGARDING DISRUPTER MOUNT CONFIGURATIONS: ICOR Technology is a robot manufacturer and do not make disrupters. The end-user must consult with the disrupter manufacturer for complete instructions on loading, operation, maintenance and firing procedures. ICOR recommends that the end-user takes disrupter training from the manufacture before firing the weapon off of the robot. USE AT OWN RISK. ANY POTENTIAL DAMAGES TO THE ROBOT AS A RESULT OF USING A DISRUPTER ARE NOT COVERED UNDER WARRANTY. AS PER ICOR 'S LIMITED WARRANTY, WARNING AND LIMITATION OF LIABILITY DOCUMENT, ICOR SHALL BE HELD HARMLESS TO ANY LOSS OR INJURY AS RESULT OF USING DISRUPTERS ON THE ROBOT.

To accept this quotation, sign here and return:

Signature

Date

Page: 1



FARO Technologies Inc 250 Technology Park Lake Mary FL 32746-7115 Phone No: (888)319-7005 Fax No: (407)562-5298 Email: John.Mbwambo@faro.com

Bill To : Greenville Police Department (NC) PO Box 7207 Greenville NC 27835-7207 US Remit to: FARO Technologies, Inc. P.O. Box 116908 Atlanta, GA 30368-6908

Ship To : Greenville Police Department (NC) Billy Hill PO Box 7207 Greenville NC 27835-7207 US

Quotation No:	20107943
Quote Date:	03/17/2017
Expiration Date:	06/24/2017
Regional Manager:	Dennis Sweet
Account Manager:	Scott Gershowitz
Sales Support:	John Mbwambo
Ship:	2 Day
Payment Terms:	Net due in 30 days
	with approved credit
Delivery Terms:	EXW Origin
Delivery Date:	2-10 Weeks

Qty	item No.	Description	Unit Price	Discount	Ext. Price
1	LS-8-S-150	3D_HW_LS_FocusS 150	54,490.00	0.00	54,490.00
		Laser Scanner FocusS 150 ships with: 1 FocusS 150, with HDR photography, with GPS, compass, altimeter (barometer), dual-axis compensator, WLAN, accessory bay, IP rating 54, on-site compensation functionality, 1x Battery Power Block, 1x Battery Power Dock, 1x 90W Power Supply, 1x Optic Cleaning Fluid, 3x Optic Cleaning Tissues, 1x 32GB SD card, 1x SD card reader, 1x SD card cover, 1x Allen wrench, 1x rugged transport case, calibration certificate and a quick start guide. Please notice: the leadtime may take 6 weeks or more after receipt of written order.			
1	SOFTS0302	3D_SW_SC_SCENE	5,990.00	1,590.00	4,400.00
		SCENE version 6.N. Software and license to process data of FARO 3D Laser Scanners. Includes 1-year of software maintenance.			

PURCHASE AGREEMENT AND CONDITIONS OF SALE Customer will pay any federal, state and local taxes. All conditions of sale, service and warranty as described in FARO standard purchase conditions currently on file with FARO are made as part of this Quotation and are incorporated herein by reference (02FRM522). DR12 PLEASE REFERENCE FARO QUOTE NUMBER ON ALL DOCUMENTS. BY REFERENCING FARO QUOTE, CUSTOMER AGREES TO SAID TERMS AND CONDITIONS AS LISTED ON FARO QUOTATION. FARO Technologies GSA Contract # GS24F0044M



Page: 2 Quote no. 20107943

Qty	Item No.	Description	Unit Price	Discount	Ext. Price
1	TR-SCN-POS	Laser Scanner Tr FARO Fac Inc Three-day course for two (2) trainee at an approved FARO training facility that discusses LS operation, setup, and basic measurements. NOTE: Classroom trainings are limited to six (6) trainees and are scheduled on a first come, first served basis. Classes can be canceled within two weeks of the scheduled date if sufficient enrollment is not met. NOTE: Training will expire if not taken within 90-days of receipt of equipment. No charge item applicable only with purchase of laser scanner.	0.00	0.00	0.00
1	ACCSS8001	3D_AC_LS_FocusS Battery Power Block Power Block battery for FARO Focus S and Scan Localizer	580.00	87.00	493.00
1	ACCSS6005	3D_AC_LS_Carbon Fiber Compact Tripod High-level carbon fiber tripod for Focus3D X 330 and Focus 3D X 130.	1,130.00	169.50	960.50

FARO

Page: 3 Quote no. 20107943

Qty	Item No.	Description	Unit Price	Discount	Ext. Price
1	ACCSS0287	200mm Koppa Target W/ Tripod Mount Kit	2,850.00	427.50	2,422.50
	FARO	A complete package of target spheres along with tripods and other accessories, shipped in 2 crates. Spheres are sprayed with #KoppaTuff" coating. The first			
	$(-\omega_0 - \delta_0 + \delta_0 + \delta_0)$	crate contains a 6 pack of 200mm target spheres with magnetic bases and individual cotton storage/handling bags, and 6 1/4-20 camera tripod mount			
		plates. The second crate contains tripods and accessories that provide most of the standard mounting options for use in the field. Included are 6 camera tripods, 3 small flexible tripods, 3 traffic cone Adapters, and a			
1	ACCSS0299	dozen 2" fender washers. 80Mm Koppa Target Set W/ Trajectory Rods	1,410.00	211.50	1,198.50
		A combination set of 12 80mm targets - 6 magnetic base targets, 6 trajectory mount. Includes 6 1/4" x 10" aluminum, magnetic base stand-off rods. All shipped in a plastic storage crate.			
1	SOFTS0334	3D_SW_SC_SCENE Extension Forensic	2,000.00	500.00	1,500.00
	SCENE	Extension of FARO SCENE software with additional features for forensic applications.			
	FARD				
1	APPS01002	3D_SW_AP_SCENE Video Pro App	1,340.00	335.00	1,005.00
	SCENE	SCENE Video Pro App, for SCENE single user license Plug-in for SCENE 5.N to create animated videos from scan data.			
	PARO				

Page: 4 Quote no. 20107943



Qty	Item No.	Description	Unit Price	Discount	Ext. Price
1	TR-SCN-POS-FOR-O	OnSite Forensics Cust-Site Upg. 5 Day Additional travel and lodging fees may be required for travel outside the US and Canada.#	8,140.00	0.00	8,140.00
2	COMP0121X64	Super Power User Notebook High-end notebook computer. Contact your FARO representative for current specifications.	5,000.00	750.00	8,500.00
2	SMA-SC-3Y	3D_MA_SC_SCENE Maintenance_3Y_STAND Maintenance for SCENE software. Includes SCENE software upgrades during the term of the contract. Duration: Three (3) year. Scope of service according to the conditions of the SCENE maintenance contract.	2,490.00	498.00	3,984.00
1	SWS-FCS-3Y	3D_WA_LS_FocusS Warranty_3Y_STAND Standard warranty for the FARO Laser Scanner FocusS. Included: free recertification of the FARO FocusS once a year at FARO service centre, free repair of damages which are not caused by the user, technical Hotline support, return shipping charges. Duration: 3 years, considers 3 year factory warranty (included with yearly service). Only available at the point of sale of a new unit. Services based on our General terms and conditions of maintenance.	8,230.00	1,646.00	6,584.00

Page: 5 Quote no. 20107943



Qty	Item No.	Description	Unit Price	Discount	Ext. Price
1	ACCSS6069	3D_AC_LS_3D-Scale Bar Kit The 3D Measurement Scale Bar is used as a reference point in scans to verify scan accuracy. Traceable to NIST (National Institute of Standards and Technology) and international standards, the certified distance between the spheres is 1.5 meters. The scale bar has two 70 mm spheres mounted on a 31.75 mm (1.25) diameter rod. The spheres on the Scale Bar can also serve as near-distance (under 5 m) targets. The Scale Bar comes in two pieces, that are easily assembled at the scan scene. The Scale Bar Kit includes the Scale Bar (ACCSS6074), case (ACCSS6075) that allows the scale bar to be mounted onto a standard photography tripod.	2,110.00	316.50	1,793.50
1	ACCSS6079	3D_AC_LS_3D-Scale Bar Tripod The Scale Bar Tripod allows the Scale Bar to be securely positioned in a scan scene. This tripod is not intended to hold the scanner.	170.00	25.50	144.50
1	FS-1X	3D_HW_FS_FARO Freestyle3D X FARO Freestyle3D X ships with: 1 Freestyle3D X Handheld Scanner, 1 Rugged Case, 1 Micro SD Card, 1 USB Card Reader, 1 Hand Strap for Tablet, 1 Calibration Board, 1 Cleaning Kit, Software Media for Capture & Process on USB, 1 License for SCENE Capture & Process, 1-Year Warranty on Hardware, 1-Year Maintenance Contract for Software. Transport case fits in most airline overhead compartments (outside case dimensions: 18.25" X 14" X 7").	14,900.00	2,235.00	12,665.00

Page: 6 Quote no. 20107943



Qty	Item No.	Description	Unit Price	Discount	Ext. Price
1	ACCSF0010	Set of 25 Targets for Freestyle3D Set of 25 photogrammetry targets/markers which are automatically recognized by the Freestyle3D and increase accuracy and tracking stability. The markers are statically charged and can be attached to any flat surface. They do not leave any residue and can be reused multiple times.	60.00	12.00	48.00
1		Freestyle3D calibration board NIST (National Institute of Standards and Technology) traceable calibration board for Freestyle3D. A NIST traceability certificate is also included.	670.00	100.50	569.50
1		3D_WA_FS_Freestyle3D Warranty_3Y_STAND Three (3) year Standard Warranty for FARO Freestyle3D includes annual certification and recalibration. Parts, labor and return shipping charges covered. Goal is to have service completed within 10 business days from date of receipt.	2,980.00	596.00	2,384.00
1	ACCSF0012	3D_AC_FS_Tablet Surface Pro 4& Charger Windows-Based Tablet for use with Freestyle Objects. Tablet is pre- loaded with SCENE Capture software. Settings have been optimized by FARO to ensure the fastest possible scanning.	1,902.70	285.41	1,617.29

Page: 7 Quote no. 20107943



----

Qty	Item No.	Description	Unit Price	Discount	Ext. Price
1	ACCSF-PS-0001	Freestyle Magnetic Targets Set of 25 Freestyle3D coded magnetic targets. The tablet running the SCENE Capture software automatically recognizes and tracks the coded targets. Registration is fast as the targets are automatically detected and numbered in the capture. The targets are Laser cut/engraved for accuracy and longevity. The engraved surface ensures excellent detect-ability and tracking. A full set of 25 (1-25) contiguously numbered targets is included. Targets measure 3 in x 3in (76 mm x 76 mm), and fit conveniently in the open slots on the sides of the Freestyle case for ease of transport.	560.00	84.00	476.00
1	SOFT40111	FARO Reality 3D Complete FARO Reality 3D Complete.# 64-bit architecture, advanced point cloud data management, momentum analysis tool, and advanced graphics.# Can handle up to 2 billion data points from point cloud.# Includes FARO Genius (SOFT40340), (SOFT40230), FARO Collinear Momentum Module (SOFT40240), FARO Angular Momentum Module (SOFT40250), FARO Advanced Poseable Human Model (SOFT40270), FARO Advanced Poseable Human Model (SOFT40270), FARO Articulation Animation Module (SOFT40260), FARO Human Motion Studio (SOFT40130). Software purchase includes one training seat and one year of maintenance.	7,495.00	2,098.60	5,396.40



Qty	Item No.	Description	Unit Price	Discount	Ext. Price
1	SMA40111-03 TR-CRA-LE-ONL	FARO Reality 3D Complete Mtc 3 Year Reality 3D Complete 3-year maintenance includes product updates and upgrades (as available), including top tier technical support for one year. Customer must be on the most current software release to purchase this plan. FARO Reality Virtual Training - 4 Day Reality Crash training hosted online. 4 day training course	2,465.00	493.00 0.00	1,972.00
		developed for new users of Reality Crash. Priced per person. NOTE: Training willexpire if not taken within 90-days of purchase.	Order Total Discount Amount	:	136,852.70 -13,709.01
			Shipping Total		155.00
			Total in USD		123,298.69



#### Additional Information

#### **QUOTE TERMS**

- To accurately and promptly process your order, the following information is required with your Purchase Order:
- 1 Purchase Order Number (PO#)
- 2. Bill To AND Ship To Address (even if they are the same)
- 3. Net 30 or Sooner Payment Terms
- 4 Prepay and Add Freight Charges OR Collect (with your shippers Account #)
- 5. Method of Shipment (Best Way, Ground, Overnight, 2DAY)
- 6 FOB Origin or Destination (for GSA and Warranty ONLY Customers)
- 7 FARO Quote Number
- 8. PO Signed and Dated
- 9 Ship To State Tax Exemption Certificate OR acknowledgement to charge tax
- 10. Signed Credit Application (New Customers ONLY)

Quoted delivery terms are contingent upon timely receipt of all above listed items.

#### CALIBRATION CAPABILITIES

FARO meets the calibration requirements of ISO 17025 for FARO USB FaroArms and Bluetooth Gage, and Laser Trackers (when B89 or Standard Calibration for Vantage is requested). If another calibration standard is required please discuss with your Customer Service representative

FARO USB FaroArms and Bluetooth Gage are certified using calibration procedures developed in accordance with ASME B89 4 22

FARO Laser Trackers are certified following FARO internal procedures developed in accordance with ISO9001 2008. The ASME 889.4.19 System Calibration (Part # 960-02589) is an additional calibration process to cur FARO Standard Calibration (Part # ACC-00). The tracker must be put through our standard calibration first before an ASME 889.4.19 System Calibration.

FARO follows the recommendation of the ASME 889.4 22-2004, Appendix J, in the application of the decision rule to testing results. This appendix states "B89 standards that adopt standards referencing ISO 14253-1 as a normative standard shall explicitly state a different default decision rule, where the 4.1 simple acceptance and rejection rule from 869.7.3.1 shall be the default rule unless a different rule is specified.

#### STANDARD TERMS AND CONDITIONS OF SALE

These standard terms and conditions of sale are the only terms and conditions, oral or written, applying to the sale of equipment. Software, other products or services ('Product') to Purchaser except for additional terms consistent with these standard terms and conditions on prices, quantities, delivery schedules, and the description of the Products as set forth in an order issued by FARO (each, an Order). FARO hereby objects to and rejects any other terms or conditions appearing on, incorporated by reference in or attached to any purchaser der, acceptance, acknowledgement, invoce, transmittal or other document and FARO s acceptance of any Order is expressly made conditional on Purchaser's acceptance of these standard terms and conditions. FARO's failure to object to any provision contained in a document and reactronic form Purchaser shall not be a waiver of these standard terms and conditions. FARO's failure to object to any provision contained in a document or communication from Purchaser shall not be a waiver of these standard terms and conditions. FARO's failure to object to any provision contained in a document on the carlier to Purchaser in the standard terms and conditions. Acceptance of these standard terms and conditions and env Order, both or either of which may be delivered to Purchaser in the Staff or the products of the accepting dese standard terms and conditions. (w) executing or accepting any Order, (w) when Purchaser is aware that FARO has commenced performance thereunder or (iv) taking delivery of any Products.

All capitalized terms used but not defined in the body of this document are defined in Section 10.00

100 Payment of Purchase Price 11 Subject to credit approval by FARO and except as otherwise expressly set forth in an Order, the Purchase Price for Product shall be paid to FARO within thirty (30) days from the date of FARO's invoice. If FARO determines not to extend credit to Purchaser FARO reserves the right to require Purchaser to pay for Product by wire transfer prior to shipment. FARO shall be entitled to issue an invoice upon shipment of Product. FARO has the right to charge interest on late Purchase Price payments at a rate of 15% per annum).
102 Purchaser shall also pay FARO for any and all governmental taxes, charges or duties of every kind (excluding any tax based upon FARO's income) that FARO may be required to pay with respect to the production. transportation export, import, storage, detivery purchase, sale or use of Product Purchaser shall provide FARO in request, with properly completed exemption certificates for any tax or duty from which Purchaser claims an exemption.
103 Purchaser grants to FARO a security interest in all Product sold pursuant to the Order which FARO may perfect by filing a UCC. Financing Statement or by other filings, registrations or notices are apprendicted which are not exclusive:
104 If Purchaser fails to make full payment of the Purchaser price in accordance with the terms set forth in the Order. FARO shall, at its sole option, have the right to the following remedies, which shall be cumulative and not alternative and which are not exclusive:
a) the right to cancel the Order and enter Purchaser's premises to re-take possession of Product, which event Purchaser garees that any down payment of product shall be payable by Purchaser a) tax of a signification of Product shall be payable by Purchaser's premises to re-take possession of Product, which event Purchaser agrees that any down payment of product shall be payable by an one of transportation of Product shall be payable by Purchaser a) the right to cancel the Order and enter Purchaser's pr

upon written demand.
 b) the right to enter Purchaser's premises and remove any Software, components of Product or other items necessary to render Product inoperative;
 c) the right to enter Purchaser's premises and remove any Software, components of Product or other items necessary to render Product inoperative;
 c) the right to enter Purchaser's premises and remove any Software outproved by FARO pursuant to the Warranties set out in Section 4 00 hereof;
 d) the right to pursue any other available remedy; including without imitation suing to collect any remaining balance of the Purchase Price (i.e., accelerate the payment of the Purchase Price, causing the entre balance to immediately become due and payable in [11].
 105 Except as expressly set forth in Section 4 06. FARO does not permit returns on any Product shipped.
 106 No waver by FARO di its rights under these terms and conditions shall be deemed to constitute a wailer of subsequent breaches or defaults by Purchaser. In the event more than one Product is being purchased pursuant to the Order, unless otherwise set forth herein, each payment received by FARO from Purchaser shall be applied pro rata against the cost of each Product rather than being applied to the Purchase shall pay FARO all costs and expenses of collection, suit, or other legal action to enforce the Order, including, but not limited to, all actual attorneys and paralegal fees and collection costs FARO may assign any cause of action that it has against Purchaser without Purchaser's consent.

#### **Delivery and Transportation**

2 00 2 01

2 00 Delivery and Transportation 2 01 Delivery and set forth in the Order are estimates and not guarantees, and are based upon conditions at the time such estimate is given. 2 02 FARO shall not be liable for any loss or damage, whether direct, indirect or consequential, resulting from delivery of Product past the estimated delivery date. If Product is not delivered within 80 days of the estimated delivery date, Purchaser's sole remedy shall be to cancel the Order and to recover from FARO, without interast or penalty, the amount of the down payment or deposit and any other part of the Purchase Price which has been paid by Purchaser. Notwithstanding the foregoing, such right of cancellation shall not estimated delivery dates by the length of such delay. Majeure Event (as defined in Section 9.01). Any delays resulting from a Force Majeure Event shall extend estimated delivery dates by the length of such delay. 203 If there is a shortage of Product. excessive demand for Product or any other reason for which FARO is unable to supply the full amount of Product specified in Purchaser's Order, FARO reserves the right to allocate its available supply of Product among its customers and distributors. The allocation of Product shall be in such a manner and in such amounts as FARO determines in its provide the purchase.

sole discretion 2 04 Res

sole discretion 2 04 Responsibility for all costs and risks in any way connected with the storage, transportation and installation of Product shall be borne entirely by Purchaser. If any disagreement arises as to whether or not damage to Product was in fact caused in storage, in transit or on installation, the opinion of FARO's technical advisors, acting reasonably, shall be conclusive. 2 05 Unless otherwise agreed to by FARO in an Order, Product shall be delivered by FARO at FARO's premises EXW (Ex Works) as defined in Incoterms 2010.

Installation, Operator Training and Maintenance Purchaser shall be responsible for installation of Product, Including, without limitation, the preparation of its premises, the uncrating of Product and setting up of Product for operation. Subject to Section 4.00, Purchaser shall be responsible for all maintenance of Product. 3 00 3 01 3 02

400 Warrantees and Exclusions; Exclusive Remedies and Disclaimers 401 Subject to Section 4 05, FARO warrants that any Product (but excluding Software and services) shall be free from material defects in workmanship or material affecting the fitness of Product for its usual purpose under normal condutions of use, service and maintenance. FARO makes no warranty that any Product will operate in an uninterrupted or error free manner Subject to Section 4 05, FARO warrants that any Software shall operate substantially according to written user documentation provided by FARO. FARO makes no warranty that any Software

The Visual purpose under normal conductors of wates periode antibility according to written user documentation provided by FARO. FARO wrates ne warranty that any Software shall operate in an uninterrupted or error free manner will operate in an uninterrupted or error free manner 403. The warrantices set out in paragraphs 401 and 402 above (together, the 'Warrants') shall expire at the end of the twelve (12) month period commancing on the last day of the calendar month in which Product was delivered to Purchaser (the Warrants') Period.) 404. To properly make a claim under the Warrants' Purchaser must deliver written notice to FARO during the Warranty Period, at FARO's contact information set forth on the Order, of a breach of the Warrants, together with a description of such breach in reasonable detail. Within a reasonable time following receipt of such proper notice FARO shall have Product diagnased by its service is determined by FARO, in its reasonable detail. Within a reasonable time following receipt of such proper notice FARO shall have Product diagnased by its service is determined by FARO, in its reasonable detail. Within a reasonable time following receipt of such proper notice FARO shall have Product diagnased by its service. parts, or repairs available for any breach reported after the expiration of the Warranty Period II. Product is determined by FARO, in its reasonable option of the Warrantes, FARO will, as Purchaser's sole and exclusive remedy, repair or adjust Product to FARO units replace Product with replacement Product or parts therefore at no cost to Purchaser shall pay the cost of service, which shall be the amount that FARO would otherwise charge for an evaluation under a non-warranty service evaluation.
405 The Warranties shall not apply to or cover

a) Any defects in any component of a Product if, in the reasonable opinion of FARO, (i) Product has been improperly stored, installed, operated, or maintained; (ii) the defect was caused by or relats to misuse or extraordi

obtained.

obtained. e) Any defect in or related to Product which FARO cannot duplicate with reasonable effort. f) Any defect are related Product caused by materials, including hardware, software or data not supplied by FARO. g) Any defect caused or resulting from accident, physical, electrical or magnetic stress, failure of electric power, air condition or environmental controls, use in or with defective or non-compatible equipment, hardware, software or data. h) Any defect expendence aused by changes in the operating characteristics of computer systems, hardware or software developed after Product is delivered. j) Any product exponded by Purchaser outside of the United States or Canada.

4.10 FARO does not authorize any person (whether natural or corporate) to assume for FARO any liability in connection with or with respect to Product. No agent or employee of FARO has any authority to make any representation or promise on behalf of FARO, except as expressly set forth herein or in the Order, or to modify the terms or limitations of the Warranties. No verbal statements shall be binding upon FARO. 4.11

The Warranties extend only to Purchaser and are transferable by Purchaser only under the following conditions:

1 The Warrantise extend only to Purchaser and are transferable by Purchaser only under the following conditions:

 Product is currently within the Warranty Penod.
 2 The new owner is, or becomes, a Certified User,
 3. A FARO warranty transfer form is completed and submitted to FARO Customer Service.

 4.12 All claims under the Warranties must originate with Purchaser, or any subsequent owner that becomes a Certified User, and Purchaser will Indemnify, defend and hold FARO harmless from any and all claims, liabilities, damages, costs and expenses for breach of warranty asserted against FARO by any third party.
 4.13 PURCHASER ACKNOWLEDGES THAT IT HAS PURCHASED PRODUCT BASED UPON ITS OWN KNOWLEDGE OF THE USES TO WHICH PRODUCT WILL BE PUT, FARO SPECIFICALLY DISCLAIMS ANY WARRANTY OR LIABILITY RELATED TO THE FITNESS OF PRODUCT FOR ANY PARTICULAR PURPOSE OR ARISING FROM THE INABILITY OF PURCHASER TO USE PRODUCT FOR ANY PARTICULAR PURPOSE OR ARISING FROM THE INABILITY OF PURCHASER TO USE PRODUCT FOR ANY PARTICULAR PURPOSE or an equal opportunity employer. All candidates for employment will be considered without regard to race, color, religion, sex, national origin, physical or mental disability, veteran status, or any other basis protected by applicable federal, state or local law.

Limitations of Liability
500 Limitations of Liability
501 In no case shall FARO be liable for any indirect, special, incidental, punitive or consequential damages arising from any cause whatsoever, whether based in contract, tort including without limitation neglogance), stinct product liability or any other theory of law (including without limitation theories of equilable relief), including, but not limited to, injury to or death of any operator or other person, damage or loss resulting from inability to use Product, increased operating costs, loss of profits or revenues, loss of software or data, any cost or expense of providing to revenues, loss of software or data, any cost or expense of providing tor indirect, special, incidental, punitive and consequential damages extends to any damages which may be suffered by third parities, including without limitation, caused directly or indirect) resulting from indirect, special, incidental, punitive and consequential damages extends to any damages which may be suffered by third parities, including without limitation, caused directly or ndirectly resulting from test results or data product or any other results and consequential damages extends to any damages which may be suffered by third parities, including without limitation, caused directly or ndirectly resulting from test results or data product or any other released in contract, tort (including without limitation, caused directly or ndirectly resulting from any cause whatsoever, whether based in contract, tort (including without limitation, caused directly or ndirectly resulting from any other released in contract, by or daw that here of and Purchase Price received by FARO for the Product to which such liability relates. In all cases, FARO's maximum aggregate liability arising out of or relating to an Order shall not exceed the augregate amounts paid by Purchaser lo FARO under such Order.
5.02 The imitations of liability in this Section apply even if FARO had nolice of the possibility of

6.00 Design Changes
 6.01 Product is subject to changes in design, manufacture and programming between the date of the Order and the actual delivery date.
 6.02 FARO reserves the right to implement such changes without Purchaser's consent. Notwithstanding the foregoing, nothing contained herein shall be construed as obligating FARO to include such changes in Product provided to Purchaser

700 Intellectual Property
701 As between FARO and Purchaser, FARO owns all ownership in all FARO Intellectual Property, and Purchaser shall not own or acquire any right, title or interest in any FARO Intellectual
Property
FARO grants Purchaser only a limited, non-exclusive, non-transferable license to use any Software in object code form only and, unless otherwise set forth in an Order or approved in writing
by FARO, only with Product in which such Software is installed or embedded.
702 Purchaser acknowledges and agrees that the Software ontains trade secrets, and confidential and proprietary information, of FARO, and shall maintain all Software is contained.
703 no swith Product in which such Software is installed or embedded.
704 Purchaser uses with respect to its own similar information, which shall be no less than a reasonable degree of care. Purchaser shall not, in whole or in part, reproduce or duplicate (other than that which is necessary and incidental to the ordinary use of the Software in compliance with these terms and conditions, or for purpose of making one (1) archival or back-up copy of the Software). Everyse engineer, sell, transfer, assign, sublicense, lesse, rent or use in connection with a service burse or others. In any manner the Software in which shall be of the Software, or any notify therein, will result in irreparable harm to FARO, and thal FARO shall be entitled to damages, lost profits, attempt's lees. costs, expenses, and injunctive relief. Including without limitation temporary restraining orders, preliminary injunctions from any such unauthorized use.
703 Purchaser shall forthwith execute any further assurances in the form of non-disclosure or licensing agreements which may reasonable be required by FARO.

#### 6 00 Indemnification

buck incomminication Purchaser will define the property or injury or death of persons caused by or ansing out of Purchaser's (and/or any of Purchaser's employee's agent's affiliate's and customer's) distribution, storage, handling, use, or disposal of Product or caused by or (b) ansing out of: (ii) any tore injury or death of contract by Purchaser's employee's agent's affiliate's and customer's) distribution, storage, handling, use, or disposal of Product or caused by or any otion of contract by Purchaser, (ii) any acts or omissions of Purchaser (and/or any of Purchaser), or (iii) any acts or omissions of Purchaser (and/or any of Purchaser), or (iii) any acts or omissions of Purchaser (and/or any of Purchaser), and (iii) any willful misconduct or any volation by Purchaser (and/or by any of Purchaser, affiliates and customers) of any applicable law, rule or regulation.

900 Force Majeure/ Entire Agreement / Governing Law / Miscellaneous
901 FARO shall not be lable for any loss, damage, detention or delay due directly or indirectly to any cause beyond FARO's control (a 'Force Majeure Event'), including without limitation, comptiance with any nues, regulations, orders or instructions of any federal state, county, municipal or other government or any department or agency thereof acts of god, acts or omissions of Purchaser, acts of civil or military authonties, frequlations, orders or instructions of any federal state, county, interces.
902 These terms and conditions and the Order into which they are incorporated by reference constitute the entire agreement between FARO and Purchaser in respect to Such Order.
903 No representations or warranties by FARO, express or implied, except for those contained herein, and these terms and conditions shall be owere FARO and Purchaser with respect to such Order.
903 No representative of FARO has any authority to modify, alter, detete or add to any of the terms or conditions hereof. Any such modifications shall be void and of no force and effect.
903 No representative of FARO has any authority to modify. alter, detete or add to any of the Isaws of the State of Forda, Unided States of America, regardless of the laws that might otherwise govern under applicable principles of conflicts of laws thereof. Purchaser and FARO agree that the sole and exclusive jurisdiction and venue for purposes of any and all lawsuits, disputes, causes of action, arbitrations or mediations and all lawsuits, disputes, causes of Corner or purposes of any and all lawsuits, disputes, causes of action, arbitrations or mediations and all laws there of Purchaser and FARO agree that the sole and exclusive jurisdiction and venue for purposes of any and all lawsuits, disputes, causes of action, arbitrations or mediations and all lawsuits, disputes, causes of action, arbitrations or mediations and all be in either (a) the United States District Court for th

Orange County, Florida 905 These conditions shall not be construed more strictly against one party than another as a result of one party having drafted said instrument. 906 If any provision of these terms and conditions or the Order is held invalid or unenforceable by any court of competent jurisdiction, the other provisions of these terms and conditions and the Order shall remain in full force and effect. Any provision of these terms and conditions or the Order held invalid or unenforceable only in part or degree will remain in full force and effect. Any provision of these terms and conditions or the Order held invalid or unenforceable. 907 FARO AND PURCHASER HEREBY IRREVOCABLY WAIVE THE RIGHT TO A TRIAL BY JURY IN ANY ACTION, PROCEEDING OR COUNTERCLAIM (WHETHER BASED IN CONTRACT, 708 TORT OR OTHERWISE) ARISING OUT OF, UNDER OR IN CONNECTION WITH THE ORDER OR THESE TERMS AND CONDITIONS, OR ANY COURSE OF CONDUCT, COURSE OF DEALINGS, 51ATEMENT OR ACTION RELATED THERETO OR HERETO. 9 08 Any claim, action, suit or other proceeding initiated by Purcheser in connection with any Product must be brought within one year after delivery to Purchaser of the applicable Product to which such claim, action, suit or other proceeding relates. 9 09 Purchaser shall not export or re-export any Product in violation of applicable faw, rules or regulations.

#### 10.00 Definitions

 10 00
 Definitions

 10 01
 Centrided User' means any person who has completed at full session of product-specific training for Product.

 10 02
 'FARO' means FARO Technologies, Inc.

 10 03
 'FARO' means FARO Technologies, Inc.

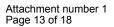
 10 04
 'FARO' intellectual Property' means all intellectual property nghts relating to any Product, including without limitation, patents, copyrights, trademarks, trade secrets, and know-how, and any derivative works, improvements, modifications, repars, maintenance, enhancements and updates of any Product.

 10 04
 'Purchaser' means the party buying Product and who is legally obligated under the Order

 10 05
 'Software' means all computer programs, disk drive directory organization and content, including without limitation the devices containing such computer programs disk drive directory organization and content, sold pursuant to the Order

 10 06
 'Purchase Proc' means the agreed-upon price of Product set lorth in the Order

 10 07
 'Third Party Product' shall mean any equipment, products, Software or services of a third party that FARO sets or makes available to Purchaser under an Order



QUOTE



5870 Tennyson Street, Arvada, Colorado 80003 303-427-5700 | Fax 303-427-5725 | sales@wanco.com

FOR: Theresa "Terry" Basden Staff Support Specialist III Accounts Payable/Purchasing Coordinator Greenville Police Department City of Greenville, NC 252-329-4323

QUOTE NO.:	
TODAY'S DATE:	2/17/2017
OUOTE EXPIRES:	

VANCO CONTACT	SHIPPING METHOD	SHIPPING TERMS	DELIVERY DATE	PAYMENT TERMS	DUE DATE	
Jeff Hilliard	Flat Bed	FOB Denver TBD		Net 30	TBD	
		100000				
		SPECIAL INS	TRUCTIONS			
			5		6.00 B.	

QTY	ITEM NO.	DESCRIPTION	UNIT PRICE	LINE TOTAL
1	WVT3-PD	Wanco mini 3 line board, 96"X55" cabinet size, NTCIP compliant, hand crank tower, 2" ball hitch, 4-6V batteries, 130 watt solar panel, 15 AMP on-board charger, blue and white body assembly	\$14,500	\$14,500
1	Radar	Radar option	\$900	\$900
1	Data	Counts and logs traffic	\$1,600	\$1,600
			4	
			SUBTOTAL	\$17,00
			FREIGHT	\$
			TOTAL	\$17,00

To ensure prompt processing of your accepted quotation, please sign below and return this form to your Customer Service Representative.

I hereby accept this quotation:	10.00	Date	
Please print name:	PO or Ref. #		
Quotation prepared by: Jeff Hilliard			

					Attachment number 1 Page 14 of 18
	<b>MPH Indu</b> 316 East 9th. St Owe 866-629- Fax 270-68 klconrad@mphine	ensboro, KY 4230 9250 5-6288	)3	Date 02/20/17	QUOTE Quote Number AAAQ20703
On Behalf c	Greenville Police Department Tina Oxendine 500 S. Greene Street Greenville, NC 27835 Email: poxendine@greenvillenc.gov Phone: (252)329-4152 Fax: If MPH Industries I am pleased to present the follow ud to be an " American Made Product Company "	500 Gre Pho Fax	a Oxendine ) S. Greene S eenville, NC 2 one: (252)32 c:	treet 7835 29-4152	
		Terms	Rep	P.O. Numbe	r
		N30	Toni	T.O. Humbe	
Qty	Description		U	nit Price	Ext. Price
1       Speed Patrol 18" Trailer Includes Weatherproof Display with Lexan Impact-Resistant Window and 2 Digit, 18 in high Red or Amber LED's Approach-Only K-Band Radar, Automatic Dimming for better night viewing, One 12V battery with charger, 1 Screw-type Jack and 2 Adjustable Stabilizer Jacks, 14in tires and leaf-spring suspension, 2 in ball hitch on a fixed tongue, 2 in. square tube frame with lockable storage box, white graffiti-resistant powdered coating, 2 yr limited factory warranty on radar and display, 1 yr warranty on trailer components and Operators Manual.       \$5,921.00       \$5,921.00					
	** Optional Equipment Below Not Included in Above T	railer Package **			
1	SpeedView Traffic Data Collections Computer			\$833.00	\$833.00
1	20 Watt Solar Panel			\$495.00	\$495.00
0	Additional Stan Batteries w/cables			\$202.00	\$0.00
0	Motion Detector Alarm			\$145.00	\$0.00
0	Timer(12V, 24hr)			\$80.00	\$0.00
0	New Style LED Strobes ( Red, White, Blue, Amber ) M	lix or Match Pairs		\$463.00	\$0.00
0	Each Individual Numerical Speed Limit Signs			\$55.00	\$0.00
1	Set of Numerical Speed Limit Signs			\$225.00	\$225.00

--;

4

Attachment number	1
Page 15 of 18	

Qty Description	Unit Price	Ext. Price
	SubTotal	\$7,474.00
	Sales Tax	\$523,18
	Shipping	\$350.00
	Total	\$8,347.18

If we can be of further service to you please do not hesitate to contact me.

Kelly Conrad MPH District Sales Manager klconrad@mphindustries.com Cell 270-313-6980

1.0

# **TASER** International

Protect Life, Protect Truth,

17800 N 85th St. Scottsdale, Arizona 85255 United States Phone: (800) 978-2737 Fax:

David Anderson (252) 329-4300 danderson@greenvillenc.gov



## Quotation

Quote: Q-105533-1 Date: 3/7/2017 1:15 PM Quote Expiration: 7/28/2017 Contract Start Date\*: 3/7/2017 Contract Term: 1 year

> AX Account Number: 109215

Bill To: Greenville Police Department - NC 500 S. GREENE STREET GREENVILLE, NC 27858 US Ship To: David Anderson Greenville Police Department - NC 500 S. GREENE STREET GREENVILLE, NC 27858 US

SALESPERSON	PHONE	EMAIL	DELIVERY METHOD	PAYMENT METHOD
Matt Deane		mdeane@taser.com	Fedex - Ground	Net 30

\*Note this will vary based on the shipment date of the product,

Hardware

11

QTY	ITEM#	DESCRIPTION	UNIT PRICE	TOTAL BEFORE DISCOUNT	DISCOUNT (\$)	NET TOTAL
35	11003	HANDLE, YELLOW, CLASS III, X26P	USD 964.05	USD 33,741.75	USD 0,00	USD 33,741.75
35	11501	HOLSTER, BLACKHAWK, RIGHT, X26P	USD 57.04	USD 1,996.40	USD 0.00	USD 1,996.40
35	22011	APPM, BATTERY PACK, AUTO SHUT OFF, X2/X26P	USD 70.54	USD 2,468.90	USD 0,00	USD 2,468.90
Hardware Total Before Discounts:			USD 38,207.05			

Hardware Net Amount Due: USD 38,207.05

Subtotal	USD 38,207.05
Estimated Shipping & Handling Cost	USD 458.48
Estimated Tax	USD 2,674,49
Grand Total	USD 41,340.02

## TASER International, Inc.'s Sales Terms and Conditions for Direct Sales to End User Purchasers

By signing this Quote, you are entering into a contract and you certify that you have read and agree to the provisions set forth in this Quote and TASER's Master Services and Purchasing Agreement posted at <u>www.taser.com/legal</u>. You represent that you are lawfully able to enter into contracts and if you are entering into this agreement for an entity, such as the company, municipality, or government agency you work for, you represent to TASER that you have legal authority to bind that entity. If you do not have this authority, do not sign this Quote.

Signature:	 Date:	
Name (Print):	 Titie:	

Quote: Q-105533-1

PO# (if needed):

Please sign and email to Matt Deane at mdeane@taser.com or fax to

#### THANK YOU FOR YOUR BUSINESS!

'Protect Life' and © are trademarks of TASER International, Inc., and TASER® is a registered trademark of TASER International, Inc., registered in the U.S. © 2013 TASER International, Inc. All rights reserved.



## Quotation 13224B

Quotation Date: January 19, 2017 Lenco Tax ID#: 04-2719777

10 Betnr Industrial Drive – Pittsfield, MA 01201 PH (413) 443-7359 – FAX (413) 445-7865

111(11) = 2007-014 (11)	
GRLNC	F.O.B.: Greenville, NC
	Ship Via: Common Carrier
Greenville Police Department	Payment Terms: Net 30 Days
500 S Greene St.	Estimated Completion: 210 - 240 Days ARO
Greenville, NC 27834	Inspection & Acceptance: At Lenco's Facility, Pittsfield, MA

Terms and Conditions: 1) Transfer of Vehicle Certificate of Origin to New Owner Done Upon Receipt of Payment in Full. 2) Lenco Does Not Collect Tax or Register Vehicles with DMV. 3) Cooperative Purchasing available under Lenco's GSA Contract# GS-07F-169DA or the 1122 Program. 4) Acceptance of this Quotation or entering into a purchase agreement with Lenco, the purchaser agree's to Lenco's full Terms and Conditions of Sale, available upon request.

Item:	Product #	Commercial	Net Price
Lenco BearCat (4WD, Rotating Hatch; Counter Balanced)	BC55003	\$209,255.79	\$198,793.00
US State Department Armor Level E			
Options:	<u>†</u>		
Diesel Engine, 6.7L Turbo	BCDLEN	8,557.89	8,130.00
Rear A/C - Heating System: Auxiliary	BCAC	2,014.74	1,914.00
Extreme Heat Reducing Insulation & Sound Reduction Pkg	BCEXHT	2,151.58	2,044.00
22.5" Tire and Wheel Upgrade	BCTWU	9,263.16	8,800.00
Ballistic Skip Round Shield (2)	BCBSRS	4,075.78	3,872.00
Front Mounted Receiver with Ram Post and Plate	BCFRAM	4,735.79	4,499.00
Hydraulic Ram Upgrade	BCHYDRAM	5,768.42	5,480.00
Gas Injector Unit	BCGIU	8,653.68	8,221.00
Plasma Rope (2)	BCPLAS2	1,058.94	1,006.00
4-Door Configuration	BC4DR	8,271.58	7,858.00
AC-DC Power Inverter 2k Watt w/ Battery Charge Feature	BCPINV36	5,728.42	5,442.00
Net Savings	\$13,476.77	\$269,535.77	\$256,059.00
		FOB Greenville, NC	\$3,500.00
Total C	ost of (1) Lenco BearCa	t FOB Greenville, NC	\$259.559.00

#### **Specifications Subject to Change**

WARNING: Information Subject to Export Control Laws

The technical data in this document is restricted by the Arms Export Control Act (Title 22, U.S.C., Sec 2751, et seq.) or the Export Administration Act of 1979, as amended, Title 50, U.S.C., App. 2401 et seq. and which may not be exported, released or disclosed to non-U.S. persons (i.e. persons who are not U.S. citizens or lawful permanent residents ["green card" holders]) inside or outside the United States, without first obtaining an export license. Violations of these export laws are subject to severe civil, criminal and administrative penalties.

THE WRITTEN APPROVAL OF THE DIRECTORATE OF US DEFENSE TRADE CONTROLS AND LENCO INDUSTRIES, INC. MUST BE OBTAINED BEFORE RESELLING, TRANSFERRING, TRANSSHIPING, OR DISPOSING OF A DEFENSE ARTICLE TO ANY END USER, END USE OR DESTINATION OTHER THAN AS STATED ON THIS LENCO QUOTE OR THE SHIPPER'S EXPORT DECLARATION IN CASES WHERE AN EXEMPTION IS CLAIMED UNDER THIS SUBCHAPTER ITAR 123.9(A).

WE ARE PLEASED TO SUBMIT THE ABOVE QUOTATION FOR YOUR CONSIDERATION. SHOULD YOU PLACE AN ORDER, BE ASSURED IT WILL RECEIVE OUR PROMPT ATTENTION. THIS QUOTATION IS VALID FOR 30 DAYS. THEREAFTER, IT IS SUBJECT TO CHANGE WITHOUT NOTICE. ACCEPTANCE OF PROPOSAL – The above prices are satisfactory and are hereby

accepted. You are authorized to do the work as specified. Payment will be made as outlined above.

LENCO INDUSTRIES, INC.

Authorized

Signature:

Please sign and return

Authorized Signature:

PROPRIETARY

ma James A Masserv

Thank You



# PITT COUNTY, NORTH CAROLINA OFFICE OF THE SHERIFF NEIL ELKS, SHERIFF

Chief Mark Holtzman Greenville Police Department PO Box 7207 Greenville, NC 27835

Re: Purchase of an Armored Rescue Vehicle

Dear Chief Holtzman:

I am writing in support of the purchase and partnership in use of an armored rescue vehicle for the Greenville Police Department. I share your vision for providing our community and law enforcement officers with the safety equipment needed to both rescue someone in harm's way and to provide the highest level of protection to our law enforcement community in Pitt County.

I recognize the issues surrounding the purchase of an armored vehicle for use by our law enforcement agencies and agree to work within the guidelines we will develop to ensure it is used in a manner that will not undermine the relationship our law enforcement officers have with our community. As such, I wish to pledge \$20,000.00 toward the purchase of the armored rescue vehicle.

Sincerely,

Neil Elks, Sheriff

MAILING ADDRESS POST OFFICE BOX 528 GREENVILLE, NORTH CAROLINA 27858 OFFICE: (252) 902-2800 FAX: (252) 830-4166 STREET ADDRESS 100 WEST THIRD STREET GREENVILLE, NORTH CAROLINA 27858



Mark Holtzman Chief of Police

March 29, 2017

Barry Stanley Chief of Police Ayden, NC Police Department 4144 West Avenue Ayden, NC 28513

To whom it may concern:

The Greenville Police Department is exploring the purchase a Lenco Bearcat armored rescue vehicle. The Bearcat has been proven on numerous occasions to be a lifesaving resource during crisis situations. In support of the Pitt County Mutual Aid Agreement, the Greenville Police Department has responded to each town or jurisdiction within Pitt County when requested. As a regional responder, we will continue to support each jurisdiction when requested for critical incidents. The availability of an armored rescue vehicle will only improve the police Services provided throughout Pitt County and the surrounding region. The Greenville Police Department is not seeking funding from any of its regional partners; however, we are seeking support from those communities that we would assist in times of crisis. As a signatory of this letter, I recognize the importance of having immediate access to an armored rescue vehicle and support the purchase as part of the ongoing effort to improve the emergency capabilities available in Pitt County.

Chief of Police Ayden, NC Police Department



Mark Holtzman Chief of Police

March 29, 2017

Bryan P. Cauley Chief of Police Grifton, NC Police Department 6881 South Highland Avenue Grifton, NC 28530

To whom it may concern:

The Greenville Police Department is exploring the purchase a Lenco Bearcat armored rescue vehicle. The Bearcat has been proven on numerous occasions to be a life-saving resource during crisis situations. In support of the Pitt County Mutual Aid Agreement, the Greenville Police Department has responded to each town or jurisdiction within Pitt County when requested. As a regional responder, we will continue to support each jurisdiction when requested for critical incidents. The availability of an armored rescue vehicle will only improve the police Department is not seeking funding from any of its regional partners; however, we are seeking support from those communities that we would assist in times of crisis. As a signatory of this letter, I recognize the importance of having immediate access to an armored rescue vehicle and support the purchase as part of the ongoing effort to improve the emergency capabilities available in Pitt County.

Chief of Police Grifton, NC Police Department



Mark Holtzman Chief of Police

December 2, 2016

Donnie Greene Chief of Police Farmville, NC Police Department 3672 North Main Street Farmville, NC 27828

To whom it may concern:

The Greenville Police Department is exploring the purchase a Lenco Bearcat armored rescue vehicle. The Bearcat has been proven on numerous occasions to be a life-saving resource during crisis situations. In support of the Pitt County Mutual Aid Agreement, the Greenville Police Department has responded to each town or jurisdiction within Pitt County when requested. As a regional responder, we will continue to support each jurisdiction when requested for critical incidents. The availability of an armored rescue vehicle will only improve the police Department is not seeking funding from any of its regional partners; however, we are seeking support from those communities that we would assist in times of crisis. As a signatory of this letter, I recognize the importance of having immediate access to an armored rescue vehicle and support the purchase as part of the ongoing effort to improve the emergency capabilities available in Pitt County.

Chief of Police Farmville, NC Police Department



Mark Holtzman Chief of Police

December 2, 2016

Ryan Willhite Chief of Police Winterville, NC Police Department 2571 Railroad Street Winterville, NC 28590

To whom it may concern:

The Greenville Police Department is exploring the purchase a Lenco Bearcat armored rescue vehicle. The Bearcat has been proven on numerous occasions to be a lifesaving resource during crisis situations. In support of the Pitt County Mutual Aid Agreement, the Greenville Police Department has responded to each town or jurisdiction within Pitt County when requested. As a regional responder, we will continue to support each jurisdiction when requested for critical incidents. The availability of an armored rescue vehicle will only improve the police Department is not seeking funding from any of its regional partners; however, we are seeking support from those communities that we would assist in times of crisis. As a signatory of this letter, I recognize the importance of having immediate access to an armored rescue vehicle and support the purchase as part of the ongoing effort to improve the emergency capabilities available in Pitt County.

Chiéf of Police Winterville, NC Police Department





# City of Greenville, North Carolina

Meeting Date: 6/5/2017 Time: 6:00 PM

Title of Item:	Dormitory-Style Student Housing - Approach to Public Input and Solicitation for Consultant
Explanation:	<b>Abstract:</b> At their May 8, 2017 meeting, City Council directed staff to (1) look into potential vendors to conduct a study on dormitory-style student housing and report back to Council in June, and (2) begin a public input process.
	<b>Explanation:</b> Recent rezoning requests to allow various types of student housing projects have generated much discussion among Council Members and throughout the community. There have been specific areas of concern regarding the number and location of dormitory-style student housing complexes that are developed within and outside of the core ECU campus area. Before proposed amendments are promulgated to amend the zoning map, table of uses or zoning ordinance text, Council asked staff to research the cost to have a study commissioned that would determine whether or not the market for dormitory-style student housing is currently overbuilt or will be saturated after programmed projects in various stages of review and construction are completed. Consensus by Council discussion was also to solicit public input regarding the current status of student housing.
	<ol> <li><u>Consultant</u>. During the May 8, 2017 Council meeting, staff presented a summary of a study commissioned for the City of Auburn, Alabama, that addresses similar concerns as Greenville in Auburn around the University of Auburn and throughout the city. Staff contacted both Auburn's City staff and the real estate research consultant Auburn used and determined the initial 2013 study had a professional fee of \$14,500. Staff recommends Council approve a contract price for a similar study in Greenville for a not-to-exceed fee of \$20,000. Attached is a draft Request for Qualifications that includes a scope of services similar to the report prepared for the City of Auburn, Alabama.</li> <li><u>Public Input</u>. To gather input by the public, as recommended by City</li> </ol>
	2. <u>Public input</u> . To gather input by the public, as recommended by City

2. <u>Public Input</u>. To gather input by the public, as recommended by City Council, staff recommends one public input session during a weekday in City Hall's 3rd floor gallery in June; one public input session in the evening in City

	Hall's 3rd floor gallery in June; a public input item during a scheduled public hearing of the Planning and Zoning Commission on July 18; and an online survey on the City of Greenville website throughout the months of July and August. The scope of services for the real estate research consultant will also include a public input session in early September.
Fiscal Note:	The estimated consultant fee is \$20,000, which is not in the City's current budget. Attached is a DRAFT Request for Qualifications that includes a recommended scope of services. If Council approves this outline, dates will be firmed up in the draft RFQ.
<u>Recommendation:</u>	Seek direction from City Council to (1) authorize the City to issue a Request for Qualifications to commission a student and market-rate housing analysis to determine whether the market is or will become saturated based on existing and programmed dormitory-style student housing projects and (2) approve a series of public input sessions as outlined above.

Viewing Attachments Requires Adobe Acrobat. <u>Click here</u> to download.

#### Attachments / click to download

Student and Market Rate Apartment Housing Analysis RFQ 1052451



Find yourself in good company

# DRAFT #2, 5/26/2017

# **Community Development Department Request for Qualifications (RFQ)**

Date of Issue: \_\_\_\_\_\_ Due Date: \_\_\_\_\_

# **Student and Market-Rate Apartment Housing Analysis**

Through this RFQ the City of Greenville is soliciting Requests for Qualifications from Real Estate Research and Consulting firms to prepare a student and market-rate housing analysis in the City of Greenville, NC.

Contact Information:

City of Greenville Financial Services/Purchasing Attention: Denisha Harris, Purchasing Manager Post Office Box 7207 201 West Fifth Street Greenville, NC 27835-7207 dharris@greenvillenc.gov

## REQUEST FOR QUALIFICATIONS

## CITY OF GREENVILLE, NORTH CAROLINA STUDENT AND MARKET-RATE APARTMENT HOUSING ANALYSIS

#### **<u>1.0</u>** Introduction

The City of Greenville, North Carolina, is seeking a qualified and experienced real estate research consultant to assist in conducting and preparing a student and market rate apartment housing analysis in the City of Greenville to ascertain whether the supply of private dormitory developments, existing and approved for construction, have saturated or will saturate the housing market.

#### 2.0 Project Scope and Budget

<u>PROJECT SCOPE:</u> Responders must prepare a preliminary scope of work and project schedule to achieve the following requirements. A preliminary scope of work must be included in the overall response. The City and the selected consultant will determine the final scope of work following selection. The selected consultant will, at a minimum:

- 1. Develop a timeline for the completion of the Housing Analysis, with clear deadlines and specific action items identified for each task or phase identified in the scope.
- 2. Establish and implement a community outreach and information strategy to ensure appropriate resident, business and City staff involvement is present throughout the research process. The public outreach efforts will help to establish and prioritize goals and strategies to meet the community's vision.
- 3. Prepare for and present preliminary and final report findings to the Planning and Zoning Commission and City Council for public input.
- 4. Facilitate meetings and calls with City staff to provide progress and solicit input. Meetings are expected to be held at an average of one meeting every six months throughout the planning and adoption process.
- 5. The scope of the housing study shall include a complete analysis of the rental market for students with a minimum of the following considerations: a field survey of modern apartments; an analysis of area housing; profile data; an analysis of the area economy; a demographic analysis; and recommendations for development.
  - a. <u>Field Survey</u>: Conduct a survey of modern apartments includes a cross-analysis of vacancies by rents, a survey of unit and project amenities, and a rent/value analysis.

- b. <u>Area Housing Analysis</u>: Conduct an analysis of housing demand that includes a study of support by both growth and internal mobility. Analyze existing housing using the most recent census material.
- c. <u>Profile Data</u>: Conduct case studies of student-oriented housing projects at universities and colleges throughout the country. This information, which included questions regarding unit size and features, project amenities, roommate preferences, rent, student profiles, and residing characteristics, is incorporated into the analysis and report.
- d. <u>University Profile</u>: Conduct interviews with East Carolina University officials and reviewed student demographic information while completing a university profile. The profile includes general information, housing characteristics, enrollment, a profile of the student body, tuition and fees, available transportation, and review of area attractions.
- e. <u>Economic Analysis</u>: Major employers, utilities, banks, savings and loans, and media that serve the area should be listed in the study. The information should be used to create a map showing school, shopping, and employment areas in relation to the University.
- f. <u>Demographic Analysis</u>: The study includes an analysis of demographic characteristics of the student population and identifies any trends that may impact the development of student housing at the subject site. Enrollment trends have also been evaluated.
- g. <u>Key Interviews</u>: Interviews regarding the perception of housing, recent development trends, planned and proposed developments and local conditions were conducted with city and county officials, area property owners and developers, major employers and human resource directors, major institutions such as schools and hospitals and real estate professionals.
- h. <u>Case Study of Universities</u>: Colleges and universities in the south/southeast United States were identified for comparison of key indicators and ratios impacting student housing in Greenville.

<u>PROJECT BUDGET:</u> The City's budget for the Housing Analysis is \$20,000.

### 3.0 Submittal Requirements

- 1. Interested firms shall limit their proposal to a maximum of 10 pages and are required to submit the following information:
- 2. A letter of interest.

- 3. An organization chart of the project team including identification of project manager, professional support staff, principal in charge, and known sub-consultant/contractor relationships.
- 4. Statements of qualifications and resumes for project team members with specific mention of related projects including specific knowledge and experience.
- 5. A proposed scope of services and timeline to complete the project.
- 6. A demonstrated record of completing similar projects on schedule and within budget.
- 7. A list of three references and contacts from past or current client relationships involving similar projects.

### 4.0 Submittal Timeline

Interested firms shall deliver one original hardcopy and four electronic (CD or flash drive) submittal packages in a sealed enclosure bearing the name and address of the firm and the project name. Submittals must be received by the Purchasing Manager no later than 4:00 p.m. on\_\_\_\_\_\_ at the following address. Responses may be hand delivered, mailed or delivered via courier. Faxes and e-mails are not accepted and qualification statements received after the deadline will not be considered.

City of Greenville Financial Services/Purchasing Attention: Denisha Harris, Purchasing Manager Post Office Box 7207 201 West Fifth Street Greenville, NC 27835-7207

## 5.0 Criteria for Selection

The evaluation of the proposals for these services will be based on the following considerations and their respective weights for the services listed in the scope of work:

- 30% Experience in providing professional real estate research services.
- 25% Education and experience of professional personnel including sub-consultants, if applicable.
- 25% Past performance on similar type of projects of comparable sized cities.

20% The commitment of the firm, its key project members and proposed sub-consultants to provide requested services in accordance with City of Greenville plans and schedules.

The City of Greenville may choose to short list firms for interview, if determined necessary. The presentations and interviews, if applicable, would be held in (July of 2017. The City will notify applicants of their status in the selection process by (End of July 2017).

Based on an evaluation of all materials and the potential interview process, the City will identify the most qualified firm by (August of 2017) and pursue the development of an agreement covering the scope of services, fees, timetable, performance standards, etc. If an agreement cannot be reached, staff will consider another firm.

Once completed, the agreement with be delivered to the City Manager for execution.

### 6.0 Miscellaneous Provisions

- 1. <u>Ownership of Proposals</u>. Upon delivery, all RFQ's will become the property of the City of Greenville.
- 2. <u>Public Disclosure of All Proposals.</u> All proposals received in response to this RFQ shall become the property of the City. All proposals shall become a matter of public record, and shall be regarded as public records.
- 3. <u>Reasonable Inquiry.</u> The City may conduct any reasonable inquiry to determine the responsibility of the proposer. The submission of a proposal constitutes permission by the proposer for the City to verify all information contained therein. If the City deems it necessary, additional information may be requested from any proposer. Failure to comply with any such request may disqualify a proposer from consideration.

### 7.0 Minority and/or Women Business Enterprise (M/WBE) Program

It is the policy of the City of Greenville to provide minorities and women equal opportunity for participating in all aspects of the City's contracting and procurement programs, including but not limited to, construction projects, supplies and materials purchase, and professional and personal service contracts. In accordance with this policy, the City has adopted a Minority and Women Business Enterprise (M/WBE) Plan and subsequent program, outlining verifiable goals.

The City has established a 4% Minority Business Enterprise (MBE) and 4% Women Business Enterprise (WBE) goal for the participation of M/WBE firms in supplying goods and services for the completion of this project. All firms submitting qualifications and/or proposals agree to utilize minority and women owned firms whenever possible.

### 8.0 Equal Employment Opportunity Clause

The City has adopted an Equal Employment Opportunity Clause, which is incorporated into all specifications, purchase orders, and contracts, whereby a vendor agrees not to discriminate against any employee or applicant for employment on the basis of race, color, religion, sex, national origin or ancestry. A copy of this clause may be obtained at the City Clerk's Office, City Hall, Greenville, NC. By submitting qualifications and/or proposals, the firm is attesting that they are an Equal Opportunity Employer.

Federal law (Rehabilitation Act and ADA) prohibits handicapped discrimination by all governmental units. By submitting a proposal, the vendor is attesting to its policy of nondiscrimination regarding the handicapped.

### 9.0 City of Greenville Local Preference Policy

It is the policy of the City of Greenville to ensure the best overall value in the procurement of goods and services and to support the City's economic development. Therefore, the City of Greenville has adopted a Local Preference Policy which provides a preference to eligible local bidders in the awarding of certain city contracts.

In accordance with the City's Local Preference Policy, being local is a factor to be considered in determining the qualifications of the entity or person submitting a proposal. A copy of the City's local preference policy can be found at <u>http://www.greenvillenc.gov/government/financial-services/purchasing</u>

Questions regarding the City's Local Preference Policy should be directed to the Purchasing Division of the City of Greenville at (252) 329-4664.

### **10.0** Acceptance/Rejection of Proposals

The City of Greenville reserves the right to award to the Firm who will best serve the interests of the City. The City also reserves the right to waive minor variations in the specifications and in the bidding process, as well as to accept in whole or in part such proposal(s) where it deems it advisable in protection of the best interests of the City. The City further reserves the right to accept or reject any or all proposals, and to award or not award a contract based on this proposal.

## 11.0 E-Verify

The firm submitting a proposal shall comply with the requirements of Article 2 of Chapter 64 of the North Carolina General Statutes. Further, if the firm utilizes a sub consultant, the firm shall require the sub consultant to comply with the requirements of Article 2 of Chapter 64 of the North Carolina General Statutes. The firm represents that the firm and its sub consultants are in compliance with the requirements of Article 2 of Chapter 64 of the North Carolina General Statutes.

## **12.0 Iran Divestment Act**

The firm submitting a proposal certifies that it is not on the Iran Final Divestment List created by the North Carolina State Treasurer pursuant to N.C.G.S. 147-86.58. The firm will not utilize on the contract any sub consultant that is listed on the Iran Final Divestment List created by the North Carolina State Treasurer pursuant to N.C.G.S. 147-86.58.

## 13.0 Questions

Questions regarding this Request for Qualifications shall be submitted in writing by (July 2017) to:

City of Greenville Financial Services/Purchasing Attention: Denisha Harris, Purchasing Manager Post Office Box 7207 201 West Fifth Street Greenville, NC 27835-7207 Email: dharris@greenvillenc.gov

Refer to the City of Greenville Purchasing Department website for posted questions and answers associated with this Request for Qualifications at the following address: http://www.greenvillenc.gov/government/financial-services/purchasing-division/current-bid-opportunities



# City of Greenville, North Carolina

Meeting Date: 6/5/2017 Time: 6:00 PM

Title of Item:	Amended Expenditures from North Carolina Department of Commerce
	Downtown Revitalization Grant Funds

**Explanation:** Abstract: In September of 2016, the City Council accepted a \$94,340 downtown revitalization grant from the Rural Economic Development Division of the North Carolina Department of Commerce. The City intended to use these funds to pay Development Finance Initiative (DFI). Due to cost savings on the Imperial site brownfields cleanup, \$61,840 of the \$94,240 grant is available for downtown revitalization projects. The original deadline to spend these funds was March 31, 2017; however, the State extended the deadline for one year. On March 2, 2017, staff received input from the Redevelopment Commission concerning how to spend the additional funds. Staff is seeking City Council approval to spend the money on the projects listed herein.

**Explanation:** In September of 2016, the City Council accepted a \$94,340 downtown revitalization grant from the Rural Economic Development Division of the North Carolina Department of Commerce. The City of Greenville's grant application stated the City intended to use these funds to pay for Imperial site redevelopment planning and related items. With funding in place, the City hired the Development Finance Initiative (DFI) of the UNC School of Government for services in the amount of \$94,000 (plus a 1.5 percent commission). The flat fee included urban design services that were to be completed by a subcontractor.

To expedite the project, the City agreed to hire the urban design firm – J. Davis – directly in the amount of \$24,000, while paying DFI's \$70,000 flat fee separately. Cost savings on the Imperial site brownfields cleanup enabled the City to pay DFI using U.S. Environmental Protection Agency brownfields grant funds. The City used part of the \$94,340 revitalization grant to pay for three other Imperial site redevelopment items: J. Davis (\$24,000), Duncklee & Dunham (\$5,000) to complete environmental consulting services for the Imperial site, and a fence (\$3,500) to protect two historic properties on the site. That leaves \$61,840 for other downtown revitalization items. Eligible expenses under this grant program include:

- Planning costs that will produce a final plan for physical improvements, including architectural and engineering design;
- Streetscape design and implementation;
- Public infrastructure including water, sewer, electric, lighting, sidewalk, traffic, road and/or digital infrastructure improvements;
- Façade or building improvements;
- Wayfinding signage; or
- Art or cultural installations.

The original deadline to expend these funds was March 31, 2017. When the additional \$61,840 in grant funds became available, OED staff met with other City departments and Uptown stakeholders to gather input on program-eligible projects within the Uptown/Dickinson Avenue area, on an expedited basis. Subsequently, the NC Rural Economic Development Division gave municipalities participating in this grant program a one-year extension through March 2018. Among stakeholders and staff, there was consensus to use the grant funds to expedite two high-priority Uptown/Dickinson Avenue projects:

- Uniform, black parking sign poles: to improve wayfinding and streetscape, furthering the City's goal of decluttering and enhancing signage aesthetics
- Banners: to help "brand" Uptown/Dickinson Avenue districts

Other items that stakeholders and staff considered:

- Public art purchases and/or installations
- An information kiosk on Dickinson Avenue

Given additional time, staff sought input from the Redevelopment Commission (RDC) at its May 2, 2017 meeting. The consensus of the RDC is to use these funds on revitalization projects that are already underway and can be implemented immediately. With that in mind, the RDC agreed that the parking signage poles and banners should be included, but the RDC prefers to spend remaining funds on the Hodges Alley improvement project – which is expected to commence this summer – as opposed to purchasing public art or an information kiosk, two projects which will require additional study and/or a (competitive, open) public selection process.

Based on stakeholder and RDC input, staff recommends that the City use the remaining \$61,480 in Downtown Revitalization Grant funds to support the following projects:

Total grant award	\$94,340
Spent	
Imperial Site	-\$32,500
Current balance	\$61,840

#### New items:

Hodges Alley	-\$20,000
Parking (signage poles)	-\$31,651
Banners	-\$10,189
Final balance	\$0

Staff is prepared to complete the project items, as outlined above, within the next few months, pending City Council approval.

Fiscal Note:	Acceptance of these grant funds did not require any additional fiscal commitments from the City; this grant required no local match.
<b>Recommendation:</b>	Staff recommends that City Council approve the program outlined herein.

Viewing Attachments Requires Adobe Acrobat. Click here to download.

Attachments / click to download



# City of Greenville, North Carolina

Meeting Date: 6/5/2017 Time: 6:00 PM

Title of Item:	Proposed Jobs Creation Grant Program
Explanation:	<b>Abstract:</b> Staff presented an outline of a proposed Job Creation Grant program to the City Council Economic Development Committee (CCEDC). The CCEDC was satisfied with the proposal and requested that staff seek City Council input prior to finalizing the program Guidelines.
	<b>Explanation:</b> The City Council Economic Development Committee (CCEDC) requested staff to develop proposals for additional economic development incentives to better position Greenville to attract and locate jobs-producing projects. At CCEDC's May 10, 2017 meeting, staff presented a proposed Job Creation Grant Program. The CCEDC was satisfied with the proposal and requested that staff seek City Council feedback. After incorporating changes suggested by City Council, staff will schedule a public hearing in August to request City Council approval for the final incentive program.
	Staff will discuss the purpose of this incentive program; eligibility requirements; guidelines for which types of economic development projects would automatically be sent to City Council for consideration; the grant amounts that businesses would be eligible to receive; the application process; and a "clawback" provision for the City to recover funds from failing projects.
Fiscal Note:	Approval of a Job Creation Grant Program would require initial seed funding of \$60,000. These funds would be re-directed from the Airport Tax Incentive funds within the Economic Development Budget.
Recommendation:	Staff requests that City Council provide input on the outlined proposal.

Viewing Attachments Requires Adobe Acrobat. <u>Click here</u> to download.

#### Attachments / click to download

**D** Jobs Based Incentive guidelines outline May26

# Outline of Proposed Job Creation Grant Program CITY OF GREENVILLE, NORTH CAROLINA

1). Purpose: to better position Greenville to attract and land competitive economic development projects. The Job Creation Grant will complement the City's existing Capital Investment Grant program as well as the State's economic development incentives. Used prudently, the Job Creation Grant (and the Capital Investment Grant) can help the City to close the deal on competitive economic development projects. Local incentives will not convince a company, or site selector, to take an interest in your market area initially; however, incentives can make a big difference when your city has made it to a company's "short list" for a project.

**2). Eligibility:** is for businesses seeking to open or expand facilities within Greenville city limits; business activities that will create net new full-time jobs<sup>1</sup> (or FTEs) *with benefits* as a function of producing goods and services locally and/or selling them outside of the Greenville M.S.A. (i.e., create "basic" or "export" jobs) are eligible for the Job Creation Grant.

**3.) Guidelines:** Projects that meet or exceed the following minimum job-creation thresholds, in addition to meeting basic eligibility requirements, will be submitted to City Council for Job Creation Grant funding consideration:

- A minimum of 10 net new full-time jobs, or FTEs, that pay at least \$25/hour (total employment compensation); or
- A minimum of 30 net new full-time jobs, or FTEs, that pay at least \$11/hour plus benefits; or
- A minimum of 50 net new full-time jobs, of FTEs for any salary/hourly wage but pays benefits

Projects that are receiving State of NC economic development incentives may also receive a Job Creation Grant. Projects that meet the basic eligibility requirements, but do not meet the above thresholds, may also be awarded funding at the discretion of City Council.

**4). Grant Awards:** Project awards are cash grants, which are paid in three annual installments, over a 36-month grant period. The total amount of grant awards is calculated on the basis of net new jobs created, as outlined below, unless otherwise modified at the discretion of City Council:

- Tier I = \$1,500 per full-time job that provides full benefits (health insurance/medical plan) at any wage level
- Tier II = \$3,000 per full-time job that pays over \$25/hour

<sup>&</sup>lt;sup>1</sup> Net job creation refers to the net result of all hiring minus voluntary and involuntary separations. Businesses that create new job openings, which are not expected to displace similar positions within the existing local employment base, are creating net new jobs. On the other hand, if a local company, which employs 100 workers, decides to move across town to a new, state-of-the-art facility that enables the company to maintain or increase production while employing only 75 workers, this project would actually result in a net *loss* of 25 jobs for the community (although the project would figure to generate positive economic impacts as well). A more complicated example is when a new company moves into the city, promising to create 50 new jobs, but is expected to put considerable competitive pressure on an existing local company that employs 50 workers; it's unlikely that all 100 employees will still be working two or three years later. In such cases, the City Council might estimate that the new company will really create about 25 net new jobs and award a Job Creation Grant based on that estimate.

If a company creates a combination of Tier I and Tier II jobs, the total grant amount will be determined by combining the subtotals from Tier I and Tier II jobs created, unless modified at the discretion of City Council.

Companies receiving Job Creation Grants shall provide annual reports to the Office of Economic Development demonstrating the total number of full-time employees in the last month of the reporting period and total salary/benefits paid for the entire 12-month period:

- First Annual Report: 12 months from the date of the grant award
- Second Annual Report: 24 months from the date of the grant award
- Third (and Final) Annual Report: 36 months from the date of the grant award

If the company reaches its job creation and wage targets for each reporting period, then the cash grants will be awarded as follows:

- First installment (12th-month) = 1/3 of total grant award
- Second installment (24th-month) = 1/3 of total grant award
- Third installment (36th-month) = 1/3 of total grant award

Once a company has reached all of its job and wage targets after 36 months, it will have received the full amount of the grant award. At the conclusion of the 36<sup>th</sup> month report and final installment, the grant is closed out.

For an explanation of how grant installments are modified in the event that a company does not reach the agreed upon job and wage targets, see section (7). Clawback Provisions.

**5). Examples of "export" industries:** when goods and services are produced locally and then sold predominantly outside of the MSA, it brings wealth back into the local economy. Businesses engaged in these activities are creating value-added jobs, whereas non-wealth producing jobs typically recirculate wealth within a community.

- 1. Manufacturing heavy, light, or artisanal.
- 2. Financial services, high-value back-office operations, or other similar value-added service functions that generate a majority of transactions originating outside of eastern NC; may include customer service operations.
- 3. Corporate or regional headquarters.
- 4. Digital media/simulation/animation.
- 5. Research and development. The conducting of research, development or testing for industrial, scientific, medical, or food/drink products.

OFFICE OF ECONOMIC DEVELOPMENT

**6). Application Process:** businesses interested in applying for either a Job Creation Grant, a Capital Investment Grant, or both programs are requested to submit an application in the form of a letter to the Economic Development Manager (Office of Economic Development). The OED staff will process and review the letter and attachments; work with applicants to provide any additional data that might be pertinent to the application, and then forward the application and OED staff recommendation to the City Manager and City Council Economic Development Committee, respectively, for their consideration. If the CCEDC supports moving forward with the application, staff will submit the application to City Council for approval.

Applicant's letter to the Office of Economic Development should include the following information:

- Name of company
- Description of product produced, production process and/or service provided, and the local project proposed
- Number of new employees at the start of operation and projected jobs 36 months after start of operations
- Anticipated start date of operations
- Average wages to be paid for employees at the start of operation and average estimated wages 36 months after the start of operations
- Annual payroll anticipated at the end of 36 months after the start of operations
- Total investment in land, building and equipment anticipated at the start of operations, and at the end of 36 months after the start of operations

Attachments should include:

- A copy of the company's business plan describing the goals and objectives of the company, current sales, operational costs and employment, and anticipated investments, sales or services, and employment
- Letters of recommendation

**7). Clawback Provision:** the Job Creation Program Grant agreement shall include provisions for the reimbursement of applicable local incentives if the business fails to achieve established job creation and wage scale obligations.

If a company does not reach the agreed-upon job creation and wage targets at either, or both, of the 12-month and 24-month "interim" reporting periods, the 1/3 annual installment for either, or both, periods will be reduced on a prorated basis; however, if the company subsequently reaches its targets at the final, 36-month period, it will receive the full amount of the award, including any amounts previously discounted from the 1/3 annual installments on a prorated basis.

If a company fails to reach its job and wage targets at the 36th-month reporting period, it will forfeit all of its third installment payment and thus its total effective grant award will equal whatever amounts it had received from the 12- and 24-month installments.

The formula for calculating how much of the 1/3 annual installments will be paid is as follows:

- First, calculate the realized total value of the project to the local employment base over the 36<sup>th</sup>-month grant period: e.g. Year 1 total employee compensation for all 12months
- Then use the following equation to determine the clawback amount:

Total salaries + benefits actually paid<br/>(Realized Total Project Value)= % of the Installment paidAgreed Upon Total salaries + benefits<br/>(Promised 36 month Total Project Value)= % of the Installment paid

Grant amount awarded - grant amount earned = Installment payment

- The clawback (reimbursement) provision shall be included in the contract agreement
- The City Manager, with the approval of the City Council, may abrogate or modify provisions contained within the contract for the repayment of incentives, other economic development incentives (e.g., waiver of fees) should the City Manager determine such provisions need modification due to conditions in the general economy, industry specific conditions, in the event of natural disasters, or similar reason