

Engineers & Planners Firm License No. P-1199



CITY OF GREENVILLE

SR-5001CA SAFE ROUTES TO SCHOOLS SIDEWALK IMPROVEMENTS

Greenville, North Carolina

JANUARY, 2017

Revised November 2017 Revised July 2018

Ark Consulting Group Drawing No.: D-1045

PHONE

WEB

CITY OF GREENVILLE SR-5001CA SAFE ROUTES TO SCHOOLS SIDEWALK IMPROVEMENTS

GREENVILLE, NORTH CAROLINA

JANUARY, 2017 Revised November 2017 Revised July 2018

Drawing No. D-1045



Bryan C. Fagundus, P.E.

SR-5001CA Safe Routes to Schools Sidewalk Improvements

CITY OF GREENVILLE SAFE ROUTES TO SCHOOLS SIDEWALK IMPROVEMENTS

CONTRACT PROPOSAL

TIP NUMBER: SR-5001CA

FEDERAL AID NO.: SRS-0220(74)

COUNTY: PITT

DESCRIPTION: CONSTRUCTION OF SIDEWALK IMPROVEMENTS ALONG E. FIFTH STREET;

MEMORIAL DRIVE FROM ARLINGTON BOULEVARD TO MILLBROOK ROAD;

SKINNER STREET AND NORRIS STREET TOGETHER WITH STREET

IMPROVEMENTS IN THE E. FIFTH STREET, MEMORIAL DRIVE AND SKINNER STREET PROJECT AREAS. THE PROJECT INCLUDES GRADING, DRAINAGE, PAVING, CURB & GUTTER, TRAFFIC CONTROL, PAVEMENT MARKINGS, EROSION CONTROL, STRUCTURES, AND OTHER RELATED ITEMS SHOWN

ON THE PLANS.

DATE OF ADVERTISEMENT: __July 3-8, 2018

PRE-BID MEETING: <u>July 24, 2018 at 2</u>:00 PM

BID OPENING: August 7, 2018 at 2:00 PM

*** NOTICE ***

ALL BIDDERS SHALL COMPLY WITH ALL APPLICABLE LAWS REGULATING THE PRACTICE OF GENERAL CONTRACTING AS CONTAINED IN CHAPTER 87 OF THE GENERAL STATUTES OF NORTH CAROLINA. FOR CONTRACTS \$30,000 OR MORE, EXCEPT FOR CERTAIN SPECIALTY WORK AS DETERMINED BY THE LICENSING BOARD, BIDDERS ARE REQUIRESD TO BECOME LICENSED BY THE NC LICENSING BOARD. NON-LICENSED BIDDERS ARE PERMITED 60 DAYS AFTER BID OPENING TO OBTAIN PROPER LICENSING FOR THE TYPE OF PROJECT BEING LET. BIDDERS SHALL ALSO COMPLY WITH ALL OTHER APPLICABLE LAWS REGULATING THE PRACTICES OF ELECTRICAL, PLUMBING, HEATING AND AIR CONDITIONING AND REFRIGERATION CONTRACTING AS CONTAINED IN CHAPTER 87 OF THE GENERAL STATUTES OF NORTH CAROLINA.

NAME OF BIDDER

ADDRESS OF BIDDER

RETURN BIDS TO: CITY OF GREENVILLE

ATTENTION: LYNN RAYNOR

PERSON'S TITLE: PROJECT MANAGER

PHYSICAL ADDRESS: 1500 BEATTY STREET, GREENVILLE, NC 27834

ALL BIDS MUST BE RECEIVED PRIOR TO THE DATE AND TIME LISTED ABOVE.

TABLE OF CONTENTS

CONTRACT PROPOSAL	1
TABLE OF CONTENTS	2
NOTICE TO BIDDERS	6
INSTRUCTIONS TO BIDDERS	8
NCDOT STANDARD NOTES (FEDERAL AID) (11/1/12)	10
CHANGES TO THE NCDOT 2012 STANDARD SPECIFICATIONS:	
PROJECT SPECIAL PROVISONS	13
GENERAL	13
CONTRACT TIME AND LIQUIDATED DAMAGES	13
INTERMEDIATE CONTRACT TIME NUMBER 1 AND LIQUIDATED DAMAGES	
PERMANENT VEGETATION ESTABLISHMENT	
NO MAJOR CONTRACT ITEMS:	16
SPECIALTY ITEMS:	16
SCHEDULE OF ESTIMATED COMPLETION PROGRESS	16
DISADVANTAGED BUSINESS ENTERPRISE (LOCAL GOVERNMENT AGENCIES)	17
CERTIFICATION FOR FEDERAL-AID CONTRACTS	
CONTRACTOR'S LICENSE REQUIREMENTS:	31
U.S DEPARTMENT OF TRANSPORTATION HOTLINE	31
CARGO PREFERENCE ACT	31
SUBSURFACE INFORMATION	32
LOCATING EXISTING UNDERGROUND UTILITIES	32
VALUE ENGINEERING PROPOSAL:	32
RESOURCE CONSERVATION AND ENVIRONMENTALLY SUSTAINABLE	
PRACTICES	33
DOMESTIC STEEL	34
TWELVE MONTH GUARANTEE – LGA Projects	34
GIFTS FROM VENDORS AND CONTRACTORS	
LIABILITY INSURANCE	35
EROSION AND SEDIMENT CONTROL/STORMWATER CERTIFICATION	36
PROCEDURE FOR MONITORING BORROW PIT DISCHARGE	41
EMPLOYMENT	43
STATE HIGHWAY ADMINISTRATOR TITLE CHANGE	43
SUBLETTING OF CONTRACT	43
REVISION TO FHWA-1273 CONCERNING TAP-FUNDED PROJECTS:	43
NCDOT STANDARD SPECIAL PROVISIONS:	44
MATERIALS SAMPLING AND TESTING	44
SURVEYING AND LAYOUT	44
INSURANCE AND INDEMNITY	46

CITY OF GREENVILLE	January 2017
SR-5001CA Safe Routes to Schools	·
Sidewalk Improvements	
INSURANCE AND INDEMNITY	46
TAXES & LICENSES:	46
WORK HOURS:	
MAINTAINING ACCESS	
STORAGE OF MATERIALS	47
USE OF PREMISES	47
WATER SUPPLY	47
BID EVALUATION:	-
EXECUTION OF CONTRACT	
SUBMITTALS AND SHOP DRAWINGS:	48
REQUEST FOR INFORMATION (RFI) PROCEDURES	48
VIDEOTAPE AND PHOTOGRAPHS OF PROJECT SITE	
RULES OF MEDIATION	49
RECORD SURVEY	49
BUILDING PERMIT	50
DRUG FREE WORKPLACE:	50
NAME CHANGE FOR NCDENR	50
ROADWAY	51
CLEARING AND GRUBBING - METHOD II	
BURNING RESTRICTIONS:	
SHOULDER AND FILL SLOPE MATERIAL	
PIPE INSTALLATION	
AGGREGATE BASE COURSE	
ASPHALT PAVEMENTS - SUPERPAVE	
ASPHALT BINDER CONTENT OF ASPHALT PLANT MIXES:	
6" CONCRETE DRIVEWAY APRON	58
CONVERT EXISTING CATCH BASIN TO JUNCTION BOX	
PREFORMED SCOUR HOLE WITH LEVEL SPREADER APRON:	
DETECTABLE WARNINGS FOR PROPOSED CURB RAMPS:	61
STREET SIGNS AND MARKERS AND ROUTE MARKERS	62
MATERIALS	63
GEOSYNTHETICS	
HIGH STRENGTH CONCRETE FOR DRIVEWAYS:	77
SELECT MATERIAL, CLASS III, TYPE 3	77
SHOULDER AND SLOPE BORROW	
GROUT PRODUCTION AND DELIVERY:	
TEMPORARY TRAFFIC CONTROL DEVICES	
GREENWAYS AND MULTI-USE PATHS	
SAWING EXISTING PAVEMENT:	
FLARED END SECTION:	
# 57 STONE:	

SR-5001CA Safe Routes to Schools Sidewalk Improvements

<u>UTILITIES</u>	<u></u> 87
UTILITIES BY OTHERS:	87
TROCKON CONTROL	0.0
EROSION CONTROL	<u></u> 88
STABILIZATION REQUIREMENTS:	
SEEDING AND MULCHING: (East Crimp)	
CRIMPING STRAW MULCH:	
NATIVE GRASS SEEDING AND MULCHING:	
ENVIRONMENTALLY SENSITIVE AREAS:	
MINIMIZE REMOVAL OF VEGETATION:	
STOCKPILE AREAS:	
ACCESS AND HAUL ROADS:	
WASTE AND BORROW SOURCES:	
PERMANENT SOIL REINFORCEMENT MAT:	
WATTLE:	
CONCRETE WASHOUT STRUCTURE:	97
STRUCTURES	101
FALSEWORK AND FORMWORK:	101
CRANE SAFETY	
GROUT FOR STRUCTURES	
PREFABRICATED PEDESTRIAN BRIDGE	
PERMITS	<u></u> 122
AVAILABILITY OF FUNDS – TERMINATION OF CONTRACTS	122
NCDOT GENERAL SEED SPECIFICATION FOR SEED QUALITY	
ERRATA	<u></u> 127
PLANT AND PEST QUARANTINES	129
AWADD OF CONTRACT	120
AWARD OF CONTRACT MINORITY AND FEMALE EMPLOYMENT REQUIREMENTS	130
REQUIRED CONTRACT PROVISIONS FEDERAL - AID CONSTRUCTION	133
CONTRACTS	139
CONTRACTS	130
ON-THE-JOB TRAINING	<u></u> 147
MINIMUM WAGES	150

CITY		$\mathbf{C}\mathbf{D}$		JXZTI	ID
	111	1 T IN	יוערוער	N V I I	1 1 7

January 2017

SR-5001CA Safe Routes to Schools

Sidewalk Improvements

FORMS AND SIGNATURE SHEETS	F-1
BID FORM (CITY GREENVILLE)	F-2
DEBARMENT CERTIFICATION OF BIDDERS	
DEBARMENT CERTIFICATION	F-16
LISTING OF DBE SUBCONTRACTORS	F-18
BID BOND	F-20
AGREEMENT (CITY GREENVILLE)	
NOTICE OF AWARD (CITY OF GREENVILLE)	F-35
CONTRACT PAYMENT BOND	F-36
CONTRACT PERFORMANCE BOND	F-45
LETTER OF INTENT TO PERFORM AS A SUBCONTRACTOR	F-54
DBE-IS	F-55
E-VERIFY AFFIDAVIT	F-56
NOTICE TO PROCEED (CITY OF GREEVILLE)	F-57
SUPPLEMENTAL AGREEMENT OR FORCE ACCOUNT DOCUMENTATION	F-58
CHANGE ORDER	F-60
CONTRACTOR'S SALES TAX REPORT	F-61
CONTRACTOR'S AFFIDAVIT	F-62

APPENDIX

- USACE GENERAL PERMIT (SECTION 404)
- NCDENR DWR 401 WATER QUALITY CERTIFICATION APPROVAL
- NCDENR DWR TAR-PAMLICO RIPARIAN BUFFER IMPACT APPROVAL
- NCDPS NO-RISE CERTIFICATION
- PERMIT DRAWINGS
- SUBSURFACE INVESTIGATION

SR-5001CA Safe Routes to Schools Sidewalk Improvements

NOTICE TO BIDDERS

Sealed bids will be received by the City of Greenville, at the office of Ark Consulting Group, PLLC, 2755-B Charles Blvd., Greenville, NC 27858, on August 7, 2018 at 2:00 PM. and immediately thereafter publicly opened and read, for constructing the following:

SR-5001CA - SAFE ROUTES TO SCHOOLS SIDEWALK IMPROVEMENTS GREENVILLE, NORTH CAROLINA

Bids for the complete project must be enclosed in a sealed envelope, addressed to the City of Greenville, and the outside of the envelope must be marked "Quotation For – SR-5001CA Safe Routes to Schools Sidewalk Improvements" to be opened at 2:00 PM on August 7, 2018" along with the Name, Address, and License Number of the Bidder. All bids must be made on blank forms provided and included in the bound document. The name, address, and license number of the Bidder must be plainly marked thereon.

SR-5001CA – **Safe Routes to Schools Sidewalk Improvements** consists of the installation of stone base, asphalt paving, concrete sidewalks, drainage, curb ramps, grading, structures, utility adjustments, conduit, and associated appurtenances as described in these Contract Documents, Plans and Specifications.

The foregoing description shall not be construed as a complete description of all work required.

All bidders, at the time the bid proposal is submitted, shall be prequalified and listed on the NCDOT Directory of Transportation Firms. BIDS SUBMITTED BY CONTRACTORS WHO ARE NOT PREQUALIFIED BY THE NCDOT WILL NOT BE ACCEPTED AND WILL BE REJECTED WITHOUT FURTHER CONSIDERATION. These bids will not be considered for award by the City of Greenville and they will be returned to the bidder. Sub-contractors are required to be prequalified by the NCDOT prior to beginningwork. https://partner.ncdot.gov/VendorDirectory/search.html?s=pbs&a=new

<u>Sales tax may be listed on the proposal, but as a separate item</u>. No charge will be allowed for Federal Excise and Transportation tax, from which the City of Greenville is exempt.

Contractors are notified that legislative acts relating to licensing of contractors will be observed in receiving bids and awarding contracts. Firms submitting a proposal are attesting that no official or employee of the City of Greenville is directly or indirectly interested in this proposal for any reason or personal gain.

The complete examination and understanding of the construction plans, specifications, contract documents and site of the proposed work is necessary to properly submit a proposal. Plans and specifications are on file and may be examined at the City of Greenville, Public Works Department and Ark Consulting Group, PLLC. In addition, documents can be viewed online at the Carolinas Plan Room (www.carolinasplanroom.com), Dodge Plan Room (www.dodgeprojects.construction.com) and the Hispanic Contractors Association (www.hcacarolinas.org). A CD with the Construction Plans, Specifications and Documents may be obtained for no cost from Ark Consulting Group, PLLC, 2755-B Charles Blvd., Greenville, North Carolina 27858, upon request.

SR-5001CA Safe Routes to Schools Sidewalk Improvements

The Successful Bidder will be required to provide a <u>Performance and Payment Bond</u> in the total aggregate penal sum equal to the total Contract Sum to complete all work established in the plans and specifications.

A Pre-Bid Conference will be held at Ark Consulting Group, PLLC Conference Room, 2755-B Charles Blvd., Greenville, North Carolina on July 24, 2018 at 2:00 PM. The deadline to ask questions to Ark Consulting Group, PLLC is July 27, 2018.

Project Contacts: City of Greenville Public Works Department Engineering Division 1500 Beatty Street P.O. Box 7207 Greenville, NC27835-7207

Telephone: (252) 329-4620 Lynn Raynor, Project Manager Email: <u>lraynor@greenvillenc.gov</u>

or

Denisha Harris, Purchasing Manager Financial Services Department City of Greenville, NC Telephone: (252) 329-4862

Fax: (252) 329-4464

Email: dharris@greenvillenc.gov

SR-5001CA Safe Routes to Schools Sidewalk Improvements

INSTRUCTIONS TO BIDDERS

PLEASE READ ALL INSTRUCTIONS CAREFULLY BEFORE PREPARING AND SUBMITTING YOUR BID.

Please read all instructions and applicable articles found in the **2012 NORTH CAROLINA DEPARTMENT OF TRANSPORTATION STANDARD SPECIFICATIONS FOR ROADS AND STRUCTURES** available at the website listed below carefully before preparing and submitting your bid.

http://www.ncdot.org/doh/preconstruct/ps/specifications/2012StdSpec.pdf

All bids shall be prepared and submitted in accordance with the following requirements. Failure to comply with any requirement shall cause the bid to be considered irregular and shall be grounds for rejection of the bid.

- 1. The bid form furnished by CITY OF GREENVILLE with the proposal shall be used and shall not be altered in any manner. DO NOT SEPARATE THE BID FORM FROM THE PROPOSAL! Each bid proposal must be accompanied by all appropriate forms and documentation to be considered responsive.
- 2. All entries on the bid form, including signatures, shall be written in ink.
- **3.** The Bidder shall submit a unit price for every item on the bid form. The unit prices for the various contract items shall be written in figures. ***Unit prices must be limited to TWO decimal places.***
- **4.** An amount bid shall be entered on the bid form for every item. The amount bid for each item shall be determined by multiplying each unit bid by the quantity for that item, and shall be written in figures in the "Amount Bid" column of the form.
- **5.** The total amount bid shall be written in figures in the proper place on the bid form. The total amount shall be determined by adding the amounts bid for each item.
- **6.** Changes in any entry shall be made by marking through the entry in ink and making the correct entry adjacent thereto in ink. A representative of the Bidder shall initial the change in ink. Do not use "White Out" or similar product to make corrections.
- 7. The bid shall be properly executed. All bids shall show the following information:
 - a. Name of individual, firm, corporation, partnership, or joint venture submitting bid.
 - b. Name of individual or representative submitting bid and position or title.
 - c. Name, signature, and position or title of witness.
 - d. Federal Identification Number
 - e. Contractor's License Number (If available)
- **8.** Bids submitted by corporations shall bear the seal of the corporation.
- 9. The bid shall not contain any unauthorized additions, deletions, or conditional bids.

SR-5001CA Safe Routes to Schools Sidewalk Improvements

- **10.** The bidder shall not add any provision reserving the right to accept or reject an award, or to enter into a contract pursuant to an award.
- 11. THE PROPOSAL WITH THE BID FORM STILL ATTACHED SHALL BE PLACED IN A SEALED ENVELOPE AND SHALL HAVE BEEN DELIVERED TO AND RECEIVED IN THE CITY OF GREENVILLE, 1500 BEATTY STREET, GREENVILLE, NC 27834 BY 2:00 ON, AUGUST 7, 2018______.
- **12.** The sealed bid must display the following statement on the front of the sealed envelope:

"QUOTATION FOR – SR-5001CA: SAFE ROUTES TO SCHOOLS SIDEWALK IMPROVEMENTS TO BE OPENED AT 2:00 P.M. ON AUGUST 7, 2018."

13. <u>If delivered by mail</u>, the sealed envelope shall be placed in another sealed envelope and the outer envelope shall be addressed as follows:

CITY OF GREENVILLE

Public Works Department Engineering Division

Attn: Lynn Raynor 1500 Beatty Street Greenville, NC 27834 252-329-4474

- **14.** Each proposal shall indicate the full business name and address of the Bidder and shall be signed by him with the usual signature.
- 15. The bid proposal shall be accompanied by a Bid Bond or a Certified Check payable to the Owner in an amount equal to not less than five percent (5%) of the bid. If a Bidder is award the contract, but fails, refuses, or neglects to execute the contract within ten (10) days after receipt of written notice of award, then the amount of his Bond or check shall be paid to, or retained by the Owner as liquidated damages, although not as a penalty.
- **16.** Each bidder shall make acknowledgement of receipt of all addendums in the space provided in the Bid Form.
- 17. Any inquires, requests for interpretation, technical questions, clarification, or additional information shall be submitted in writing to the City of Greenville. Questions can be emailed up until 48 hours before bid opening. Interpretations or clarifications considered necessary by City/Engineer in response to such questions will be issued by Addenda mailed or delivered to all parties recorded by City as having received the Bidding Documents. Questions received less than five (5) working days prior to the date for opening of Bids may not be answered. Only questions answered by formal written Addenda will be binding. Oral and other interpretations or clarifications will be without legal effect.

Addenda may also be issued to modify the Bidding Documents as deemed advisable by Owner or Engineer.

Questions shall include the Project name, and the person's name, firm, telephone number, and fax number. Questions may be emailed to the Project Manager at <u>Lraynor@greenvillenc.gov</u> or faxed to 252-329-4535.

SR-5001CA Safe Routes to Schools Sidewalk Improvements

NCDOT STANDARD NOTES (Federal Aid)

(11/1/12)

- A. <u>NCDOT Standard Specifications</u> The 2012 North Carolina Department of Transportation Standard Specifications for Roads and Structures, herein referred to as the 'Standard Specifications', and the 2012 Roadway Standard Drawings, shall apply to all portions of this project except as may be modified by this document.
- B. <u>Bidder Prequalification</u> Bidders are required to be prequalified with NCDOT for their specific discipline. Contractors wishing to become prequalified may obtain information through the NCDOT website at: https://connect.ncdot.gov/business/Pages/default.aspx
- C. <u>Disadvantaged Business Enterprise References</u> Since this is a Federal-aid project with DBE participation, only those requirements and goals set forth by NCDOT Goal Setting Committee are applicable. References to any other requirements or to N.C. General Statute 143-128.2 shall not apply to this project. Refer to Special Provision SP1 G63.
- D. <u>Award of Contract</u> The contract will be awarded to the lowest responsible, responsive bidder. Alternate items will not be considered in determining the low bidder and will only be evaluated after the award of the contract is made.
- E. <u>Contractor Licensing</u> On all Federal-aid contracts, non-licensed contractors are permitted to submit bids, however they must be licensed prior to performing any work. Bidders are permitted 60 days, after bid opening, to become licensed by the North Carolina Licensing Board. If they fail to do so within 60 days, their bid will be considered non-responsive and will be rejected. If the successful bidder does not hold the proper license to perform any plumbing, heating, air conditioning, or electrical work in this contract, he will be required to sublet such work to a contractor properly licensed in accordance with *Article 2 of Chapter 87 of the General Statutes* (licensing of heating, plumbing, and air conditioning contractors) and *Article 4 of Chapter 87 of the General Statutes* (licensing of electrical contractors).
- F. <u>Bonds</u> Please note that all Bid Bonds, Payment Bonds, and Performance Bonds required for this project, shall be those found on the NCDOT website. The bonds are located at: https://connect.ncdot.gov/municipalities/Pages/Bid-Proposals-for-LGA.aspx

 $\frac{https://connect.ncdot.gov/municipalities/Bid\%20Proposals\%20for\%20LGA\%20Conten}{t/04\%20Bid\%20Bonds.doc}$

Payment Bonds (M-6):

Bid Bonds (M-5):

 $\frac{https://connect.ncdot.gov/municipalities/Bid\%20Proposals\%20for\%20LGA\%20Conten}{t/05\%20Payment\%20Bonds.doc}$

Performance Bonds (M-7):

 $\frac{https://connect.ncdot.gov/municipalities/Bid\%20Proposals\%20for\%20LGA\%20Conten}{t/06\%20Performance\%20Bonds.doc}$

SR-5001CA Safe Routes to Schools Sidewalk Improvements

- G. <u>Liability Insurance</u> In addition to any insurance requirements as may be required by the LGA, the Contractor is obligated to comply with Article 107-15 of the *Standard Specifications* including the dollar limits set forth.
- H. <u>Buy America</u> This project shall be governed by the Buy America requirements, for the use of domestic steel and iron products, as outlined in the *Standard Specifications* and Special Provision SP1 G120.
- I. <u>Proprietary Items</u> When a proprietary (brand name) product, whether material, equipment or procedure, are specified in the plans or specifications, they are used only to denote the style, type, character, and quality desired of the product. They do not restrict the bidder from proposing other brands, makes, or manufacturers, which are determined to be of equal quality. The approval, or disapproval of those products, will be made by the Engineer prior to allowing those product(s) or material(s) to be incorporated into the work.
- J. <u>Retainage by LGAs</u> The LGA for this contract will not retain any amount or percentage from progress payments or final estimates due the contractor.
 - <u>Retainage by Contractors</u> Contractors are NOT permitted to retain any amount or percentage from monies due their subcontractors or material suppliers on federally funded projects except as permitted by Subarticle 109-4(B) of the *Standard Specifications*.
- K. <u>Traffic Control</u> The requirements of the Manual on Uniform Traffic Control Devices (MUTCD) FHWA, as amended by the NCDOT Supplement to MUTCD, shall apply. Traffic Control, both vehicular and pedestrian, shall be maintained throughout the project as required by these specifications as modified by the project plans or special provisions.

SR-5001CA Safe Routes to Schools Sidewalk Improvements

CHANGES TO THE NCDOT 2012 STANDARD SPECIFICATIONS:

- 1. Article 102-1 Delete this section in its entirety.
- 2. Subarticle 102-8(B) Electronic Bids Delete this section in its entirety.
- 3. Subarticle 102-10 In line 7 of the first paragraph on page 1-18, "60" days shall be modified to "90" days.
- 4. Subarticle 102-12(A)-Paper Bids In line 5 the reference to "Contract Officer" shall be changed to "CITY or duly authorized agent".
- 5. Subarticle 102-12(B) Electronic Bids Delete this section in its entirety.
- 6. Subarticle 103-2(B) Electronic Bids Delete this section in its entirety.
- 7. Subarticle 103-3(A)-Criteria for Withdrawal of Bid Modify the reference "G.S.136-28.1" to "G.S.143-129.1". In that same subarticle under (5), in the line 28, modify "State Contract Officer" to "CITY or duly authorized agent".
- 8. Article 103-7 In the first sentence, modify "14" calendar days to "10" per G.S.143-129.
- 9. Article 103-9 In the first sentence, modify "14" calendar days to "10" per G.S.143-129.
- 10. Article 105-9 Construction Stakes, lines and Grades The Municipality will not set the stakes, lines or grades for this project.
- 11. Article 107-5 In line 11, change the word "entity" to "municipality".
- 12. Article 108-2 Add the following requirement to this article after line 16 on page 1-65, "The municipality may add additional requirements as noted in the bid proposal".
- 13. Article 108-3 Change "Division Engineer" in line 18, to "CITY or duly authorized agent".
- 14. Article 108-4 Change "Resident Engineer" in line 26 to "CITY or duly authorized agent".
- 15. Article 109-8 Delete this article in its entirety. Fuel Price Adjustments will not apply to this project.
- 16. Article-620-4 Delete line 3 through 27 on page 6-39. Asphalt Price Adjustments will not apply to this project.

SR-5001CA Safe Routes to Schools Sidewalk Improvements

PROJECT SPECIAL PROVISONS

GENERAL

CONTRACT TIME AND LIQUIDATED DAMAGES

The date of availability for this contract is **the issued date of the Notice to Proceed**, except that work in jurisdictional waters and wetlands shall not begin until a meeting between the CITY, Regulatory Agencies, and the Contractor is held as stipulated in the permits contained elsewhere in this proposal. This delay in availability has been considered in determining the contract time for this project.

The completion date for this contract is _______, 2018.

Except where otherwise provided by the contract, observation periods required by the contract will not be a part of the work to be completed by the completion date and/or intermediate contract times stated in the contract. The acceptable completion of the observation periods that extend beyond the final completion date shall be a part of the work covered by the performance and payment bonds.

The liquidated damages for this contract are **Five Hundred Dollars** (\$500.00) per calendar day. These liquidated damages will not be cumulative with any liquidated damages which may become chargeable under Intermediate Contract Time Number 1.

INTERMEDIATE CONTRACT TIME NUMBER 1 AND LIQUIDATED DAMAGES

The Contractor shall complete the required work of installing, maintaining, and removing the traffic control devices for lane closures and restoring traffic to the existing traffic pattern. The Contractor shall not close or narrow a lane of traffic on **Memorial Drive** (US-13/NC-11) during the following time restrictions:

DAY AND TIME RESTRICTIONS

Monday thru Friday 6:00 A.M. to 9:00 A.M. and 4:00 P.M. to 7:00 P.M.

In addition, the Contractor shall not close or narrow a lane of traffic on **Memorial Drive (US-13/NC-11)**, detain and/or alter the traffic flow on or during holidays, holiday weekends, special events, or any other time when traffic is unusually heavy, including the following schedules:

HOLIDAY AND HOLIDAY WEEKEND LANE CLOSURE RESTRICTIONS

1. For **unexpected occurrence** that creates unusually high traffic volumes, as directed by the Engineer.

SR-5001CA Safe Routes to Schools Sidewalk Improvements

- 2. For **New Year's Day**, between the hours of **6:00 A.M.** December 31st and **7:00 P.M.** January 2nd. If New Year's Day is on a Friday, Saturday, Sunday or Monday, then until **7:00 P.M.** the following Tuesday.
- 3. For **Easter**, between the hours of **6:00 A.M.** Thursday and **7:00 P.M.** Monday.
- 4. For **Memorial Day**, between the hours of **6:00 A.M.** Friday and **7:00 P.M.** Tuesday.
- 5. For **Independence Day**, between the hours of **6:00 A.M.** the day before Independence Day and **7:00 P.M.** the day after Independence Day.

If **Independence Day** is on a Friday, Saturday, Sunday or Monday, then between the hours of **6:00 A.M.** the Thursday before Independence Day and **7:00 P.M.** the Tuesday after Independence Day.

- 6. For **Labor Day**, between the hours of **6:00 A.M.** Friday and **7:00 P.M.** Tuesday.
- 7. For **Thanksgiving Day**, between the hours of **6:00 A.M.** Tuesday and **7:00 P.M.** Monday.
- 8. For **Christmas**, between the hours of **6:00 A.M.** the Friday before the week of Christmas Day and **7:00 P.M.** the following Tuesday after the week of Christmas Day.

SR-5001CA Safe Routes to Schools Sidewalk Improvements

The Contractor should review the City's Noise Ordinance

(http://www.greenvillenc.gov/uploadedFiles/Departments/City Clerk/Information/Noise%20 Ord inance.pdf) which applies to construction operations. Construction operations are allowed from 8:00 a.m. to 5:00 p.m. on weekdays for which building permits have been issued or construction operations not requiring permits; providing all equipment is operated in accord with the manufacturer's specifications and with all standard equipment manufacturers' mufflers and noise-reducing equipment in use and in proper operating condition.

Holidays and holiday weekends shall include New Year's, Easter, Memorial Day, Independence Day, Labor Day, Thanksgiving, and Christmas. The Contractor shall schedule his work so that lane closures will not be required during these periods, unless otherwise directed by the Engineer.

The time of availability for this intermediate contract work shall be the time the Contractor begins to install all traffic control devices for lane closures according to the time restrictions listed herein.

The completion time for this intermediate contract work shall be the time the Contractor is required to complete the removal of all traffic control devices for lane closures according to the time restrictions stated above and place traffic in the existing traffic pattern.

The liquidated damages are **Two-Hundred Dollars** (\$ 200) per hour.

PERMANENT VEGETATION ESTABLISHMENT

Establish a permanent stand of the vegetation mixture shown in the contract. During the period between initial vegetation planting and final project acceptance, perform all work necessary to establish permanent vegetation on all erodible areas within the project limits, as well as, in borrow and waste pits. This work shall include erosion control device maintenance and installation, repair seeding and mulching, supplemental seeding and mulching, mowing, and fertilizer topdressing, as directed. All work shall be performed in accordance with the applicable section of the 2012 Standard Specifications. All work required for initial vegetation planting shall be performed as a part of the work necessary for the completion and acceptance of the Intermediate Contract Time (ICT). Between the time of ICT and Final Project acceptance, or otherwise referred to as the vegetation establishment period, the Department will be responsible for preparing the required National Pollutant Discharge Elimination System (NPDES) inspection records.

Once the Engineer has determined that the permanent vegetation establishment requirement has been achieved at an 80% vegetation density (the amount of established vegetation per given area to stabilize the soil) and no erodible areas exist within the project limits, the Contractor will be notified to remove the remaining erosion control devices that are no longer needed.

SR-5001CA Safe Routes to Schools Sidewalk Improvements

The Contractor will be responsible for, and shall correct any areas disturbed by operations performed in permanent vegetation establishment and the removal of temporary erosion control measures, whether occurring prior to or after placing traffic on the project.

Payment for Response for Erosion Control, Seeding and Mulching, Repair Seeding, Supplemental Seeding, Mowing, Fertilizer Topdressing, Silt Excavation, and Stone for Erosion Control will be made at contract unit prices for the affected items. Work required that is not represented by contract line items will be paid in accordance with Articles 104-7 or 104-3 of the 2012 Standard Specifications. No additional compensation will be made for maintenance and removal of temporary erosion control items.

NO MAJOR CONTRACT ITEMS:

None of the items included in this contract will be major items.

SPECIALTY ITEMS:

Items listed below will be the specialty items for this contract (see Article 108-6 of the 2012 Standard Specifications).

Line #	Description
53-55	Fencing
61-66	Signing
68	Long-Life Pavement Markings
97-99	Lighting
69-73	Utility Construction
76-96	Erosion Control

SCHEDULE OF ESTIMATED COMPLETION PROGRESS

The Contractor's attention is directed to the Standard Special Provision entitled *Availability of Funds Termination of Contracts* included elsewhere in this proposal. The Department of Transportation's schedule of estimated completion progress for this project as required by that Standard Special Provision is as follows:

Fiscal Year		Progress (% of Dollar Value)
2018	(Aug. 2018 - June 2019)	100% of Total Amount Bid

SR-5001CA Safe Routes to Schools Sidewalk Improvements

The Contractor shall also furnish his own progress schedule in accordance with Article 108-2 of the 2012 Standard Specifications. Any acceleration of the progress as shown by the Contractor's progress schedule over the progress as shown above shall be subject to the approval of the Engineer.

DISADVANTAGED BUSINESS ENTERPRISE (LOCAL GOVERNMENT AGENCIES)

Description

The purpose of this Special Provision is to carry out the U.S. Department of Transportation's policy of ensuring nondiscrimination in the award and administration of contracts financed in whole or in part with Federal funds. This provision is guided by 49 CFR Part 26.

Definitions

Additional DBE Subcontractors - Any DBE submitted at the time of bid that will <u>not</u> be used to meet the DBE goal. No submittal of a Letter of Intent is required.

Committed DBE Subcontractor - Any DBE submitted at the time of bid that is being used to meet the DBE goal by submission of a Letter of Intent. Or any DBE used as a replacement for a previously committed DBE firm.

Contract Goal Requirement - The approved DBE participation at time of award, but not greater than the advertised contract goal.

DBE Goal - A portion of the total contract, expressed as a percentage, that is to be performed by committed DBE subcontractor(s).

Disadvantaged Business Enterprise (DBE) - A firm certified as a Disadvantaged Business Enterprise through the North Carolina Unified Certification Program.

Goal Confirmation Letter - Written documentation from <u>City of Greenville</u> to the bidder confirming the Contractor's approved, committed DBE participation along with a listing of the committed DBE firms.

Local Government Agencies (LGA) - The entity letting the contract.

Manufacturer - A firm that operates or maintains a factory or establishment that produces on the premises, the materials or supplies obtained by the Contractor.

Regular Dealer - A firm that owns, operates, or maintains a store, warehouse, or other establishment in which the materials or supplies required for the performance of the contract are bought, kept in stock, and regularly sold to the public in the usual course of business. A regular dealer engages in, as its principal business and in its own name, the purchase and sale or lease of the products in question. A regular dealer in such bulk items as steel, cement, gravel, stone, and

SR-5001CA Safe Routes to Schools

Sidewalk Improvements

petroleum products need not keep such products in stock, if it owns and operates distribution equipment for the products. Brokers and packagers are not regarded as manufacturers or regular dealers within the meaning of this section.

North Carolina Unified Certification Program (NCUCP) - A program that provides comprehensive services and information to applicants for DBE certification, such that an applicant is required to apply only once for a DBE certification that will be honored by all recipients of USDOT funds in the state and not limited to the Department of Transportation only. The Certification Program is in accordance with 49 CFR Part 26.

Standard Specifications - The general term comprising all directions, provisions, and requirements contained or referred to in the North Carolina Department of Transportation Standard Specifications for Roads and Structures and any subsequent revisions or additions to such book.

United States Department of Transportation (USDOT) - Federal agency responsible for issuing regulations (49 CFR Part 26) and official guidance for the DBE program.

Forms and Websites Referenced in this Provision

DBE Payment Tracking System - On-line system in which the Contractor enters the payments made to DBE subcontractors who have performed work on the project. https://apps.dot.state.nc.us/Vendor/PaymentTracking/

DBE-IS Subcontractor Payment Information - Form for reporting the payments made to all DBE firms working on the project. This form is for paper bid projects only. http://www.ncdot.org/doh/forms/files/DBE-IS.xls

RF-1 DBE Replacement Request Form - Form for replacing a committed DBE.

 $\frac{http://connect.ncdot.gov/projects/construction/Construction\%20Forms/DBE\%20MBE\%20WBE}{20Replacement\%20Request\%20Form.pdf}$

SAF *Subcontract Approval Form* - Form required for approval to sublet the contract. http://connect.ncdot.gov/projects/construction/Construction%20Forms/Subcontract%20Approval%20Form%20Rev.%202012.zip

JC-1 *Joint Check Notification Form* - Form and procedures for joint check notification. The form acts as a written joint check agreement among the parties providing full and prompt disclosure of the expected use of joint checks.

 $\underline{http://connect.ncdot.gov/projects/construction/Construction\%20Forms/Joint\%20Check\%20Notification\%20Form.pdf}$

Letter of Intent - Form signed by the Contractor and the DBE subcontractor, manufacturer or regular dealer that affirms that a portion of said contract is going to be performed by the

SR-5001CA Safe Routes to Schools Sidewalk Improvements signed DBE for the amount listed at the time of bid.

 $\frac{http://connect.ncdot.gov/letting/LetCentral/Letter\%20of\%20Intent\%20to\%20Perform\%20as\%20}{a\%20Subcontractor.pdf}$

Listing of DBE Subcontractors Form - Form for entering DBE subcontractors on a project that will meet this DBE goal. This form is for paper bids only.

http://connect.ncdot.gov/municipalities/Bid%20Proposals%20for%20LGA%20Content/08%20DBE%20Subcontractors%20(Federal).doc

Subcontractor Quote Comparison Sheet - Spreadsheet for showing all subcontractor quotes in the work areas where DBEs quoted on the project. This sheet is submitted with good faith effort packages.

http://connect.ncdot.gov/business/SmallBusiness/Documents/DBE%20Subcontractor%20Quote%20Comparison%20Example.xls

DBE Goal

The following DBE goal for participation by Disadvantaged Business Enterprises is established for this contract:

Disadvantaged Business Enterprises 10%

- (A) If the DBE goal is more than zero, the Contractor shall exercise all necessary and reasonable steps to ensure that DBEs participate in at least the percent of the contract as set forth above as the DBE goal.
- (B) If the DBE goal is zero, the Contractor shall make an effort to recruit and use DBEs during the performance of the contract. Any DBE participation obtained shall be reported to City of Greenville.

SR-5001CA Safe Routes to Schools Sidewalk Improvements

Directory of Transportation Firms (Directory)

Real-time information is available about firms doing business with the NCDOT and firms that are certified through NCUCP in the Directory of Transportation Firms. Only firms identified in the Directory as DBE certified shall be used to meet the DBE goal. The Directory can be found at the following link. https://partner.ncdot.gov/VendorDirectory/default.html

The listing of an individual firm in the directory shall not be construed as an endorsement of the firm's capability to perform certain work.

Listing of DBE Subcontractors

At the time of bid, bidders shall submit <u>all DBE</u> participation that they anticipate to use during the life of the contract. Only those identified to meet the DBE goal will be considered committed, even though the listing shall include both committed DBE subcontractors and additional DBE subcontractors. Additional DBE subcontractor participation submitted at the time of bid will be used toward the overall race-neutral goal. Only those firms with current DBE certification at the time of bid opening will be acceptable for listing in the bidder's submittal of DBE participation. The Contractor shall indicate the following required information:

- (A) If the DBE goal is more than zero,
- (1) Bidders, at the time the bid proposal is submitted, shall submit a listing of DBE participation, including the names and addresses on *Listing of DBE Subcontractors* contained elsewhere in the contract documents in order for the bid to be considered responsive. Bidders shall indicate the total dollar value of the DBE participation for the contract.
- (2) If bidders have no DBE participation, they shall indicate this on the *Listing of DBE Subcontractors* by entering the word "None" or the number "0." This form shall be completed in its entirety. **Blank forms will not be deemed to represent zero participation**. Bids submitted that do not have DBE participation indicated on the appropriate form will not be read publicly during the opening of bids. <u>City of Greenville</u> will not consider these bids for award and the proposal will be rejected.
- (3) The bidder shall be responsible for ensuring that the DBE is certified at the time of bid by checking the Directory of Transportation Firms. If the firm is not certified at the time of the bidletting, that DBE's participation will not count towards achieving the DBE goal.
- (B) If the DBE goal is zero, entries on the Listing of DBE Subcontractors are not required, however any DBE participation that is achieved during the project shall be reported in accordance with requirements contained elsewhere in the special provision.

SR-5001CA Safe Routes to Schools Sidewalk Improvements

DBE Prime Contractor

When a certified DBE firm bids on a contract that contains a DBE goal, the DBE firm is responsible for meeting the goal or making good faith efforts to meet the goal, just like any other bidder. In most cases, a DBE bidder on a contract will meet the DBE goal by virtue of the work it performs on the contract with its own forces. However, all the work that is performed by the DBE bidder and any other DBE subcontractors will count toward the DBE goal. The DBE bidder shall list itself along with any DBE subcontractors, if any, in order to receive credit toward the DBE goal.

For example, if the DBE goal is 45% and the DBE bidder will only perform 40% of the contract work, the prime will list itself at 40%, and the additional 5% shall be obtained through additional DBE participation with DBE subcontractors or documented through a good faith effort.

DBE prime contractors shall also follow Sections A or B listed under *Listing of DBE Subcontractor* just as a non-DBE bidder would.

Written Documentation – Letter of Intent

The bidder shall submit written documentation for each DBE that will be used to meet the DBE goal of the contract, indicating the bidder's commitment to use the DBE in the contract. This documentation shall be submitted on the NCDOT's form titled *Letter of Intent*.

The documentation shall be received in the office of the <u>City Engineer or duly authorized agent</u> no later than 12:00 noon of the sixth calendar day following opening of bids, unless the sixth day falls on Saturday, Sunday or an official state holiday. In that situation, it is due in the office of the <u>City Engineer or duly authorized agent</u> no later than 12:00 noon on the next official state business day.

If the bidder fails to submit the Letter of Intent from each committed DBE to be used toward the DBE goal, or if the form is incomplete (i.e. both signatures are not present), the DBE participation will not count toward meeting the DBE goal. If the lack of this participation drops the commitment below the DBE goal, the Contractor shall submit evidence of good faith efforts, completed in its entirety, to the <u>City Engineer or duly authorized agent</u> no later than 12:00 noon on the eighth calendar day following opening of bids, unless the eighth day falls on Saturday, Sunday or an official state holiday. In that situation, it is due in the office of the <u>City Engineer or duly authorized agent</u> no later than 12:00 noon on the next official state business day.

Submission of Good Faith Effort

If the bidder fails to meet or exceed the DBE goal, the apparent lowest responsive bidder shall submit to <u>City of Greenville</u> documentation of adequate good faith efforts made to reach the DBE goal.

SR-5001CA Safe Routes to Schools Sidewalk Improvements

One complete set and 5 (five) copies of this information shall be received in the office of the City Engineer or duly authorized agent no later than 12:00 noon of the sixth calendar day following opening of bids, unless the sixth day falls on Saturday, Sunday or an official state holiday. In that situation, it is due in the office of the City Engineer or duly authorized agent no later than 12:00 noon on the next official state business day.

Note: Where the information submitted includes repetitious solicitation letters, it will be acceptable to submit a representative letter along with a distribution list of the firms that were solicited. Documentation of DBE quotations shall be a part of the good faith effort submittal. This documentation may include written subcontractor quotations, telephone log notations of verbal quotations, or other types of quotation documentation.

Consideration of Good Faith Effort for Projects with DBE Goals More Than Zero

Adequate good faith efforts mean that the bidder took all necessary and reasonable steps to achieve the goal which, by their scope, intensity, and appropriateness, could reasonably be expected to obtain sufficient DBE participation. Adequate good faith efforts also mean that the bidder actively and aggressively sought DBE participation. Mere *pro forma* efforts are not considered good faith efforts.

<u>City of Greenville</u> will consider the quality, quantity, and intensity of the different kinds of efforts a bidder has made. Listed below are examples of the types of actions a bidder will take in making a good faith effort to meet the goal and are not intended to be exclusive or exhaustive, nor is it intended to be a mandatory checklist.

- (A) Soliciting through all reasonable and available means (e.g. attendance at pre-bid meetings, advertising, written notices, use of verifiable electronic means through the use of the NCDOT Directory of Transportation Firms) the interest of all certified DBEs who have the capability to perform the work of the contract. The bidder must solicit this interest within at least 10 days prior to bid opening to allow the DBEs to respond to the solicitation. Solicitation shall provide the opportunity to DBEs within the Division and surrounding Divisions where the project is located. The bidder must determine with certainty if the DBEs are interested by taking appropriate steps to follow up initial solicitations.
- (B) Selecting portions of the work to be performed by DBEs in order to increase the likelihood that the DBE goals will be achieved.
- (1) Where appropriate, break out contract work items into economically feasible units to facilitate DBE participation, even when the prime contractor might otherwise prefer to perform these work items with its own forces.
- (2) Negotiate with subcontractors to assume part of the responsibility to meet the contract DBE goal when the work to be sublet includes potential for DBE participation (2nd and 3rd tier subcontractors).

SR-5001CA Safe Routes to Schools Sidewalk Improvements

- (C) Providing interested DBEs with adequate information about the plans, specifications, and requirements of the contract in a timely manner to assist them in responding to a solicitation.
- (D) (1) Negotiating in good faith with interested DBEs. It is the bidder's responsibility to make a portion of the work available to DBE subcontractors and suppliers and to select those portions of the work or material needs consistent with the available DBE subcontractors and suppliers, so as to facilitate DBE participation. Evidence of such negotiation includes the names, addresses, and telephone numbers of DBEs that were considered; a description of the information provided regarding the plans and specifications for the work selected for subcontracting; and evidence as to why additional agreements could not be reached for DBEs to perform the work.
- (2) A bidder using good business judgment would consider a number of factors in negotiating with subcontractors, including DBE subcontractors, and would take a firm's price and capabilities as well as contract goals into consideration. However, the fact that there may be some additional costs involved in finding and using DBEs is not in itself sufficient reason for a bidder's failure to meet the contract DBE goal, as long as such costs are reasonable. Also, the ability or desire of a prime contractor to perform the work of a contract with its own organization does not relieve the bidder of the responsibility to make good faith efforts. Bidding contractors are not, however, required to accept higher quotes from DBEs if the price difference is excessive or unreasonable.
- (E) Not rejecting DBEs as being unqualified without sound reasons based on a thorough investigation of their capabilities. The bidder's standing within its industry, membership in specific groups, organizations, or associates and political or social affiliations (for example, union vs. non-union employee status) are not legitimate causes for the rejection or non-solicitation of bids in the bidder's efforts to meet the project goal.
- (F) Making efforts to assist interested DBEs in obtaining bonding, lines of credit, or insurance as required by the recipient or bidder.
- (G) Making efforts to assist interested DBEs in obtaining necessary equipment, supplies, materials, or related assistance or services.
- (H) Effectively using the services of available minority/women community organizations; minority/women contractors' groups; Federal, State, and local minority/women business assistance offices; and other organizations as allowed on a case-by-case basis to provide assistance in the recruitment and placement of DBEs. Contact within 7 days from the bid opening NCDOT's Business Development Manager in the Business Opportunity and Work Force Development Unit to give notification of the bidder's inability to get DBE quotes.
- (I) Any other evidence that the bidder submits which shows that the bidder has made reasonable good faith efforts to meet the DBE goal.

SR-5001CA Safe Routes to Schools Sidewalk Improvements

In addition, City of Greenville may take into account the following:

- (1) Whether the bidder's documentation reflects a clear and realistic plan for achieving the DBE goal.
- (2) The bidders' past performance in meeting the DBE goals.
- (3) The performance of other bidders in meeting the DBE goal. For example, when the apparent successful bidder fails to meet the DBE goal, but others meet it, you may reasonably raise the question of whether, with additional reasonable efforts the apparent successful bidder could have met the goal. If the apparent successful bidder fails to meet the DBE goal, but meets or exceeds the average DBE participation obtained by other bidders, <u>City of Greenville may</u> view this, in conjunction with other factors, as evidence of the apparent successful bidder having made a good faith effort.

If <u>City of Greenville</u> does not award the contract to the apparent lowest responsive bidder, <u>City of Greenville</u> reserves the right to award the contract to the next lowest responsive bidder that can satisfy to <u>City of Greenville</u> that the DBE goal can be met or that an adequate good faith effort has been made to meet the DBE goal.

Non-Good Faith Appeal

The <u>City Engineer or duly authorized agent</u> will notify the contractor verbally and in writing of non-good faith. A contractor may appeal a determination of non-good faith made by the Goal Compliance Committee. If a contractor wishes to appeal the determination made by the Committee, they shall provide written notification to the <u>City Engineer or duly authorized agent</u>. The appeal shall be made within 2 business days of notification of the determination of non-good faith.

Counting DBE Participation Toward Meeting DBE Goal

(A) Participation

The total dollar value of the participation by a committed DBE will be counted toward the contract goal requirement. The total dollar value of participation by a committed DBE will be based upon the value of work actually performed by the DBE and the actual payments to DBE firms by the Contractor.

(B) Joint Checks

Prior notification of joint check use shall be required when counting DBE participation for services or purchases that involves the use of a joint check. Notification shall be through submission of Form JC-1 (*Joint Check Notification Form*) and the use of joint checks shall be in accordance with the NCDOT's Joint Check Procedures.

SR-5001CA Safe Routes to Schools Sidewalk Improvements

(C) Subcontracts (Non-Trucking)

A DBE may enter into subcontracts. Work that a DBE subcontracts to another DBE firm may be counted toward the contract goal requirement. Work that a DBE subcontracts to a non-DBE firm does <u>not</u> count toward the contract goal requirement. If a DBE contractor or subcontractor subcontracts a significantly greater portion of the work of the contract than would be expected on the basis of standard industry practices, it shall be presumed that the DBE is not performing a commercially useful function. The DBE may present evidence to rebut this presumption to <u>City of Green</u>ville. <u>City of Green</u>ville's decision on the rebuttal of this presumption is subject to review by the Federal Highway Administration but is not administratively appealable to USDOT.

(D) Joint Venture

When a DBE performs as a participant in a joint venture, the Contractor may count toward its contract goal requirement a portion of the total value of participation with the DBE in the joint venture, that portion of the total dollar value being a distinct clearly defined portion of work that the DBE performs with its forces.

(E) Suppliers

A contractor may count toward its DBE requirement 60 percent of its expenditures for materials and supplies required to complete the contract and obtained from a DBE regular dealer and 100 percent of such expenditures from a DBE manufacturer.

(F) Manufacturers and Regular Dealers

A contractor may count toward its DBE requirement the following expenditures to DBE firms that are not manufacturers or regular dealers:

- (1) The fees or commissions charged by a DBE firm for providing a *bona fide* service, such as professional, technical, consultant, or managerial services, or for providing bonds or insurance specifically required for the performance of a DOT-assisted contract, provided the fees or commissions are determined to be reasonable and not excessive as compared with fees and commissions customarily allowed for similar services.
- (2) With respect to materials or supplies purchased from a DBE, which is neither a manufacturer nor a regular dealer, count the entire amount of fees or commissions charged for assistance in the procurement of the materials and supplies, or fees or transportation charges for the delivery of materials or supplies required on a job site (but not the cost of the materials and supplies themselves), provided the fees are determined to be reasonable and not excessive as compared with fees customarily allowed for similar services.

SR-5001CA Safe Routes to Schools Sidewalk Improvements

Commercially Useful Function

(A) DBE Utilization

The Contractor may count toward its contract goal requirement only expenditures to DBEs that perform a commercially useful function in the work of a contract. A DBE performs a commercially useful function when it is responsible for execution of the work of the contract and is carrying out its responsibilities by actually performing, managing, and supervising the work involved. To perform a commercially useful function, the DBE shall also be responsible with respect to materials and supplies used on the contract, for negotiating price, determining quality and quantity, ordering the material and installing (where applicable) and paying for the material itself. To determine whether a DBE is performing a commercially useful function, City of Greenville will evaluate the amount of work subcontracted, industry practices, whether the amount the firm is to be paid under the contract is commensurate with the work it is actually performing and the DBE credit claimed for its performance of the work, and any other relevant factors.

(B) DBE Utilization in Trucking

The following factors will be used to determine if a DBE trucking firm is performing a commercially useful function:

- (1) The DBE shall be responsible for the management and supervision of the entire trucking operation for which it is responsible on a particular contract, and there shall not be a contrived arrangement for the purpose of meeting DBE goals.
- (2) The DBE shall itself own and operate at least one fully licensed, insured, and operational truck used on the contract.
- (3) The DBE receives credit for the total value of the transportation services it provides on the contract using trucks it owns, insures, and operates using drivers it employs.
- (4) The DBE may subcontract the work to another DBE firm, including an owner-operator who is certified as a DBE. The DBE who subcontracts work to another DBE receives credit for the total value of the transportation services the subcontracted DBE provides on the contract.
- (5) The DBE may also subcontract the work to a non-DBE firm, including from an owner-operator. The DBE who subcontracts the work to a non-DBE is entitled to credit for the total value of transportation services provided by the non-DBE subcontractor not to exceed the value of transportation services provided by DBE-owned trucks on the contract. Additional participation by non-DBE subcontractors receives credit only for the fee or commission it receives as a result of the subcontract arrangement. The value of services performed under subcontract agreements between the DBE and the Contractor will not count towards the DBE contract requirement.

SR-5001CA Safe Routes to Schools Sidewalk Improvements

- (6) A DBE may lease truck(s) from an established equipment leasing business open to the general public. The lease must indicate that the DBE has exclusive use of and control over the truck. This requirement does not preclude the leased truck from working for others during the term of the lease with the consent of the DBE, so long as the lease gives the DBE absolute priority for use of the leased truck. This type of lease may count toward the DBE's credit as long as the driver is under the DBE's payroll.
- (7) Subcontracted/leased trucks shall display clearly on the dashboard the name of the DBE that they are subcontracted/leased to and their own company name if it is not identified on the truck itself. Magnetic door signs are not permitted.

DBE Replacement

When a Contractor has relied on a commitment to a DBE firm (or an approved substitute DBE firm) to meet all or part of a contract goal requirement, the contractor shall not terminate the DBE for convenience. This includes, but is not limited to, instances in which the Contractor seeks to perform the work of the terminated subcontractor with another DBE subcontractor, a non-DBE subcontractor, or with the Contractor's own forces or those of an affiliate. A DBE may only be terminated after receiving the City Engineer or duly authorized agent's written approval based upon a finding of good cause for the termination.

All requests for replacement of a committed DBE firm shall be submitted to the <u>City Engineer or duly authorized agent</u> for approval on Form RF-1 (*DBE Replacement Request*). If the Contractor fails to follow this procedure, the Contractor may be disqualified from further bidding for a period of up to 6 months.

The Contractor shall comply with the following for replacement of a committed DBE:

(A) Performance Related Replacement

When a committed DBE is terminated for good cause as stated above, an additional DBE that was submitted at the time of bid may be used to fulfill the DBE commitment. A good faith effort will only be required for removing a committed DBE if there were no additional DBEs submitted at the time of bid to cover the same amount of work as the DBE that was terminated.

If a replacement DBE is not found that can perform at least the same amount of work as the terminated DBE, the Contractor shall submit a good faith effort documenting the steps taken. Such documentation shall include, but not be limited to, the following:

- (1) Copies of written notification to DBEs that their interest is solicited in contracting the work defaulted by the previous DBE or in subcontracting other items of work in the contract.
- (2) Efforts to negotiate with DBEs for specific subbids including, at a minimum:
- (a) The names, addresses, and telephone numbers of DBEs who were contacted.

SR-5001CA Safe Routes to Schools Sidewalk Improvements

- (b) A description of the information provided to DBEs regarding the plans and specifications for portions of the work to be performed.
- (3) A list of reasons why DBE quotes were not accepted.
- (4) Efforts made to assist the DBEs contacted, if needed, in obtaining bonding or insurance required by the Contractor.
- (B) Decertification Replacement
- (1) When a committed DBE is decertified by the NCDOT after the SAF (*Subcontract Approval Form*) has been received by <u>City of Greenville</u>, <u>City of Greenville</u> will not require the Contractor to solicit replacement DBE participation equal to the remaining work to be performed by the decertified firm. The participation equal to the remaining work performed by the decertified firm will count toward the contract goal requirement.
- (2) When a committed DBE is decertified prior to the <u>City of Greenville</u> receiving the SAF (*Subcontract Approval Form*) for the named DBE firm, the Contractor shall take all necessary and reasonable steps to replace the DBE subcontractor with another DBE subcontractor to perform at least the same amount of work to meet the DBE goal requirement. If a DBE firm is not found to do the same amount of work, a good faith effort must be submitted to <u>City Engineer or duly authorized agent</u> (see A herein for required documentation).

Changes in the Work

When the <u>City Engineer or duly authorized agent</u> makes changes that result in the reduction or elimination of work to be performed by a committed DBE, the Contractor will not be required to seek additional participation. When the <u>City Engineer or duly authorized agent</u> makes changes that result in additional work to be performed by a DBE based upon the Contractor's commitment, the DBE shall participate in additional work to the same extent as the DBE participated in the original contract work.

When the <u>City Engineer or duly authorized agent</u> makes changes that result in extra work, which has more than a minimal impact on the contract amount, the Contractor shall seek additional participation by DBEs unless otherwise approved by the <u>City Engineer or duly authorized agent.</u>

When the <u>City Engineer or duly authorized agent</u> makes changes that result in an alteration of plans or details of construction, and a portion or all of the work had been expected to be performed by a committed DBE, the Contractor shall seek participation by DBEs unless otherwise approved by the <u>City Engineer or duly authorized agent.</u>

When the Contractor requests changes in the work that result in the reduction or elimination of work that the Contractor committed to be performed by a DBE, the Contractor shall seek additional participation by DBEs equal to the reduced DBE participation caused by the changes.

SR-5001CA Safe Routes to Schools Sidewalk Improvements

Reports and Documentation

A SAF (*Subcontract Approval Form*) shall be submitted for all work which is to be performed by a DBE subcontractor. <u>City of Greenville</u> reserves the right to require copies of actual subcontract agreements involving DBE subcontractors.

When using transportation services to meet the contract commitment, the Contractor shall submit a proposed trucking plan in addition to the SAF. The plan shall be submitted prior to beginning construction on the project. The plan shall include the names of all trucking firms proposed for use, their certification type(s), the number of trucks owned by the firm, as well as the individual truck identification numbers, and the line item(s) being performed.

Within 30 calendar days of entering into an agreement with a DBE for materials, supplies or services, not otherwise documented by the SAF as specified above, the Contractor shall furnish the <u>City Engineer or duly authorized agent</u> a copy of the agreement. The documentation shall also indicate the percentage (60% or 100%) of expenditures claimed for DBE credit.

Reporting Disadvantaged Business Enterprise Participation

The Contractor shall provide the <u>City Engineer or duly authorized agent</u> with an accounting of payments made to all DBE firms, including material suppliers and contractors at all levels (prime, subcontractor, or second tier subcontractor). This accounting shall be furnished to the <u>City Engineer or duly authorized agent</u> for any given month by the end of the following month. Failure to submit this information accordingly may result in the following action:

- (A) Withholding of money due in the next partial pay estimate; or
- (B) Removal of an approved contractor from the prequalified bidders' list or the removal of other entities from the approved subcontractors list. (LGA may add to, change or delete this section.)

While each contractor (prime, subcontractor, 2nd tier subcontractor) is responsible for accurate accounting of payments to DBEs, it shall be the prime contractor's responsibility to report all monthly and final payment information in the correct reporting manner.

Failure on the part of the Contractor to submit the required information in the time frame specified may result in the disqualification of that contractor and any affiliate companies from further bidding until the required information is submitted.

Failure on the part of any subcontractor to submit the required information in the time frame specified may result in the disqualification of that contractor and any affiliate companies from being approved for work on future projects until the required information is submitted.

Contractors reporting transportation services provided by non-DBE lessees shall evaluate the value of services provided during the month of the reporting period only.

SR-5001CA Safe Routes to Schools Sidewalk Improvements

At any time, the <u>City Engineer or duly authorized agent</u> can request written verification of subcontractor payments.

The Contractor shall report the accounting of payments on the NCDOT's DBE-IS (Subcontractor Payment Information) with each invoice. Invoices will not be processed for payment until the DBE-IS is received.

Failure to Meet Contract Requirements

Failure to meet contract requirements in accordance with Subarticle 102-15(J) of the 2012 Standard Specifications may be cause to disqualify the Contractor.

CERTIFICATION FOR FEDERAL-AID CONTRACTS

The prospective participant certifies, by signing and submitting this bid or proposal, to the best of his or her knowledge and belief, that:

- (A) No Federal appropriated funds have been paid or will be paid, by or on behalf of the undersigned, to any person for influencing or attempting to influence an officer or employee of any Federal agency, a Member of Congress, an officer or employee of Congress, or an employee of a Member of Congress in connection with the awarding of any Federal contract, the making of any Federal grant, the making of any Federal loan, the entering into of any cooperative agreement, and the extension, continuation, renewal, amendment, or modification of any Federal contract, grant, loan, or cooperative agreement.
- (B) If any funds other than Federal appropriated funds have been paid or will be paid to any person for influencing or attempting to influence an officer or employee of any Federal agency, a Member of Congress, an officer or employee of Congress, or an employee of a Member of Congress in connection with this Federal contract, grant, loan, or cooperative agreement, the undersigned shall complete and submit Standard Form-LLL, *Disclosure Form to Report Lobbying*, in accordance with its instructions.

This certification is a material representation of fact upon which reliance was placed when this transaction was made or entered into. Submission of this certification is a prerequisite for making or entering into this transaction imposed by *Section 1352*, *Title 31*, *U.S. Code*. Any person who fails to file the required certification shall be subject to a civil penalty of not less than \$10,000 and not more than \$100,000 for each such failure.

The prospective participant also agrees by submitting his or her bid or proposal that he or she shall require that the language of this certification be included in all lower tier subcontracts, which exceed \$100,000 and that all such subrecipients shall certify and disclose accordingly.

SR-5001CA Safe Routes to Schools Sidewalk Improvements

CONTRACTOR'S LICENSE REQUIREMENTS:

If the successful bidder does not hold the proper license to perform any plumbing, heating, air conditioning, or electrical work in this contract, he will be required to sublet such work to a contractor properly licensed in accordance with *Article 2 of Chapter 87 of the General Statutes* (licensing of heating, plumbing, and air conditioning contractors) and *Article 4 of Chapter 87* of the *General Statutes* (licensing of electrical contractors).

U.S. DEPARTMENT OF TRANSPORTATION HOTLINE:

To report bid rigging activities call: 1-800-424-9071

The U.S. Department of Transportation (DOT) operates the above toll-free hotline Monday through Friday, 8:00 a.m. to 5:00 p.m. eastern time. Anyone with knowledge of possible bid rigging, bidder collusion, or other fraudulent activities should use the hotline to report such activities.

The hotline is part of the DOT's continuing effort to identify and investigate highway construction contract fraud and abuse is operated under the direction of the DOT Inspector General. All information will be treated confidentially and caller anonymity will be respected.

CARGO PREFERENCE ACT:

Privately owned United States-flag commercial vessels transporting cargoes are subject to the Cargo Preference Act (CPA) of 1954 requirements and regulations found in 46 CFR 381.7. Contractors are directed to clause (b) of 46 CFR 381.7 as follows:

- (b) Contractor and Subcontractor Clauses. "Use of United States-flag vessels: The contractor agrees-"
 - (1) To utilize privately owned United States-flag commercial vessels to ship at least 50 percent of the gross tonnage (computed separately for dry bulk carriers, dry cargo liners, and tankers) involved, whenever shipping any equipment, material, or commodities pursuant to this contract, to the extent such vessels are available at fair and reasonable rates for United States-flag commercial vessels.
 - (2) To furnish within 20 days following the date of loading for shipments originating within the United States or within 30 working days following the date of loading for shipments originating outside the United States a legible copy of a rated, 'on-board' commercial ocean bill-of-lading in English for each shipment of cargo described in paragraph (b) (1) of this section to both the Contracting Officer (through the prime contractor in the case of subcontractor bills-of-lading) and to the Division of National Cargo, Office of Market Development, Maritime Administration, Washington, DC 20590.
 - (3) To insert the substance of the provisions of this clause in all subcontracts issued

SR-5001CA Safe Routes to Schools Sidewalk Improvements

pursuant to this contract."

SUBSURFACE INFORMATION

Subsurface information is available on the roadway and structure portions of this project.

LOCATING EXISTING UNDERGROUND UTILITIES

Revise the 2012 Standard Specifications as follows:

Page 1-43, Article 105-8, line 28, after the first sentence, add the following:

Identify excavation locations by means of pre-marking with white paint, flags, or stakes or provide a specific written description of the location in the locate request.

VALUE ENGINEERING PROPOSAL:

Revise the 2012 Standard Specifications as follows:

Page 1-36, Subarticle 104-12(B) Evaluation of Proposals, lines 42-44, replace the fourth sentence of the second paragraph with the following:

Pending execution of a formal supplemental agreement implementing an approved VEP and transferal of final plans (hard copy and electronic) sealed by an engineer licensed in the State of North Carolina incorporating an approved VEP to the Resident Engineer and the State Value Management Engineer, the Contractor shall remain obligated to perform the work in accordance with the terms of the existing contract.

Page 1-37, Subarticle 104-12(D) Preliminary Review, lines 9-12, replace the first sentence of the first paragraph with the following:

Should the Contractor desire a preliminary review of a possible VEP, before expending considerable time and expense in full development, a copy of the Preliminary VEP shall be submitted to the Project Manager at lraynor@greenvillenc.gov

Page 1-37, Subarticle 104-12(E) Final Proposal, lines 22-23, replace the first sentence of the first paragraph with the following:

A copy of the Final VEP shall be submitted by the Contractor to the Project Manager at lraynor@greenvillenc.gov.

Page 1-38, Subarticle 104-12(F) Modifications, lines 2-8, replace the first paragraph with the following:

To facilitate the preparation of revisions to contract drawings, the Contractor may purchase reproducible copies of drawings for his use through the City of Greenville Public Works

SR-5001CA Safe Routes to Schools Sidewalk Improvements

Department. The preparation of new design drawings by or for the Contractor shall be coordinated with the appropriate Design Branch through the State Value Management Engineer. The Contractor shall provide, at no charge to the Municipality, one set of reproducible drawings of the approved design needed to implement the VEP. Drawings (hard copy and electronic) which are sealed by an engineer licensed in the State of North Carolina shall be submitted to the City of Greenville Project Manager no later than ten (10) business days after acceptance of a VEP unless otherwise permitted.

Page 1-38, Subarticle 104-12(F) Modifications, line 17, add the following at the end of the third paragraph:

Supplemental agreements executed for design-bid-build contracts shall reflect any realized savings in the corresponding line items. Supplemental agreements executed for design-build contracts shall add one line item deducting the full savings from the total contract price and one line item crediting the Contractor with 50% of the total VEP savings.

Page 1-38, Subarticle 104-12(F) Modifications, lines 45-47, replace the eighth paragraph with the following:

Unless and until a supplemental agreement is executed and issued by the Department and final plans (hard copy and electronic) sealed by an engineer licensed in the State of North Carolina incorporating an approved VEP have been provided to the Project Manager and the State Value Management Engineer, the Contractor shall remain obligated to perform the work in accordance with the terms of the existing contract.

RESOURCE CONSERVATION AND ENVIRONMENTALLY SUSTAINABLE PRACTICES

In accordance with North Carolina Executive Order 156, NCGS 130A-309.14(3), and NCGS 136-28.8, it is the objective of the Department to aid in the reduction of materials that become a part of our solid waste stream, to divert materials from landfills, to find ways to recycle and reuse materials, to consider and minimize, where economically feasible, the environmental impacts associated with agency land use and acquisition, construction, maintenance and facility management for the benefit of the Citizens of North Carolina.

To achieve the mission of reducing environmental impacts across the state, the Department is committed to supporting the efforts to initiate, develop and use products and construction methods that incorporate the use of recycled, solid waste products and environmentally sustainable practices in accordance with Article 104-13 of the *Standard Specifications*.

Report the quantities of reused or recycled materials either incorporated in the project or diverted from landfills and any practice that minimizes the environmental impact on the project annually on the Project Construction Reuse and Recycling Reporting Form. The Project Construction Reuse and Recycling Reporting Form and a location tool for local recycling facilities are available at:

SR-5001CA Safe Routes to Schools Sidewalk Improvements

http://connect.ncdot.gov/resources/Environmental/Pages/North-Carolina-Recycling-Locations.aspx.

Submit the Project Construction Reuse and Recycling Reporting Form by August 1 annually to <u>valuemanagementunit@ncdot.gov</u>. For questions regarding the form or reporting, please contact the State Value Management Engineer at 919-707-4810.

DOMESTIC STEEL

Revise the 2012 Standard Specifications as follows:

Page 1-49, Subarticle 106-1(B) Domestic Steel, lines 2-7, replace the first paragraph with the following:

All steel and iron products that are permanently incorporated into this project shall be produced in the United States except minimal amounts of foreign steel and iron products may be used provided the combined material cost of the items involved does not exceed 0.1% of the total amount bid for the entire project or \$2,500, whichever is greater. If invoices showing the cost of the material are not provided, the amount of the bid item involving the foreign material will be used for calculations. This minimal amount of foreign produced steel and iron products permitted for use is not applicable to high strength fasteners. Domestically produced high strength fasteners are required.

TWELVE MONTH GUARANTEE - LGA Projects

- (A) The Contractor shall guarantee materials and workmanship against latent and patent defects arising from faulty materials, faulty workmanship or negligence for a period of twelve months following the date of final acceptance of the work for maintenance and shall replace such defective materials and workmanship without cost to **City of Greenville**. The Contractor will not be responsible for damage due to faulty design, normal wear and tear, for negligence on the part of **City of Greenville**, and/or for use in excess of the design.
- (B) Where items of equipment or material carry a manufacturer's guarantee for any period in excess of twelve months, then the manufacturer's guarantee shall apply for that particular piece of equipment or material. **City of Greenville**'s first remedy shall be through the manufacturer although the Contractor is responsible for invoking the warranted repair work with the manufacturer. The Contractor's responsibility shall be limited to the term of the manufacturer's guarantee. **City of Greenville** would be afforded the same warranty as provided by the Manufacturer.

This guarantee provision shall be invoked only for major components of work in which the Contractor would be wholly responsible for under the terms of the contract. Examples would include pavement structures, bridge components, and sign structures. This provision will not be used as a mechanism to force the Contractor to return to the project to make repairs or perform

SR-5001CA Safe Routes to Schools Sidewalk Improvements

additional work that **City of Greenville** would normally compensate the Contractor for. In addition, routine maintenance activities (i.e. mowing grass, debris removal, ruts in earth shoulders,) are not parts of this guarantee.

Appropriate provisions of the payment and/or performance bonds shall cover this guarantee for the project.

GIFTS FROM VENDORS AND CONTRACTORS

By Executive Order 24, issued by Governor Perdue, and *N.C.G.S.*§ 133-32, it is unlawful for any vendor or contractor (i.e. architect, bidder, contractor, construction manager, design professional, engineer, landlord, offeror, seller, subcontractor, supplier, or vendor), to make gifts or to give favors to any State employee of the Governor's Cabinet Agencies (i.e. Administration, Commerce, Correction, Crime Control and Public Safety, Cultural Resources, Environment and Natural Resources, Health and Human Services, Juvenile Justice and Delinquency Prevention, Revenue, Transportation, and the Office of the Governor). This prohibition covers those vendors and contractors who:

- (A) Have a contract with a governmental agency; or
- (B) Have performed under such a contract within the past year; or
- (C) Anticipate bidding on such a contract in the future.

For additional information regarding the specific requirements and exemptions, vendors and contractors are encouraged to review Executive Order 24 and *N.C.G.S.* § 133-32.

Executive Order 24 also encouraged and invited other State Agencies to implement the requirements and prohibitions of the Executive Order to their agencies. Vendors and contractors should contact other State Agencies to determine if those agencies have adopted Executive Order 24.

LIABILITY INSURANCE

Revise the 2012 Standard Specifications as follows:

Page 1-60, Article 107-15 LIABILITY INSURANCE, line 16, add the following as the second sentence of the third paragraph:

Prior to beginning services, all contractors shall provide proof of coverage issued by a workers' compensation insurance carrier, or a certificate of compliance issued by the Department of Insurance for self-insured subcontractors, irrespective of whether having regularly in service fewer than three employees.

SR-5001CA Safe Routes to Schools Sidewalk Improvements

EROSION AND SEDIMENT CONTROL/STORMWATER CERTIFICATION:

(1-16-07) (Rev 11-22-16) 105-16, 225-2, 16 SP1 G180

General

Schedule and conduct construction activities in a manner that will minimize soil erosion and the resulting sedimentation and turbidity of surface waters. Comply with the requirements herein regardless of whether or not a National Pollution discharge Elimination System (NPDES) permit for the work is required.

Establish a chain of responsibility for operations and subcontractors' operations to ensure that the *Erosion and Sediment Control/Stormwater Pollution Prevention Plan* is implemented and maintained over the life of the contract.

- (A) Certified Supervisor Provide a certified Erosion and Sediment Control/Stormwater Supervisor to manage the Contractor and subcontractor operations, insure compliance with Federal, State and Local ordinances and regulations, and manage the Quality Control Program.
- (B) *Certified Foreman* Provide a certified, trained foreman for each construction operation that increases the potential for soil erosion or the possible sedimentation and turbidity of surface waters.
- (C) *Certified Installer* Provide a certified installer to install or direct the installation for erosion or sediment/stormwater control practices.
- (D) *Certified Designer* Provide a certified designer for the design of the erosion and sediment control/stormwater component of reclamation plans and, if applicable, for the design of the project erosion and sediment control/stormwater plan.

Roles and Responsibilities

- (A) Certified Erosion and Sediment Control/Stormwater Supervisor The Certified Supervisor shall be Level II and responsible for ensuring the erosion and sediment control/stormwater plan is adequately implemented and maintained on the project and for conducting the quality control program. The Certified Supervisor shall be on the project within 24 hours notice from initial exposure of an erodible surface to the project's final acceptance. Perform the following duties:
 - (1) Manage Operations Coordinate and schedule the work of subcontractors so that erosion and sediment control/stormwater measures are fully executed for each operation and in a timely manner over the duration of the contract.
 - (a) Oversee the work of subcontractors so that appropriate erosion and sediment control/stormwater preventive measures are conformed to at each stage of the work.

SR-5001CA Safe Routes to Schools Sidewalk Improvements

- (b) Prepare the required National Pollutant Discharge Elimination System (NPDES) Inspection Record and submit to the Engineer.
- (c) Attend all weekly or monthly construction meetings to discuss the findings of the NPDES inspection and other related issues.
- (d) Implement the erosion and sediment control/stormwater site plans requested.
- (e) Provide any needed erosion and sediment control/stormwater practices for the Contractor's temporary work not shown on the plans, such as, but not limited to work platforms, temporary construction, pumping operations, plant and storage yards, and cofferdams.
- (f) Acquire applicable permits and comply with requirements for borrow pits, dewatering, and any temporary work conducted by the Contractor in jurisdictional areas.
- (g) Conduct all erosion and sediment control/stormwater work in a timely and workmanlike manner.
- (h) Fully perform and install erosion and sediment control/stormwater work prior to any suspension of the work.
- (i) Coordinate with Department, Federal, State and Local Regulatory agencies on resolution of erosion and sediment control/stormwater issues due to the Contractor's operations.
- (j) Ensure that proper cleanup occurs from vehicle tracking on paved surfaces or any location where sediment leaves the Right-of-Way.
- (k) Have available a set of erosion and sediment control/stormwater plans that are initialed and include the installation date of Best Management Practices. These practices shall include temporary and permanent groundcover and be properly updated to reflect necessary plan and field changes for use and review by Department personnel as well as regulatory agencies.
- (2) Requirements set forth under the NPDES Permit The Department's NPDES Stormwater permit (NCS000250) outlines certain objectives and management measures pertaining to construction activities. The permit references NCG010000, General Permit to Discharge Stormwater under the NPDES, and states that the Department shall incorporate the applicable requirements into its delegated Erosion and Sediment Control Program for construction activities disturbing one or more acres of land. The Department further incorporates these requirements on all contracted bridge and culvert work at jurisdictional waters, regardless of size. Some of the requirements are, but are not limited to:
 - (a) Control project site waste to prevent contamination of surface or ground waters of the state, i.e. from equipment operation/maintenance, construction materials, concrete washout, chemicals, litter, fuels, lubricants, coolants, hydraulic fluids, any other petroleum products, and sanitary waste.
 - (b) Inspect erosion and sediment control/stormwater devices and stormwater discharge outfalls at least once every 7 calendar days and within 24 hours after a rainfall event of 0.5 inch that occurs within a 24 hour period. Additional monitoring may be required at the discretion of Division of Water Resources

SR-5001CA Safe Routes to Schools Sidewalk Improvements

- personnel if the receiving stream is 303(d) listed for turbidity and the project has had documented problems managing turbidity.
- (c) Maintain an onsite rain gauge or use the Department's Multi-Sensor Precipitation Estimate website to maintain a daily record of rainfall amounts and dates.
- (d) Maintain erosion and sediment control/stormwater inspection records for review by Department and Regulatory personnel upon request.
- (e) Implement approved reclamation plans on all borrow pits, waste sites and staging areas.
- (f) Maintain a log of turbidity test results as outlined in the Department's Procedure for Monitoring Borrow Pit Discharge.
- (g) Provide secondary containment for bulk storage of liquid materials.
- (h) Provide training for employees concerning general erosion and sediment control/stormwater awareness, the Department's NPDES Stormwater Permit NCS000250 requirements, and the applicable requirements of the *General Permit, NCG010000*.
- (i) Report violations of the NPDES permit to the Engineer immediately who will notify the Division of Water Quality Regional Office within 24 hours of becoming aware of the violation.
- (3) Quality Control Program Maintain a quality control program to control erosion, prevent sedimentation and follow provisions/conditions of permits. The quality control program shall:
 - (a) Follow permit requirements related to the Contractor and subcontractors' construction activities.
 - (b) Ensure that all operators and subcontractors on site have the proper erosion and sediment control/stormwater certification.
 - (c) Notify the Engineer when the required certified erosion and sediment control/stormwater personnel are not available on the job site when needed.
 - (d) Conduct the inspections required by the NPDES permit.
 - (e) Take corrective actions in the proper timeframe as required by the NPDES permit for problem areas identified during the NPDES inspections.
 - (f) Incorporate erosion control into the work in a timely manner and stabilize disturbed areas with mulch/seed or vegetative cover on a section-by-section basis.
 - (g) Use flocculants approved by state regulatory authorities where appropriate and where required for turbidity and sedimentation reduction.
 - (h) Ensure proper installation and maintenance of temporary erosion and sediment control devices.
 - (i) Remove temporary erosion or sediment control devices when they are no longer necessary as agreed upon by the Engineer.
 - (j) The Contractor's quality control and inspection procedures shall be subject to review by the Engineer. Maintain NPDES inspection records and make records available at all times for verification by the Engineer.

SR-5001CA Safe Routes to Schools Sidewalk Improvements

- (B) Certified Foreman At least one Certified Foreman shall be onsite for each type of work listed herein during the respective construction activities to control erosion, prevent sedimentation and follow permit provisions:
 - (1) Foreman in charge of grading activities
 - (2) Foreman in charge of bridge or culvert construction over jurisdictional areas
 - (3) Foreman in charge of utility activities

The Contractor may request to use the same person as the Level II Supervisor and Level II Foreman. This person shall be onsite whenever construction activities as described above are taking place. This request shall be approved by the Engineer prior to work beginning.

The Contractor may request to name a single Level II Foreman to oversee multiple construction activities on small bridge or culvert replacement projects. This request shall be approved by the Engineer prior to work beginning.

- (C) *Certified Installers* Provide at least one onsite, Level I Certified Installer for each of the following erosion and sediment control/stormwater crew:
 - (1) Seeding and Mulching
 - (2) Temporary Seeding
 - (3) Temporary Mulching
 - (4) Sodding
 - (5) Silt fence or other perimeter erosion/sediment control device installations
 - (6) Erosion control blanket installation
 - (7) Hydraulic tackifier installation
 - (8) Turbidity curtain installation
 - (9) Rock ditch check/sediment dam installation
 - (10) Ditch liner/matting installation
 - (11) Inlet protection
 - (12) Riprap placement
 - (13) Stormwater BMP installations (such as but not limited to level spreaders, retention/detention devices)
 - (14) Pipe installations within jurisdictional areas

If a Level I *Certified Installer* is not onsite, the Contractor may substitute a Level II Foreman for a Level I Installer, provided the Level II Foreman is not tasked to another crew requiring Level II Foreman oversight.

(D) Certified Designer - Include the certification number of the Level III-B Certified Designer on the erosion and sediment control/stormwater component of all reclamation plans and if applicable, the certification number of the Level III-A Certified Designer on the design of the project erosion and sediment control/stormwater plan.

SR-5001CA Safe Routes to Schools Sidewalk Improvements

Preconstruction Meeting

Furnish the names of the *Certified Erosion and Sediment Control/Stormwater Supervisor*, *Certified Foremen*, *Certified Installers* and *Certified Designer* and notify the Engineer of changes in certified personnel over the life of the contract within 2 days of change.

Ethical Responsibility

Any company performing work for the North Carolina Department of Transportation has the ethical responsibility to fully disclose any reprimand or dismissal of an employee resulting from improper testing or falsification of records.

Revocation or Suspension of Certification

Upon recommendation of the Chief Engineer to the certification entity, certification for *Supervisor*, *Certified Foremen*, *Certified Installers* and *Certified Designer* may be revoked or suspended with the issuance of an *Immediate Corrective Action (ICA)*, *Notice of Violation (NOV)*, or *Cease and Desist Order* for erosion and sediment control/stormwater related issues.

The Chief Engineer may recommend suspension or permanent revocation of certification due to the following:

- (A) Failure to adequately perform the duties as defined within this certification provision.
- (B) Issuance of an ICA, NOV, or Cease and Desist Order.
- (C) Failure to fully perform environmental commitments as detailed within the permit conditions and specifications.
- (D) Demonstration of erroneous documentation or reporting techniques.
- (E) Cheating or copying another candidate's work on an examination.
- (F) Intentional falsification of records.
- (G) Directing a subordinate under direct or indirect supervision to perform any of the above actions.
- (H) Dismissal from a company for any of the above reasons.
- (I) Suspension or revocation of one's certification by another entity.

Suspension or revocation of a certification will be sent by certified mail to the certificant and the Corporate Head of the company that employs the certificant.

A certificant has the right to appeal any adverse action which results in suspension or permanent revocation of certification by responding, in writing, to the Chief Engineer within 10 calendar days after receiving notice of the proposed adverse action.

Chief Engineer 1536 Mail Service Center Raleigh, NC 27699-1536

SR-5001CA Safe Routes to Schools Sidewalk Improvements

Failure to appeal within 10 calendar days will result in the proposed adverse action becoming effective on the date specified on the certified notice. Failure to appeal within the time specified will result in a waiver of all future appeal rights regarding the adverse action taken. The certificant will not be allowed to perform duties associated with the certification during the appeal process.

The Chief Engineer will hear the appeal and make a decision within 7 days of hearing the appeal. Decision of the Chief Engineer will be final and will be made in writing to the certificant.

If a certification is temporarily suspended, the certificant shall pass any applicable written examination and any proficiency examination, at the conclusion of the specified suspension period, prior to having the certification reinstated.

Measurement and Payment

Certified Erosion and Sediment Control/Stormwater Supervisor, Certified Foremen, Certified Installers and Certified Designer will be incidental to the project for which no direct compensation will be made.

PROCEDURE FOR MONITORING BORROW PIT DISCHARGE

Water discharge from borrow pit sites shall not cause surface waters to exceed 50 NTUs (nephelometric turbidity unit) in streams not designated as trout waters and 10 NTUs in streams, lakes or reservoirs designated as trout waters. For lakes and reservoirs not designated as trout waters, the turbidity shall not exceed 25 NTUs. If the turbidity exceeds these levels due to natural background conditions, the existing turbidity level shall not be increased.

If during any operating day, the downstream water quality exceeds the standard, the Contractor shall do all of the following:

- (A) Either cease discharge or modify the discharge volume or turbidity levels to bring the downstream turbidity levels into compliance, or
- (B) Evaluate the upstream conditions to determine if the exceedance of the standard is due to natural background conditions. If the background turbidity measurements exceed the standard, operation of the pit and discharge can continue as long as the stream turbidity levels are not increased due to the discharge.
- (C) Measure and record the turbidity test results (time, date and sampler) at all defined sampling locations 30 minutes after startup and at a minimum, one additional sampling of all sampling locations during that 24-hour period in which the borrow pit is discharging.
- (D) Notify DWQ within 24 hours of any stream turbidity standard exceedances that are not brought into compliance.

During the Environmental Assessment required by Article 230-4 of the 2012 Standard Specifications, the Contractor shall define the point at which the discharge enters into the State's

SR-5001CA Safe Routes to Schools Sidewalk Improvements

surface waters and the appropriate sampling locations. Sampling locations shall include points upstream and downstream from the point at which the discharge enters these waters. Upstream sampling location shall be located so that it is not influenced by backwater conditions and represents natural background conditions. Downstream sampling location shall be located at the point where complete mixing of the discharge and receiving water has occurred.

The discharge shall be closely monitored when water from the dewatering activities is introduced into jurisdictional wetlands. Any time visible sedimentation (deposition of sediment) on the wetland surface is observed, the dewatering activity will be suspended until turbidity levels in the stilling basin can be reduced to a level where sediment deposition does not occur. Staining of wetland surfaces from suspended clay particles, occurring after evaporation or infiltration, does not constitute sedimentation. No activities shall occur in wetlands that adversely affect the functioning of a wetland. Visible sedimentation will be considered an indication of possible adverse impacts on wetland use.

The Engineer will perform independent turbidity tests on a random basis. These results will be maintained in a log within the project records. Records will include, at a minimum, turbidity test results, time, date and name of sampler. Should the Department's test results exceed those of the Contractor's test results, an immediate test shall be performed jointly with the results superseding the previous test results of both the Department and the Contractor.

The Contractor shall use the NCDOT Turbidity Reduction Options for Borrow Pits Matrix, available at

http://www.ncdot.gov/doh/operations/dp_chief_eng/roadside/fieldops/downloads/Files/Turbidity ReductionOptionSheet.pdf to plan, design, construct, and maintain BMPs to address water quality standards. Tier I Methods include stilling basins which are standard compensatory BMPs. Other Tier I methods are noncompensatory and shall be used when needed to meet the stream turbidity standards. Tier II Methods are also noncompensatory and are options that may be needed for protection of rare or unique resources or where special environmental conditions exist at the site which have led to additional requirements being placed in the DWQ's 401 Certifications and approval letters, Isolated Wetland Permits, Riparian Buffer Authorization or a DOT Reclamation Plan's Environmental Assessment for the specific site. Should the Contractor exhaust all Tier I Methods on a site exclusive of rare or unique resources or special environmental conditions, Tier II Methods may be required by regulators on a case by case basis per supplemental agreement.

The Contractor may use cation exchange capacity (CEC) values from proposed site borings to plan and develop the bid for the project. CEC values exceeding 15 milliequivalents per 100 grams of soil may indicate a high potential for turbidity and should be avoided when dewatering into surface water is proposed.

No additional compensation for monitoring borrow pit discharge will be paid.

SR-5001CA Safe Routes to Schools Sidewalk Improvements

EMPLOYMENT

Revise the 2012 Standard Specifications as follows:

Page 1-20, Subarticle 102-15(O), delete and replace with the following:

(O) Failure to restrict a former Department employee as prohibited by Article 108-5.

Page 1-65, Article 108-5 Character of Workmen, Methods, and Equipment, line 32, delete all of line 32, the first sentence of the second paragraph and the first word of the second sentence of the second paragraph.

STATE HIGHWAY ADMINISTRATOR TITLE CHANGE

Revise the 2012 Standard Specifications as follows:

Replace all references to "State Highway Administrator" with "Chief Engineer".

SUBLETTING OF CONTRACT

Revise the 2012 Standard Specifications as follows:

Page 1-66, Article 108-6 Subletting of Contract, line 37, add the following as the second sentence of the first paragraph:

All requests to sublet work shall be submitted within 30 days of the date of availability or prior to expiration of 20% of the contract time, whichever date is later, unless otherwise approved by the Engineer.

Page 1-67, Article 108-6 Subletting of Contract, line 7, add the following as the second sentence of the fourth paragraph:

Purchasing materials for subcontractors is not included in the percentage of work required to be performed by the Contractor. If the Contractor sublets items of work but elects to purchase material for the subcontractor, the value of the material purchased will be included in the total dollar amount considered to have been sublet.

REVISION TO FHWA-1273 CONCERNING TAP-FUNDED PROJECTS:

Revise the *Standard Special Provision FHWA-1273 Required Contract Provisions Federal-Aid Construction Contracts* as follows:

Replace the last sentence in Section I.4 and the third sentence in the first paragraph of Section IV with the following:

SR-5001CA Safe Routes to Schools Sidewalk Improvements

Transportation Alternative Program (TAP)-funded projects shall have the same requirements as Federal-Aid highway projects except physical location exceptions will not apply.

NCDOT STANDARD SPECIAL PROVISIONS:

The following Special Provisions are policies and procedures of the North Carolina Department of Transportation. As a recipient of NCDOT Sponsored Federal-aid Highway Funds, City of Greenville and Contractor shall be committed to carrying out the responsibilities associated with these Special Provisions. Any conflict between the NCDOT Standard Specifications, these Special Provisions, and the project plans and specifications will be resolved by the Project Engineer in favor of the NCDOT Standards

MATERIALS SAMPLING AND TESTING

The City will select an independent company for materials sampling and testing with a recognized and approved testing laboratory. The expense of such tests shall be borne by the City unless otherwise specified. No direct payment will be made for coordination of these tests as such costs will be considered incidental to other work being paid for by the various items in the contract.

The City, or its representative, shall schedule and coordinate each test. The City shall have the option to reject request for testing due to the Contractor's inadequate preparation of material or other reasonable causes determined by the City as necessary for the delay of testing. The Contractor shall notify the City 48 hours ahead of time of a requested test and shall supply all material to independent company for tests. The independent company will provide test results to the City. Any cost resulting from the City requiring recompaction or retesting of a previously compacted and tested fill shall be borne by the Contractor.

SURVEYING AND LAYOUT

Surveying and Layout in accordance with NCDOT Standard Specifications for the construction of this project shall be the responsibility of the Contractor. All work under this Contract shall be constructed in accordance with the lines and grades shown on the Contract Drawings or as directed by the Engineer. The Contractor shall be responsible for all the field horizontal layout and vertical control of the improvements to be constructed under this Contract including connection to new and existing facilities and other items necessary for completion of the Contract.

The Engineer will furnish the Contractor Contract Drawings showing the location of the proposed improvements and appurtenances to be constructed under this Contract. The contract drawings will also identify the location and elevation of project control benchmarks to be used for field project control. The Contractor shall be responsible for all other ground control.

All elevations refer to the assumed project datum. Elevation of existing ground, structures, and

SR-5001CA Safe Routes to Schools Sidewalk Improvements

appurtenances are believed to be reasonably correct but are not guaranteed to be absolute and therefore are presented only as an approximation. Any error or apparent discrepancy in the data shown or omissions of data required for accurately accomplishing the stake-out survey shall be referred immediately to the Engineer for interpretation or correction.

The Contractor shall furnish all personnel, materials, and equipment necessary for the layout work required for work under this Contract. The Contractor shall be solely responsible for all locations, dimensions, and levels, and shall field verify all elevations and dimensions. No data other than the information contained in the Contract Drawings and Specifications, and written orders of the Engineer shall justify departure from the dimensions or levels required by the Contract Drawings.

The Contractor's layout work shall be done by a competent NC Registered Professional Land Surveyor, registered to practice in North Carolina and capable of interpreting the survey data furnished and control points established on the ground for the purpose of laying out his work both horizontally and vertically. The Contractor shall furnish the Engineer with the name and qualifications of the proposed Professional Land Surveyor, prior to commencing work.

Contractor shall establish all base lines for the location of the principal component parts of the work together with a suitable number of bench marks adjacent to the work. Based upon the information provided by the Contract Drawings, the Contractor shall develop and make all detail surveys necessary for construction including slope stakes for all working points, lines, and elevations.

Contractor shall have the responsibility to carefully preserve the bench marks, reference points and stakes; and in the case of destruction thereof by the Contractor or resulting from his negligence, the Contractor shall be charged with the expense and damage resulting there from and shall be responsible for any mistakes that may be caused by the unnecessary loss or disturbance of such bench marks, reference points, and stakes.

Existing or new control points, property markers, and monuments that will be or are destroyed during the normal causes of construction shall be reestablished by the Contractor; and all reference ties recorded therefore shall be furnished to the Engineer. All computations necessary to establish the exact position of the work shall be made and preserved by the Contractor.

The Engineer may check all or any portion of the layout work, at any time during construction. The Contractor shall afford all necessary assistance to the Engineer in carrying out such checks. Any necessary corrections to the work shall be immediately made by the Contractor. Such checking by the Engineer shall not relieve the Contractor of any responsibilities for the accuracy of completeness of his work.

Prior to Certification of Substantial Completion the Contractor shall provide the Record Survey of as-built improvements as specified in the project.

SR-5001CA Safe Routes to Schools Sidewalk Improvements

INSURANCE AND INDEMNITY

To the fullest extent permitted by laws and regulations, the **Contractor** shall indemnify and hold harmless the **City** and its officials, agents, and employees from and against all claims, damages, losses, and expenses, direct, indirect, or consequential (including but not limited to fees and charges of engineers or architects, attorneys, and other professionals and costs related to court action or arbitration) arising out of or resulting from the performance of this Contract or the actions of the **Contractor** or its officials, employees, or contractors under this Contract or under the contracts entered into by the **Contractor** in connection with this Contract. This indemnification shall survive the termination of this agreement.

In addition, **Contractor** shall comply with the North Carolina Workers' Compensation Act and shall provide for the payment of workers' compensation to its employees in the manner and to the extent required by such Act. **Contractor** shall supply **City** with certification of insurance for workers' compensation coverage with North Carolina statutory limits.

Contractor shall maintain, at its expense, the following minimum insurance coverage:

General Liability with Combined Single Limit Bodily Injury and Property Damage not less than \$1,000,000 and Products and Completed Operations Liability not less than \$1,000,000.

Contractor agrees to furnish **City** proof of compliance with the insurance coverage requirements of this contract prior to commencing work. **City and NCDOT** shall be listed as insured parties on insurance form. **Contractor** shall furnish **City** a certificate of insurance from an insurance company, licensed to do business in the State of North Carolina and acceptable to **City** verifying the existence of any insurance coverage required by **City**. The certificate will provide for thirty (30) days advance notice in the event of termination or cancellation of coverage.

TAXES & LICENSES:

The Contractor will pay all sales, consumer, use and other similar taxes required by the law of the place where the project is performed. The Contractor shall provide along with each pay request a detailed list of all sales taxes paid along with a copy of all invoices, on forms approved by the City, for all materials incorporated into this project and all consumable materials used in the construction of the project. The Contractor shall maintain on file for up to three (3) years a copy of all invoices and the list of sales tax paid on this project.

The successful bidder will be required to obtain a "Privilege License" from the City of Greenville prior to executing the contract. Information on the City's requirements for privileged licenses can be found here: http://www.greenvillenc.gov/government/financial-services/privilege-licenses

SR-5001CA Safe Routes to Schools Sidewalk Improvements

WORK HOURS:

The standard work hours will be Monday thru Friday 8:00 AM to 5:00 PM. No work shall commence outside of standard work hours or during the weekend without written approval from the City Engineer or their authorized agent.

MAINTAINING ACCESS

<u>Limitation of Operations</u>

The Contractor shall control his operations and the operations of his subcontractors and all suppliers so as to provide for the free and unobstructed movement of traffic.

When the work requires the Contractor to conduct his operations in an area, which disrupts the public access, the work shall be coordinated with the Director of Public Works at least 48 hours prior to commencement of such work.

The Contractor shall not close an area until so authorized by the Director of Public Works and until the necessary temporary sign(s) is in place.

STORAGE OF MATERIALS

In addition to Section 106-5 of the January 2012 North Carolina Department of Transportation Standards and Specifications for Roadways and Structures the following shall also apply:

Private property shall not be used for storage purposes without written permission of the Owner or lessee of such property. The Contractor shall make all arrangements and bear all expenses for the storage of materials on private property. Upon request, the Contractor shall furnish the Director of Public Works a copy of the property owner's permission.

USE OF PREMISES

The Contractor shall confine his equipment, storage of materials, and construction operations to the contract limits as shown on the Drawings or if no contract limits are shown, to the right-of-way shown and as prescribed by ordinances or permits or as may be directed by the City of Greenville and shall not unreasonably encumber the site or public rights of way with his materials and construction equipment.

The Contractor shall comply with all reasonable instructions of the City of Greenville and the ordinances and codes of the City of Greenville, regarding signs, advertising, traffic, fires, explosives, danger signals, and barricades.

WATER SUPPLY

The Contractor will be responsible for organizing a water source. No separate payment will be

SR-5001CA Safe Routes to Schools Sidewalk Improvements

made for this work, and all associated costs will be considered incidental to other items in the contract.

BID EVALUATION:

It is the intent of these Contract Documents to:

Obtain Bids based upon Unit Prices that have been applied to the Bid Sheets in the Bid Form.

If the lowest responsible Total Base Bid is within the available funds, the Contract will be awarded to the lowest responsible Total Base Bid Bidder. Based on unit bid prices and the availability of funds to the City, the City may then elect to add alternate bid items based on the total bid amount for each Bid Alternate item.

Alternate Bid items are independent of the Base Bid and independent of each individual Alternate Bid item.

EXECUTION OF CONTRACT

In addition to Section 103-7, 103-8 and 103-9 of the NCDOT 2012 Standard Specifications, when the Owner gives a Notice of Award to the Successful Bidder, it will be accompanied by the required number of unsigned counterparts of the Agreement with all other written Contract Documents attached. Within fifteen days thereafter Contractor shall sign and deliver the required number of counterparts of the Agreement and attached documents to the Owner with the required Bonds. Within ten days thereafter Owner shall deliver one fully signed counterpart to Contractor. Each counterpart is to be accompanied by a complete set of the Drawings with appropriate identification.

SUBMITTALS AND SHOP DRAWINGS:

Unless otherwise specified herein, the Contractor shall submit shop drawings for construction materials for acceptance by the Engineer, prior to use of any material on the project site. Submittals shall be made for, but not limited to, the following items: asphalt, concrete, storm drainage, public utility, and structure products. The Contractor shall submit five (5) sets of shop drawings for each material to be reviewed by the Engineer. The Engineer shall have twenty-one (21) calendar days to complete the review. Upon review, notification will be provided to the City and the Contractor of acceptance, corrections needed, or rejection of the materials. No separate payment will be made for this work, and all associated costs will be considered incidental to other items in the contract.

REQUEST FOR INFORMATION (RFI) PROCEDURES

All requests for information need to be sent to the Engineer in writing. The Engineer will respond in a timely manner.

SR-5001CA Safe Routes to Schools Sidewalk Improvements

VIDEOTAPE AND PHOTOGRAPHS OF PROJECT SITE

The Contractor will videotape and photograph the project site in its entirety before construction begins, with emphasis on properties adjoining the project, drives, trees, appurtenances and other distinguishing features. Appropriate narration will include location and description of property and physical features. The Contractor will provide two copies of the project tape in DVD format and two copies of photographs to the City. No separate payment will be made for this work, and all associated costs will be considered incidental to other items in the contract.

RULES OF MEDIATION

In the event of conflict, the Rules of Mediation established by NC Superior Court NCGS 7A-38.3B will apply. The only Rules of Mediation allowed are those established by N.C. Superior Court NCGS 7A-38.3B.

RECORD SURVEY

Conduct a field record survey of as-built project improvements by an NC Licensed Professional Land Surveyor and provide resulting data to the project Engineer in print and digital formats.

All mapped improvements shall be on an accurate graphical representation, neatly lettered, properly dimensioned and identified on a mylar reproducible tracing 24" x 36" in size at scale designated by the Engineer.

Identification and location of site improvements shall conform to the recommended standards of the North Carolina Licensing Board for Professional Engineers and Land Surveyors. Record Survey is to be provided by the Contractor.

- a. Limits: The subject property as defined by the Contract Documents.
- b. Control: Vertical control shall be based on the benchmarks on the site. Baselines shall be established in such a manner as to accurately locate spot elevations in a 50 foot minimum grid pattern. All top and toe slopes with centerline of draws and ditches shall be located.
- c. Improvements: All planimetric information shall be tied to the established grid. Contours shall be drawn at a 1 foot interval with spot elevations at high and low points. Within the area to be surveyed, locate all improvements and identify the following:

Finished trail grades.

Curbing, walks and paving.

Curb cuts and access drives.

Storm drainage improvements (with invert elevations).

Sanitary Sewer improvements (with invert elevations).

Curb ramps.

Upon completion of record survey, submit in print and digital format to the Engineer for the Owner's record. No additional compensation will be provided for costs associated with this work as it is considered incidental to other work being performed under the contract.

SR-5001CA Safe Routes to Schools Sidewalk Improvements

BUILDING PERMIT

The Contractor will be required to obtain a building permit from the City of Greenville. No separate payment will be made for this work, and all associated costs will be considered incidental to other items in the contract.

DRUG FREE WORKPLACE:

The Contractor is to provide and maintain a drug free workplace, including certification, in accordance with the Federal Drug Free Workplace Act of 1988 (40 CFR Part 32).

NAME CHANGE FOR NCDENR:

Wherever in the 2012 Standard Specifications, Project Special Provisions, Standard Special Provisions, Permits or Plans that reference is made to "NCDENR" or "North Carolina Department of Environment and Natural Resources", replace with "NCDEQ" or North Carolina Department of Environmental Quality" respectively, as the case may be.

SR-5001CA Safe Routes to Schools Sidewalk Improvements

PROJECT SPECIAL PROVISIONS

ROADWAY

The January 2012 North Carolina Department of Transportation Standards and Specifications for Roadways and Structures (NCDOT Standard Specifications) shall apply on all portions of the project except as modified by this document. Where Special Provisions refer to particular items, materials, procedures, etc., the appropriate section of the Standard Specifications shall apply. The absence of a description or specification for any item shall automatically refer to the appropriate section of the Standard Specifications.

Specific City of Greenville requirements are generally supplemental to the NCDOT Standard Specifications and, when there is a conflict between City of Greenville standards and NCDOT Standard Specifications, the NCDOT Standard Specifications shall govern.

CLEARING AND GRUBBING - METHOD II

Perform clearing on this project to the limits established by Method "II" shown on Standard Drawing No. 200.02 of the 2012 Roadway Standard Drawings.

BURNING RESTRICTIONS:

Open burning is not permitted on any portion of the right-of-way limits established for this project. Do not burn the clearing, grubbing or demolition debris designated for disposal and generated from the project at locations within the project limits, off the project limits or at any waste or borrow sites in this county. Dispose of the clearing, grubbing and demolition debris by means other than burning, according to state or local rules and regulations.

SHOULDER AND FILL SLOPE MATERIAL

Description

Perform the required shoulder and slope construction for this project in accordance with the applicable requirements of Section 560 and Section 235 of the 2012 Standard Specifications.

Measurement and Payment

When the Contractor elects to obtain material from an area located beneath a proposed fill sections which does not require excavation for any reason other than to generate acceptable shoulder and fill slope material, the work of performing the excavation will be considered incidental to the item of *Borrow Excavation* or *Shoulder Borrow*. If there is no pay item for *Borrow* or *Shoulder Borrow* in the contract, this work will be considered incidental to *Unclassified Excavation*. Stockpile the excavated material in a manner to facilitate measurement

SR-5001CA Safe Routes to Schools Sidewalk Improvements

by the Engineer. Fill the void created by the excavation of the shoulder and fill slope material with suitable material. Payment for material used from the stockpile will be made at the contract unit price for *Borrow Excavation* or *Shoulder Borrow*. If there is no pay item for *Borrow Excavation* or *Shoulder Borrow*, then the material will be paid for at the contract unit price for *Unclassified Excavation*. The material used to fill the void created by the excavation of the shoulder and fill slope material will be made at the contract unit price for *Unclassified Excavation*, *Borrow Excavation*, or *Shoulder Borrow*, depending on the source of the material.

Material generated from undercut excavation, unclassified excavation or clearing and grubbing operations that is placed directly on shoulders or slope areas, will not be measured separately for payment, as payment for the work requiring the excavation will be considered adequate compensation for depositing and grading the material on the shoulders or slopes.

When undercut excavation is performed at the direction of the Engineer and the material excavated is found to be suitable for use as shoulder and fill slope material, and there is no area on the project currently prepared to receive the material generated by the undercut operation, the Contractor may construct a stockpile for use as borrow at a later date. Payment for the material used from the stockpile will be made at the contract unit price for *Borrow Excavation* or *Shoulder Borrow*.

When shoulder material is obtained from borrow sources or from stockpiled material, payment for the work of shoulder construction will be made at the contract unit price per cubic yard for *Borrow Excavation* or *Shoulder Borrow* in accordance with the applicable provisions of Section 230 or Section 560 of the *2012 Standard Specifications*.

PIPE INSTALLATION:

Revise the 2012 Standard Specifications as follows:

Page 3-1, Article 300-2, Materials, line 15, in the materials table, replace "Flowable Fill" and "Geotextiles" with the following:

Item	Section
Flowable Fill, Excavatable	1000-6
Grout, Type 2	1003
Geotextiles, Type 4	1056

Page 3-1, Article 300-2, Materials, lines 23-24, replace sentence with the following:

Provide foundation conditioning geotextile and geotextile to wrap pipe joints in accordance with Section 1056 for Type 4 geotextile.

SR-5001CA Safe Routes to Schools Sidewalk Improvements

Page 3-3, Subarticle 300-6(A), Rigid Pipe, line 2, in the first paragraph, replace "an approved non-shrink grout." with "grout." and line 4, in the second paragraph, replace "filtration geotextile" with "geotextile".

Page 3-3, Article 300-7, Backfilling, lines 37-38, in the first and second sentences of the fifth paragraph, replace "Excavatable flowable fill" with "Flowable fill".

AGGREGATE BASE COURSE:

Revise the 2012 Standard Specifications as follows:

Page 5-10, Article 520-5 HAULING AND PLACING AGGREGATE BASE MATERIAL, add the following sentence to the end of the first paragraph starting on line 21:

In addition, as approved by the Engineer, place by end dumping aggregate on approved sandy subgrade soils to provide a working platform and reduce wheel rutting of the subgrade. When allowed, end dumping will be limited to a uniformly spread thickness of 2 to 3 inches prior to placing the remaining aggregate thickness with a mechanical spreader.

ASPHALT PAVEMENTS - SUPERPAVE:

Revise the 2012 Standard Specifications as follows:

Page 6-3, Article 605-7, APPLICATION RATES AND TEMPERATURES, replace this article, including Table 605-1, with the following:

Apply tack coat uniformly across the existing surface at target application rates shown in Table 605-1.

TABLE 605-1 APPLICATION RATES FOR TACK COAT					
Eviating Curfoco	Target Rate (gal/sy)				
Existing Surface	Emulsified Asphalt				
New Asphalt	0.04 ± 0.01				
Oxidized or Milled Asphalt	0.06 ± 0.01				
Concrete	0.08 ± 0.01				

SR-5001CA Safe Routes to Schools Sidewalk Improvements

Apply tack coat at a temperature within the ranges shown in Table 605-2. Tack coat shall not be overheated during storage, transport or at application.

TABLE 605-2 APPLICATION TEMPERATURE FOR TACK COAT						
Asphalt Material	Temperature Range					
Asphalt Binder, Grade PG 64-22	350 - 400°F					
Emulsified Asphalt, Grade RS-1H	130 - 160°F					
Emulsified Asphalt, Grade CRS-1	130 - 160°F					
Emulsified Asphalt, Grade CRS-1H	130 - 160°F					
Emulsified Asphalt, Grade HFMS-1	130 - 160°F					
Emulsified Asphalt, Grade CRS-2	130 - 160°F					

Page 6-6, Subarticle 607-5(A), Milled Asphalt Pavement, line 25, add the following to the end of the paragraph:

Areas to be paid under these items include mainline, turn lanes, shoulders, and other areas milled in conjunction with the mainline and any additional equipment necessary to remove pavement in the area of manholes, water valves, curb, gutter and other obstructions.

Page 6-6, Subarticle 607-5(C), Incidental Milling, lines 42-48, replace the paragraph with the following:

Incidental Milling to be paid will be the actual number of square yards of surface milled where the Contractor is required to mill butt joints, irregular areas and intersections milled as a separate operation from mainline milling and re-mill areas that are not due to the Contractor's negligence whose length is less than 100 feet. Measurement will be made as provided in Subarticle 607-5(A) for each cut the Contractor is directed to perform. Where the Contractor elects to make multiple cuts to achieve the final depth, no additional measurement will be made. Compensation will be made at the contract unit price per square yard for *Incidental Milling*.

Page 6-7, Article 609-3, FIELD VERIFICATION OF MIXTURE AND JOB MIX FORMULA ADJUSTMENTS, lines 35-37, delete the second sentence of the second paragraph.

Page 6-18, Article 610-1 DESCRIPTION, lines 40-41, delete the last sentence of the last paragraph.

Page 6-19, Subarticle 610-3(A), Mix Design-General, line 5, add the following as the first paragraph:

Warm mix asphalt (WMA) is allowed for use at the Contractor's option in accordance with the NCDOT Approved Products List for WMA Technologies available at:

 $\frac{https://connect.ncdot.gov/resources/Materials/MaterialsResources/Warm\%20Mix\%20}{Asphalt\%20Approved\%20List.pdf}$

SR-5001CA Safe Routes to Schools Sidewalk Improvements

Page 6-20, Subarticle 610-3(C), Job Mix Formula (JMF), lines 47-48, replace the last sentence of the third paragraph with the following:

The JMF mix temperature shall be within the ranges shown in Table 610-1 unless otherwise approved.

Page 6-21, Subarticle 610-3(C) Job Mix Formula (JMF), replace Table 610-1 with the following:

TABLE 610-1 MIXING TEMPERATURE AT THE ASPHALT PLANT						
Binder Grade	JMF Mix Temperature					
PG 58-28; PG 64-22	250 - 290°F					
PG 70-22	275- 305°F					
PG 76-22	300- 325°F					

Page 6-21, Subarticle 610-3(C) Job Mix Formula (JMF), lines 1-2, in the first sentence of the first paragraph, delete "and compaction". Lines 4-7, delete the second paragraph and replace with the following:

When RAS is used, the JMF mix temperature shall be established at 275°F or higher.

Page 6-22, Article 610-4, WEATHER, TEMPERATURE AND SEASONAL LIMITATIONS FOR PRODUCING AND PLACING ASPHALT MIXTURES, lines 15-17, replace the second sentence of the first paragraph with the following:

Do not place asphalt material when the air or surface temperatures, measured at the location of the paving operation away from artificial heat, do not meet Table 610-5.

Page 6-23, Article 610-4, WEATHER, TEMPERATURE AND SEASONAL LIMITATIONS FOR PRODUCING AND PLACING ASPHALT MIXTURES, replace Table 610-5 with the following:

TABLE 610-5 PLACEMENT TEMPERATURES FOR ASPHALT						
Asphalt Concrete Mix Type	Minimum Surface and Air Temperature					
B25.0B, C	35°F					
I19.0B, C, D	35°F					
SF9.5A, S9.5B	40°F ^A					
S9.5C, S12.5C	45°F ^A					
S9.5D, S12.5D	50°F					

A. For the final layer of surface mixes containing recycled asphalt shingles (RAS), the minimum surface and air temperature shall be 50°F.

Page 6-23, Subarticle 610-5(A), General, lines 33-34, replace the last sentence of the third

SR-5001CA Safe Routes to Schools Sidewalk Improvements

paragraph with the following:

Produce the mixture at the asphalt plant within ± 25 °F of the JMF mix temperature. The temperature of the mixture, when discharged from the mixer, shall not exceed 350°F.

Page 6-26, Article 610-7, HAULING OF ASPHALT MIXTURE, lines 22-23, in the fourth sentence of the first paragraph replace "so as to overlap the top of the truck bed and" with "to". Line 28, in the last paragraph, replace "+15 °F to -25 °F of the specified JMF temperature." with "±25 °F of the specified JMF mix temperature."

Page 6-26, Article 610-8, SPREADING AND FINISHING, line 34, add the following new paragraph:

As referenced in Section 9.6.3 of the *HMA/QMS Manual*, use the automatic screed controls on the paver to control the longitudinal profile. Where approved by the Engineer, the Contractor has the option to use either a fixed or mobile string line.

Page 6-29, Article 610-13, FINAL SURFACE TESTING AND ACCEPTANCE, line 39, add the following after the first sentence in the first paragraph:

Smoothness acceptance testing using the inertial profiler is not required on ramps, loops and turn lanes.

Page 6-30, Subarticle 610-13(A), Option 1 – Inertial Profiler, lines 15-16, replace the fourth sentence of the fourth paragraph with the following:

The interval at which relative profile elevations are reported shall be 2".

Page 6-30, Subarticle 610-13(A), Option 1 – Inertial Profiler, lines 25-28, replace the ninth paragraph with the following:

Operate the profiler at any speed as per the manufacturer's recommendations to collect valid data.

Page 6-30, Subarticle 610-13(A), Option 1 – Inertial Profiler, lines 30-31, delete the third sentence of the tenth paragraph.

Page 6-31, Subarticle 610-13(A), Option 1 – Inertial Profiler, lines 11-13, replace the first sentence of the third paragraph with the following:

After testing, transfer the profile data from the profiler portable computer's hard drive to a write once storage media (Flash drive, USB, DVD-R or CD-R) or electronic media approved by the Engineer.

SR-5001CA Safe Routes to Schools Sidewalk Improvements

Page 6-31, Subarticle 610-13(A), Option 1 – Inertial Profiler, lines 17-18, replace the first sentence of the fourth paragraph with the following:

Submit a report with the documentation and electronic data of the evaluation for each section to the Engineer within 10 days after completion of the smoothness testing. The report shall be in the tabular format for each 0.10 segment or a portion thereof with a summary of the MRI values and the localized roughness areas including corresponding project station numbers or acceptable reference points. Calculate the pay adjustments for all segments in accordance with the formulas in Sections (1) and (2) shown below. The Engineer shall review and approval all pay adjustments unless corrective action is required.

Page 6-31, Subarticle 610-13(A)(1), Acceptance for New Construction, lines 36-37, replace the third paragraph with the following:

The price adjustment will apply to each 0.10-mile section or prorated for a portion thereof, based on the Mean Roughness Index (MRI), the average IRI values from both wheel paths.

Page 6-32, Subarticle 610-13(A)(2), Localized Roughness, lines 12-16, replace the first paragraph with the following:

Areas of localized roughness shall be identified through the "Smoothness Assurance Module (SAM)" provided in the ProVAL software. Use the SAM report to optimize repair strategies by analyzing the measurements from profiles collected using inertial profilers. The ride quality threshold for localized roughness shall be 165 in/mile for any sections that are 15 ft. to 100 ft. in length at the continuous short interval of 25 ft. Submit a continuous roughness report to identify each section with project station numbers or reference points outside the threshold and identify all localized roughness, with the signature of the Operator included with the submitted IRI trace and electronic files.

Page 6-32, Subarticle 610-13(A)(2), Localized Roughness, line 21, add the following new paragraph:

If the Engineer does not require corrective action, the pay adjustment for each area of localized roughness shall be based on the following formula:

$$PA = (165 - LR\#) 5$$

Where:

PA = Pay Adjustment (dollars)

LR# = The Localized Roughness number determined from SAM report for the ride quality threshold

Page 6-41, Subarticle 650-3(B), Mix Design Criteria, replace Table 650-1 with the following:

SR-5001CA Safe Routes to Schools Sidewalk Improvements

TABLE 650-1 OGAFC GRADATION CRITERIA							
Grading Requirements Total Percent Passing							
Sieve Size (mm)	Type FC-1	Type FC-1 Modified	Type FC-2 Modified				
19.0	-	-	100				
12.5	100	100	80 - 100				
9.50	75 - 100	75 - 100	55 - 80				
4.75	25 - 45	25 - 45	15 - 30				
2.36	5 - 15	5 - 15	5 - 15				
0.075	1.0 - 3.0	1.0 - 3.0	2.0 - 4.0				

ASPHALT BINDER CONTENT OF ASPHALT PLANT MIXES:

The approximate asphalt binder content of the asphalt concrete plant mixtures used on this project will be as follows:

Asphalt Concrete Base Course	Type B 25.0	4.4%
Asphalt Concrete Intermediate Course	Type I 19.0	4.8%
Asphalt Concrete Surface Course	Type S 4.75A	6.8%
Asphalt Concrete Surface Course	Type SA-1	6.8%
Asphalt Concrete Surface Course	Type SF 9.5A	6.7%
Asphalt Concrete Surface Course	Type S 9.5	6.0%
Asphalt Concrete Surface Course	Type S 12.5	5.6%

The actual asphalt binder content will be established during construction by the Engineer within

6" CONCRETE DRIVEWAY APRON:

Use high early strength concrete for all driveways shown in the plans and as directed by the Engineer. Provide high early strength concrete that meets the requirements of Article 1000-5 of the 2012 Standard Specifications. At the proper phase of construction, install a concrete driveway apron at locations indicated in the plans or where directed in accordance with the details in the plans and the applicable requirements of the 2012 Standard Specifications.

6" Concrete Driveway Apron will be measured and paid as each, completed and accepted. Such price and payment is considered full compensation for all equipment, materials, labor, tools, and incidentals necessary to complete each apron satisfactorily.

January 2017

SR-5001CA Safe Routes to Schools Sidewalk Improvements

Payment will be made under:

Pay ItemPay Unit6" Concrete Driveway ApronEach

CONVERT EXISTING CATCH BASIN TO JUNCTION BOX:

At the proper phase of construction, convert the existing Catch Basin at locations indicated in the plans or where directed, to a Junction Box in accordance with the details in the plans and the applicable requirements of Sections 840 and 859 of the 2012 Standard Specifications.

Convert Existing Catch Basin to Junction Box will be measured and paid as each, completed and accepted. Such price and payment is considered full compensation for all equipment, materials, labor, tools, and incidentals necessary to complete each conversion satisfactorily.

Payment will be made under:

Pay ItemPay UnitConvert Existing Catch Basin to Junction BoxEach

PREFORMED SCOUR HOLE WITH LEVEL SPREADER APRON:

Description

Construct and maintain preformed scour holes with spreader aprons at the locations shown on the plans and in accordance with the details in the plans. Work includes excavation, shaping and maintaining the hole and apron, furnishing and placing filter fabric, rip rap (class as specified in the plans) and permanent soil reinforcement matting.

Materials

Item	Section
Plain Rip Rap	1042
Filter Fabric	1056

The permanent soil reinforcement matting shall be permanent erosion control reinforcement mat and shall be constructed of synthetic or a combination of coconut and synthetic fibers evenly distributed throughout the mat between a bottom UV stabilized netting and a heavy duty UV stabilized top net. The matting shall be stitched together with UV stabilized polypropylene thread to form a permanent three dimensional structure. The mat shall have the following minimum physical properties:

SR-5001CA Safe Routes to Schools Sidewalk Improvements

Property	Test Method	Value Unit
Light Penetration	ASTM D6567	9 %
Thickness	ASTM D6525	0.40 in
Mass Per Unit Area	ASTM D6566	0.55 lb/sy
Tensile Strength	ASTM D6818	385 lb/ft
Elongation (Maximum)	ASTM D6818	49 %
Resiliency	ASTM D1777	>70 %
UV Stability *	ASTM 4355	≥80 %
Porosity (Permanent Net)	ECTC Guidelines	≥85 %
Maximum Permissible Shear Stress (Vegetated)	Performance	$\geq 8.0 \text{ lb/ft}^2$
	Bench Test	
Maximum Allowable Velocity (Vegetated)	Performance	≥16.0 ft/s
	Bench Test	

^{*}ASTM D1682 Tensile Strength and % strength retention of material after 1,000 hours of exposure.

Submit a certification (Type 1, 2, or 3) from the manufacturer showing:

- (A) The chemical and physical properties of the mat used, and
- (B) Conformance of the mat with this specification.

Construction Methods

All areas to be protected with the mat shall be brought to final grade and seeded in accordance with Section 1660 of the 2012 Standard Specifications. The surface of the soil shall be smooth, firm, stable and free of rocks, clods, roots or other obstructions that would prevent the mat from lying in direct contact with the soil surface. Areas where the mat is to be placed will not need to be mulched.

Measurement and Payment

Preformed Scour Holes with Level Spreader Aprons will be measured and paid as the actual number incorporated into the completed and accepted work. Such price and payment will be full compensation for all work covered by this provision.

Payment will be made under:

Pay ItemPay UnitPreformed Scour Hole with Level Spreader ApronsEach

SR-5001CA Safe Routes to Schools Sidewalk Improvements

DETECTABLE WARNINGS FOR PROPOSED CURB RAMPS:

Description

Construct detectable warnings consisting of integrated raised truncated domes on proposed concrete curb ramps in accordance with the 2012 Standard Specifications, plan details, the requirements of the 28 CFR Part 36 ADA Standards for Accessible Design and this provision.

Materials

Detectable warning for proposed curb ramps shall consist of integrated raised truncated domes. The description, size and spacing shall conform to Section 848 of the 2012 Standard Specifications.

Use material for detectable warning systems as shown herein. Material and coating specifications must be stated in the Manufacturers Type 3 Certification and all Detectable Warning systems must be on the NCDOT Approved Products List.

Install detectable warnings created from one of the following materials: precast concrete blocks or bricks, clay paving brick, gray or ductile iron castings, mild steel, stainless steel, and engineered plastics, rubber or composite tile. Only one material type for detectable warning will be permitted per project, unless otherwise approved by the Engineer.

- (A) Detectable Warnings shall consist of a base with integrated raised truncated domes, and when constructed of precast concrete they shall conform to the material requirements of Article 848-2 of the 2012 Standard Specifications.
- Detectable Warnings shall consist of a base with integrated raised truncated domes, and may be comprised of other materials including, but not limited, to clay paving brick, gray iron or ductile iron castings, mild steel, stainless steel, and engineered plastics, rubber or composite tile, which are cast into the concrete of the curb ramps. The material shall have an integral color throughout the thickness of the material. The detectable warning shall include fasteners or anchors for attachment in the concrete and shall be furnished as a system from the manufacturer. Prior to installation, the Contractor shall submit to the Engineer assembling instructions from the manufacturer for each type of system used in accordance with Article 105-2 of the 2012 Standard Specifications. The system shall be furnished as a kit containing all consumable materials and consumable tools, required for the application. They shall be capable of being affixed to or anchored in the concrete curb ramp, including green concrete (concrete that has set but not appreciably hardened). The system shall be solvent free and contain no volatile organic compounds (VOC). The static coefficient of friction shall be 0.8 or greater when measured on top of the truncated domes and when measured between the domes in accordance with ASTM C1028 (dry and wet). The system shall be resistant to deterioration due to exposure to sunlight, water, salt or adverse weather conditions and impervious to degradation by motor fuels,

SR-5001CA Safe Routes to Schools Sidewalk Improvements

lubricants and antifreeze.

(C) When steel or gray iron or ductile iron casting products are provided, only products that meet the requirements of Subarticle 106-1(B) of the 2012 Standard Specifications may be used. Submit to the Engineer a Type 6 Certification, catalog cuts and installation procedures at least 30 days prior to installation for all.

Construction Methods

- (A) Prior to placing detectable warnings in proposed concrete curb ramps, adjust the existing subgrade to the proper grade and in accordance with Article 848-3 of the 2012 Standard Specifications.
- (B) Install all detectable warning in proposed concrete curb ramps in accordance with the manufacturer's recommendations.

Measurement and Payment

Detectable Warnings installed for construction of proposed curb ramps will not be paid for separately. Such payment will be included in the price bid for *Concrete Curb Ramp* (NCDOT) and Concrete Multi-Use Path Curb Ramp.

STREET SIGNS AND MARKERS AND ROUTE MARKERS

Move any existing street signs, markers, and route markers out of the construction limits of the project and install the street signs and markers and route markers so that they will be visible to the traveling public if there is sufficient right of way for these signs and markers outside of the construction limits.

Near the completion of the project and when so directed by the Engineer, move the signs and markers and install them in their proper location in regard to the finished pavement of the project.

Stockpile any signs or markers that cannot be relocated due to lack of right of way, or any signs and markers that will no longer be applicable after the construction of the project, at locations directed by the Engineer for removal by others.

The Contractor shall be responsible to the owners for any damage to any street signs and markers or route markers during the above described operations.

No direct payment will be made for relocating, reinstalling, and/or stockpiling the street signs and markers and route markers as such work shall be considered incidental to other work being paid for

January 2017

CITY OF GREENVILLE

SR-5001CA Safe Routes to Schools Sidewalk Improvements

by the various items in the contract.

MATERIALS:

(2-21-12) (Rev. 11-22-16) 1000, 1002, 1005, 1016, 1018, 1024, 1050, 1074, 1078, 1080, 1081, 1086, 1084, 1087, 1092 SP10

SP10 R01

Page 10-1, Article 1000-1, DESCRIPTION, lines 9-10, replace the last sentence of the first paragraph with the following:

Type IL, IP, IS or IT blended cement may be used instead of Portland cement.

Page 10-1, Article 1000-1, DESCRIPTION, line 14, add the following:

If any change is made to the mix design, submit a new mix design (with the exception of an approved pozzolan source change).

If any major change is made to the mix design, also submit new test results showing the mix design conforms to the criteria. Define a major change to the mix design as:

- (1) A source change in coarse aggregate, fine aggregate or cement.
- (2) A pozzolan class or type change (e.g. Class F fly ash to Class C fly ash).
- (3) A quantitative change in coarse aggregate (applies to an increase or decrease greater than 5%), fine aggregate (applies to an increase or decrease greater than 5%), water (applies to an increase only), cement (applies to a decrease only), or pozzolan (applies to an increase or decrease greater than 5%).

Use materials which do not produce a mottled appearance through rusting or other staining of the finished concrete surface.

Page 10-1, Article 1000-2, MATERIALS, line 16; Page 10-8, Subarticle 1000-7(A), Materials, line 8; and Page 10-18, Article 1002-2, MATERIALS, line 9, add the following to the table of item references:

ItemSectionType IL Blended Cement1024-1

Page 10-1, Subarticle 1000-3(A), Composition and Design, lines 25-27, replace the second paragraph with the following:

Fly ash may be substituted for cement in the mix design up to 30% at a rate of 1.0 lb of fly ash to each pound of cement replaced.

Page 10-2, Subarticle 1000-3(A), Composition and Design, lines 12-21, delete the third paragraph through the sixth paragraph beginning with "If any change is made to the mix design, submit..." through "...(applies to a decrease only)."

SR-5001CA Safe Routes to Schools Sidewalk Improvements

Page 10-5, Table 1000-1, REQUIREMENTS FOR CONCRETE, replace with the following:

TABLE 1000-1 REQUIREMENTS FOR CONCRETE												
	Maxin		er-Cement		Consistency Max. Slump			Cement Content				
Class of	Min. Comp. Strength at 28 days		Air-Entrained Entra		Non Air- Entrained Concrete		Non- Vibrated	Vib	rated	Non- Vibrated		
90	Mi S at	Rounded Aggregate	Angular Aggre- gate	Rounded Aggregate	Angular Aggre- gate	Vibrated	N Vib	Min.	Max.	Min.	Max.	
Units	psi					inch	inch	lb/cy	lb/cy	lb/cy	lb/cy	
AA	4,500	0.381	0.426	-	-	3.5	-	639	715	-	-	
AA Slip Form	4,500	0.381	0.426	-	-	1.5	-	639	715	-	-	
Drilled Pier	4,500	-	-	0.450	0.450	-	5-7 dry 7-9 wet	-	-	640	800	
A	3,000	0.488	0.532	0.550	0.594	3.5	4	564	-	602	-	
В	2,500	0.488	0.567	0.559	0.630	1.5 machine- placed 2.5 hand- placed	4	508	-	545	-	
Sand Light- weight	4,500	-	0.420	-	-	4	-	715	-	-	-	
Latex Modified	3,000 7 day	0.400	0.400	-	-	6	-	658	-	-	-	
Flowable Fill excavatable	150 max. at 56 days	as needed	as needed	as needed	as needed	-	Flow- able	-	-	40	100	
Flowable Fill non-excavatable	125	as needed	as needed	as needed	as needed	-	Flow- able	-	-	100	as needed	
Pavement	4,500 design, field 650 flexural, design only	0.559	0.559	-	-	1.5 slip form 3.0 hand place	-	526	-	-	-	
Precast	See Table 1077-1	as needed	as needed	-	-	6	as needed	as needed	as needed	as needed	as needed	
Prestress	per contract	See Table 1078-1	See Table 1078-1	-	-	8	-	564	as needed	-	-	

Page 10-6, Subarticle 1000-4(I), Use of Fly Ash, lines 36-2, replace the first paragraph with the following:

Fly ash may be substituted for cement in the mix design up to 30% at a rate of 1.0 lb of fly ash to each pound of cement replaced. Use Table 1000-1 to determine the maximum allowable water-cementitious material (cement + fly ash) ratio for the classes of concrete listed.

Page 10-7, Table 1000-3, MAXIMUM WATER-CEMENTITIOUS MATERIAL RATIO, delete the table.

Page 10-7, Article 1000-5, HIGH EARLY STRENGTH PORTLAND CEMENT CONCRETE, lines 30-31, delete the second sentence of the third paragraph.

January 2017

CITY OF GREENVILLE

SR-5001CA Safe Routes to Schools Sidewalk Improvements

Page 10-19, Article 1002-3, SHOTCRETE FOR TEMPORARY SUPPORT OF EXCAVATIONS, line 30, add the following at the end of Section 1002:

(H) Handling and Storing Test Panels

Notify the Area Materials Engineer when preconstruction or production test panels are made within 24 hours of shooting the panels. Field cure and protect test panels from damage in accordance with ASTM C1140 until the Department transports panels to the Materials and Tests Regional Laboratory for coring.

C & >

See Subarticle 1005-4(A). See Subarticle 1005-4(B).

For Lightweight Aggregate used in Structural Concrete, see Subarticle 1014-2(E)(6).

SR-5001CA Safe Routes to Schools Sidewalk Improvements

Page 10-23, Table 1005-1, AGGREGATE GRADATION-COARSE AGGREGATE, replace with the following:

ıg:															
Light- weight ^C	ABC(M)	ABC	9M	14M	78M	67	6M	57M	57	S	467M	4	Std. Size #		
ı	ı		1	1	1	ı	ı	ı	1	ı	100	100	2"		
ı	100	100	ı	1	1	1	1	100	100	100	95-100	90-100	1 1/2"		
ı	75- 100	75-97		ı	1	100	100	95-100	95-100	90-100	1	20-55	1		
ı	ı			ı	100	90-100	90-100	1	1	20-55	35-70	0-15	3/4"		AGGR
100	45-79	55-80	100	100	98-100	1	20-55	25-45	25-60	0-10	1		1/2"	Perce	EGATE
80-100	ı	ı	98-100	98-100	75-100	20-55	0-20	1	1	0-5	0-30	0-5	3/8"	Percentage of Total by Weight Passing	TABLE 1005-1 AGGREGATE GRADATION - COARSE AGGREGATI
5- 40	20-40	35-55	85-100	35-70	20-45	0-10	0-8	0-10	0-10	ı	0-5	ı	#4	Fotal by	TABLE 1005-1 DATION - CO.
0-20	ı	ı	10-40	5-20	0-15	0-5	1	0-5	0-5	1	1	ı	#8	Weight)5-1 COARS
ı	0- 25	25-45	1	1	1	1	1	1	1	1	ı	1	#10	Passing	E AGG
0-10	ı	1	0-10	0-8	1	ı	ı	ı	ı	ı	ı	ı	#16		REGA
1	ı	14-30	1	ı	ı	ı	ı	ı		1	ı	ı	#40		TE
0-2.5	0-12 ^B	4-12 ^B	Α	A	A	A	A	A	A	A	A	Α	#200		
AST	Maintenance Stabilization	Aggregate Base Course, Aggregate Stabilization	AST	Asphalt Plant Mix, AST, Structural Concrete, Weep Hole Drains	Asphalt Plant Mix, AST, Structural Concrete, Weep Hole Drains	Asphalt Plant Mix, AST, Structural Concrete	AST	AST, Concrete Pavement	AST, Structural Concrete, Shoulder Drain Stone, Sediment Control Stone	AST, Sediment Control Stone	Asphalt Plant Mix	Asphalt Plant Mix	Remarks		

⁶⁶

SR-5001CA Safe Routes to Schools Sidewalk Improvements

Page 10-39, Article 1016-3, CLASSIFICATIONS , lines 27-32, replace with the following:

Select material is clean, unweathered durable, blasted rock material obtained from an approved source. While no specific gradation is required, the below criteria will be used to evaluate the materials for visual acceptance by the Engineer:

- (A) At least 50% of the rock has a diameter of from 1.5 ft to 3 ft.
- **(B)** 30% of the rock ranges in size from 2" to 1.5 ft in diameter, and
- (C) Not more than 20% of the rock is less than 2" in diameter. No rippable rock will be permitted.

Page 10-40, Tables 1018-1 and 1018-2, PIEDMONT, WESTERN AND COASTAL AREA CRITERIA FOR ACCEPTANCE OF BORROW MATERIAL, under second column in both tables, replace second row with the following:

Acceptable, but not to be used in the top 3 ft of embankment or backfill

Page 10-46, Article 1024-1, PORTLAND CEMENT, line 33, add the following as the ninth paragraph:

Use Type IL blended cement that meets AASHTO M 240, except that the limestone content is limited to between 5 and 12% by weight and the constituents shall be interground. Class F fly ash can replace a portion of Type IL blended cement and shall be replaced as outlined in Subarticle 1000-4(I) for Portland cement. For mixes that contain cement with alkali content between 0.6% and 1.0% and for mixes that contain a reactive aggregate documented by the Department, use a pozzolan in the amount shown in Table 1024-1.

Page 10-46, Table 1024-1, POZZOLANS FOR USE IN PORTLAND CEMENT CONCRETE, replace with the following:

TABLE 1024-1 POZZOLANS FOR USE IN PORTLAND CEMENT CONCRETE						
Pozzolan	Rate					
Class F Fly Ash	20% - 30% by weight of required cement content with 1.0 lb Class F fly ash per lb of cement replaced					
Ground Granulated Blast Furnace Slag	35%-50% by weight of required cement content with 1.0 lb slag per lb of cement replaced					
Microsilica	4%-8% by weight of required cement content with 1.0 lb microsilica per lb of cement replaced					

Page 10-47, Subarticle 1024-3(B), Approved Sources, lines 16-18, replace the second sentence of the second paragraph with the following:

Tests shall be performed by AASHTO's designated National Transportation Product Evaluation Program (NTPEP) laboratory for concrete admixture testing.

Page 10-65, Article 1050-1, GENERAL, line 41, replace the first sentence with the following:

All fencing material and accessories shall meet Section 106.

SR-5001CA Safe Routes to Schools Sidewalk Improvements

Page 10-115, Subarticle 1074-7(B), Gray Iron Castings, lines 10-11, replace the first two sentences with the following:

Supply gray iron castings meeting all facets of AASHTO M 306 excluding proof load. Proof load testing will only be required for new casting designs during the design process, and conformance to M306 loading (40,000 lb.) will be required only when noted on the design documents.

Page 10-126, Table 1078-1, REQUIREMENTS FOR CONCRETE, replace with the following:

TABLE REQUIREMENTS		
Property	28 Day Design Compressive Strength 6,000 psi or less	28 Day Design Compressive Strength greater than 6,000 psi
Maximum Water/Cementitious Material Ratio	0.45	0.40
Maximum Slump without HRWR	3.5"	3.5"
Maximum Slump with HRWR	8"	8"
Air Content (upon discharge into forms)	5 + 2%	5 + 2%

Page 10-151, Article 1080-4, INSPECTION AND SAMPLING, lines 18-22, replace (B), (C) and (D) with the following:

- (B) At least 3 panels prepared as specified in 5.5.10 of AASHTO M 300, Bullet Hole Immersion Test.
- (C) At least 3 panels of 4"x6"x1/4" for the Elcometer Adhesion Pull Off Test, ASTM D4541.
- (D) A certified test report from an approved independent testing laboratory for the Salt Fog Resistance Test, Cyclic Weathering Resistance Test, and Bullet Hole Immersion Test as specified in AASHTO M 300.
- (E) A certified test report from an approved independent testing laboratory that the product has been tested for slip coefficient and meets AASHTO M253, Class B.

Page 10-161, Subarticle 1081-1(A), Classifications, lines 29-33, delete first 3 sentences of the description for Type 2 and replace with the following:

Type 2 - A low-modulus, general-purpose adhesive used in epoxy mortar repairs. It may be used to patch spalled, cracked or broken concrete where vibration, shock or expansion and contraction are expected.

Page 10-162, Subarticle 1081-1(A), Classifications, lines 4-7, delete the second and third sentences of the description for Type 3A. Lines 16-22, delete Types 6A, 6B and 6C.

Page 10-162, Subarticle 1081-1(B), Requirements, lines 26-30, replace the second paragraph with the following:

For epoxy resin systems used for embedding dowel bars, threaded rods, rebar, anchor bolts and other fixtures in hardened concrete, the manufacturer shall submit test results showing that the bonding system will obtain 125% of the specified required yield strength of the fixture. Furnish certification that, for the

SR-5001CA Safe Routes to Schools Sidewalk Improvements

particular bolt grade, diameter and embedment depth required, the anchor system will not fail by adhesive failure and that there is no movement of the anchor bolt. For certification and anchorage, use 3,000 psi as the minimum Portland cement concrete compressive strength used in this test. Use adhesives that meet Section 1081.

List the properties of the adhesive on the container and include density, minimum and maximum temperature application, setting time, shelf life, pot life, shear strength and compressive strength.

Page 10-163, Table 1081-1, PROPERTIES OF MIXED EPOXY RESIN SYSTEMS, replace with the following:

PROPEI	RTIES OF	TABLE 1081-1 PROPERTIES OF MIXED EPOXY RESIN SYSTEMS	1081-1 EPOXY R	ESIN SYS	TEMS		
Property	Type 1	Type 2	Type 3	Type 3A	Type 4A	Туре 4В	Type 5
Viscosity-Poises at 77°F ± 2°F	Gel	10-30	25-75	Gel	40-150	40-150	1-6
Spindle No.	ı	ω	4	1	4	4	2
Speed (RPM)	ı	20	20	ŀ	10	10	50
Pot Life (Minutes)	20-50	30-60	20-50	5-50	40-80	40-80	20-60
Minimum Tensile Strength at 7 days (psi)	1,500	2,000	4,000	4,000	1,500	1,500	4,000
Tensile Elongation at 7 days (%)	30 min.	30 min.	2-5	2-5	5-15	5-15	2-5
Min. Compressive Strength of 2". mortar cubes at 24 hours	3,000 (Neat)	4,000-	6,000-	6,000 (Neat)	3,000	3,000	6,000
Min. Compressive Strength of 2" mortar cubes at 7 days	5,000 (Neat)	ı	ı	1	ı	5,000	ı
Maximum Water Absorption (%)	1.5	1.0	1.0	1.5	1.0	1.0	1.0
Min. Bond Strength Slant Shear Test at 14 days (psi)	1,500	1,500	2,000	2,000	1,500	1,500	1,500

SR-5001CA Safe Routes to Schools Sidewalk Improvements

Page 10-164, Subarticle 1081-1(E), Prequalification, lines 31-33, replace the second sentence of the first paragraph with the following:

Manufacturers choosing to supply material for Department jobs must submit an application through the Value Management Unit with the following information for each type and brand name:

Page 10-164, Subarticle 1081-1(E)(3), line 37, replace with the following:

(3) Type of the material in accordance with Articles 1081-1 and 1081-4,

Page 10-165, Subarticle 1081-1(E)(6), line 1, in the first sentence of the first paragraph replace "AASHTO M 237" with "the specifications".

Page 10-165, Subarticle 1081-1(E), Prequalification, line 9-10, delete the second sentence of the last paragraph.

Page 10-165, Subarticle 1081-1(F), Acceptance, line 14, in the first sentence of the first paragraph replace "Type 1" with "Type 3".

Page 10-169, Subarticle 1081-3(G), Anchor Bolt Adhesives, delete this subarticle.

Page 10-170, Article 1081-3, HOT BITUMEN, line 9, add the following at the end of Section 1081:

1081-4 EPOXY RESIN ADHESIVE FOR BONDING TRAFFIC MARKINGS

(A) General

This section covers epoxy resin adhesive for bonding traffic markers to pavement surfaces.

(B) Classification

The types of epoxies and their uses are as shown below:

Type I – Rapid Setting, High Viscosity, Epoxy Adhesive. This type of adhesive provides rapid adherence to traffic markers to the surface of pavement.

Type II – Standard Setting, High Viscosity, Epoxy Adhesive. This type of adhesive is recommended for adherence of traffic markers to pavement surfaces when rapid set is not required.

Type III – Rapid Setting, Low Viscosity, Water Resistant, Epoxy Adhesive. This type of rapid setting adhesive, due to its low viscosity, is appropriate only for use with embedded traffic markers.

Type IV – Standard Set Epoxy for Blade Deflecting-Type Plowable Markers.

(C) Requirements

Epoxies shall conform to the requirements set forth in AASHTO M 237.

(D) Prequalification

Refer to Subarticle 1081-1(E).

(E) Acceptance

Refer to Subarticle 1081-1(F).

Page 10-173, Article 1084-2, STEEL SHEET PILES, lines 37-38, replace first paragraph with the following:

Steel sheet piles detailed for permanent applications shall be hot rolled and meet ASTM A572 or ASTM A690 unless otherwise required by the plans. Steel sheet piles shall be coated as required by the plans.

SR-5001CA Safe Routes to Schools Sidewalk Improvements

Galvanized sheet piles shall be coated in accordance with Section 1076. Metallized sheet piles shall be metallized in accordance to the Project Special Provision "Thermal Sprayed Coatings (Metallization)" with an 8 mil, 99.9% aluminum alloy coating and a 0.5 mil seal coating. Any portion of the metallized sheet piling encased in concrete shall receive a barrier coat. The barrier coat shall be an approved waterborne coating with a low-viscosity which readily absorbs into the pores of the aluminum thermal sprayed coating. The waterborne coating shall be applied at a spreading rate that results in a theoretical 1.5 mil dry film thickness. The manufacturer shall issue a letter of certification that the resin chemistry of the waterborne coating is compatible with the 99.9% aluminum thermal sprayed alloy and suitable for tidal water applications.

Page 10-174, Subarticle 1086-1(B)(1), Epoxy, lines 18-24, replace with the following:

The epoxy shall meet Article 1081-4.

The 2 types of epoxy adhesive which may be used are Type I, Rapid Setting, and Type II, Standard Setting. Use Type II when the pavement temperature is above 60°F or per the manufacturer's recommendations whichever is more stringent. Use Type I when the pavement temperature is between 50°F and 60°F or per the manufacturer's recommendations whichever is more stringent. Epoxy adhesive Type I, Cold Set, may be used to attach temporary pavement markers to the pavement surface when the pavement temperature is between 32°F and 50°F or per the manufacturer's recommendations whichever is more stringent.

Page 10-175, Subarticle 1086-2(E), Epoxy Adhesives, line 27, replace "Section 1081" with "Article 1081-4".

Page 10-177, Subarticle 1086-3(E), Epoxy Adhesives, line 22, replace "Section 1081" with "Article 1081-4".

Page 10-179, Subarticle 1087-4(A), Composition, lines 39-41, replace the third paragraph with the following:

All intermixed and drop-on glass beads shall not contain more than 75 ppm arsenic or 200 ppm lead.

Page 10-180, Subarticle 1087-4(B), Physical Characteristics, line 8, replace the second paragraph with the following:

All intermixed and drop-on glass beads shall comply with NCGS § 136-30.2 and 23 USC § 109(r).

Page 10-181, Subarticle 1087-7(A), Intermixed and Drop-on Glass Beads, line 24, add the following after the first paragraph:

Use X-ray Fluorescence for the normal sampling procedure for intermixed and drop-on beads, without crushing, to check for any levels of arsenic and lead. If any arsenic or lead is detected, the sample shall be crushed and repeat the test using X-ray Fluorescence. If the X-ray Fluorescence test shows more than a LOD of 5 ppm, test the beads using United States Environmental Protection Agency Method 6010B, 6010C or 3052 for no more than 75 ppm arsenic or 200 ppm lead.

SR-5001CA Safe Routes to Schools Sidewalk Improvements

GEOSYNTHETICS:

SECTION 1056 GEOSYNTHETICS

1056-1 DESCRIPTION

Provide geosynthetics for subsurface drainage, separation, stabilization, reinforcement, erosion control, filtration and other applications in accordance with the contract. Use geotextiles, geocomposite drains and geocells that are on the NCDOT Approved Products List. Prefabricated geocomposite drains include sheet, strip and vertical drains (PVDs), i.e., "wick drains" consisting of a geotextile attached to and/or encapsulating a plastic drainage core. Geocells are comprised of ultrasonically welded polymer strips that when expanded form a 3D honeycomb grid that is typically filled with material to support vegetation.

If necessary or required, hold geotextiles and sheet drains in place with new wire staples, i.e., "sod staples" that meet Subarticle 1060-8(D) or new anchor pins. Use steel anchor pins with a diameter of at least 3/16" and a length of at least 18" and with a point at one end and a head at the other end that will retain a steel washer with an outside diameter of at least 1.5".

1056-2 HANDLING AND STORING

Load, transport, unload and store geosynthetics so geosynthetics are kept clean and free of damage. Label, ship and store geosynthetics in accordance with Section 7 of AASHTO M 288. Geosynthetics with defects, flaws, deterioration or damage will be rejected. Do not unwrap geosynthetics until just before installation. Do not leave geosynthetics exposed for more than 7 days before covering except for geosynthetics for temporary wall faces and erosion control.

1056-3 CERTIFICATIONS

Provide Type 1, Type 2 or Type 4 material certifications in accordance with Article 106-3 for geosynthetics. Define "minimum average roll value" (MARV) in accordance with ASTM D4439. Provide certifications with MARV for geosynthetic properties as required. Test geosynthetics using laboratories accredited by the Geosynthetic Accreditation Institute (GAI) to perform the required test methods. Sample geosynthetics in accordance with ASTM D4354.

1056-4 GEOTEXTILES

When required, sew geotextiles together in accordance with Article X1.1.4 of AASHTO M 288. Provide sewn seams with seam strengths meeting the required strengths for the geotextile type and class specified.

Provide geotextile types and classes in accordance with the contract. Geotextiles will be identified by the product name printed directly on the geotextile. When geotextiles are not marked with a product name or marked with only a manufacturing plant identification code, geotextiles will be identified by product labels attached to the geotextile wrapping. When identification is based on labels instead of

SR-5001CA Safe Routes to Schools Sidewalk Improvements

markings, unwrap geotextiles just before use in the presence of the Engineer to confirm that the product labels on both ends of the outside of the geotextile outer wrapping match the labels affixed to both ends of the inside of the geotextile roll core. Partial geotextile rolls without the product name printed on the geotextile or product labels affixed to the geotextile roll core may not be used.

Use woven or nonwoven geotextiles with properties that meet Table 1056-1. Define "machine direction" (MD) and "cross-machine direction" (CD) in accordance with ASTM D4439.

TABLE 1056-1 GEOTEXTILE REQUIREMENTS								
Property			Require	nent				
Froperty	Type 1	Type 2	Type 3 ^A	Type 4	Type 5 ^B	Test		
Typical	Shoulder	Under	Silt Fence	Soil	Temporary	Method		
Application	Drains	Rip Rap	Fabric	Stabilization	Walls			
Elongation (MD & CD)	≥ 50%	≥ 50%	≤ 25%	< 50%	< 50%	ASTM D4632		
Grab Strength (MD & CD)			100 lb ^C			ASTM D4632		
Tear Strength (MD & CD)	Table 1 ^D , Class 3	Class 3	Table 1 ^D , Class 1	_	Table 1 ^D , Class 3	-	ASTM D4533	
Puncture Strength			_			ASTM D6241		
Ultimate Tensile Strength (MD & CD)	_	_	_	_	2,400 lb/ft ^C (unless required otherwise in the contract)	ASTM D4595		
Permittivity	Table 2 ^D ,	Table 6 ^D ,			0.20 sec ^{-1,C}	ASTM D4491		
Apparent Opening Size	15% to 50% <i>in Situ</i> Soil	15% to 50% in il Situ Soil Passing	15% to 50% in	in 50% in	Table 7 ^{D}	Table 5 ^D	0.60 mm ^E	ASTM D4751
UV Stability (Retained Strength)	Passing 0.075 mm				70% ^C (after 500 hr of exposure)	ASTM D4355		

- **A.** Minimum roll width of 36" required.
- **B.** Minimum roll width of 13 ft required.
- C. MARV per Article 1056-3.
- **D.** AASHTO M 288.
- **E.** Maximum average roll value.

SR-5001CA Safe Routes to Schools Sidewalk Improvements

1056-5 GEOCOMPOSITE DRAINS

Provide geocomposite drain types in accordance with the contract and with properties that meet Table 1056-2.

TABLE 1056-2 GEOCOMPOSITE DRAIN REQUIREMENTS						
D	Requirement					
Property	Sheet Drain	Strip Drain	Wick Drain	Method		
Width	≥ 12" (unless required otherwise in the contract)	12" ±1/4"	4" ±1/4"	N/A		
In-Plane Flow Rate ^A (with gradient of 1.0 and 24-hour seating	6 gpm/ft @ applied normal compressive	15 gpm/ft @ applied normal compressive	1.5 gpm ^B @ applied normal compressive	ASTM D4716		
period)	stress of 10 psi	stress of 7.26 psi	stress of 40 psi			

- A. MARV per Article 1056-3.
- **B.** Per 4" drain width.

For sheet and strip drains, use accessories (e.g., pipe outlets, connectors, fittings, etc.) recommended by the Drain Manufacturer. Provide sheet and strip drains with Type 1 geotextiles heat bonded or glued to HDPE, polypropylene or high impact polystyrene drainage cores that meet Table 1056-3.

TABLE 1056-3 DRAINAGE CORE REQUIREMENTS				
Duomontes	Requireme	Test Method		
Property	Sheet Drain	Strip Drain		
Thickness	1/4"	1"	ASTM D1777 or D5199	
Compressive Strength	40 psi	30 psi	ASTM D6364	

For wick drains with a geotextile wrapped around a corrugated drainage core and seamed to itself, use drainage cores with an ultimate tensile strength of at least 225 lb per 4" width in accordance with ASTM D4595 and geotextiles with properties that meet Table 1056-4.

SR-5001CA Safe Routes to Schools Sidewalk Improvements

TABLE 1056-4 WICK DRAIN GEOTEXTILE REQUIREMENTS						
Property	Property Requirement Test Method					
Elongation	≥ 50%	ASTM D4632				
Grab Strength	Table 1A	ASTM D4632				
Tear Strength	Table 1 ^A , Class 3	ASTM D4533				
Puncture Strength	Class 5	ASTM D6241				
Permittivity	0.7 sec ^{-1,B}	ASTM D4491				
Apparent Opening Size (AOS)	Table 2 ^A ,	ASTM D4751				
UV Stability	> 50% in Situ Soil	ACTM DASE				
(Retained Strength)	Passing 0.075 mm	ASTM D4355				

- **A.** AASHTO M 288.
- **B.** MARV per Article 1056-3.

For wick drains with a geotextile fused to both faces of a corrugated drainage core along the peaks of the corrugations, use wick drains with an ultimate tensile strength of at least 1,650 lb/ft in accordance with ASTM D4595 and geotextiles with a permittivity, AOS and UV stability that meet Table 1056-4.

SR-5001CA Safe Routes to Schools Sidewalk Improvements

1056-6 GEOCELLS

Geocells will be identified by product labels attached to the geocell wrapping. Unwrap geocells just before use in the presence of the Engineer. Previously opened geocell products will be rejected.

Manufacture geocells from virgin polyethylene resin with no more than 10% rework, also called "regrind", materials. Use geocells made from textured and perforated HDPE strips with an open area of 10% to 20% and properties that meet Table 1056-5.

TABLE 1056-5 GEOCELL REQUIREMENTS					
Property	Minimum Requirement	Test Method			
Cell Depth	4"	N/A			
Sheet Thickness	50 mil -5%, +10%	ASTM D5199			
Density	58.4 lb/cf	ASTM D1505			
Carbon Black Content	1.5%	ASTM D1603 or D4218			
ESCR ^A	5000 hr	ASTM D1693			
Coefficient of Direct Sliding (with material that meets AASHTO M 145 for soil classification A-2)	0.85	ASTM D5321			
Short-Term Seam (Peel) Strength (for 4" seam)	320 lb	USACE ^C Technical			
Long-Term Seam (Hang) Strength ^B (for 4" seam)	160 lb	Report GL-86-19, Appendix A			

- A. Environmental Stress Crack Resistance.
- **B.** Minimum test period of 168 hr with a temperature change from 74°F to 130°F in 1-hour cycles.
- C. US Army Corps of Engineers.

Provide geocell accessories (e.g., stakes, pins, clips, staples, rings, tendons, anchors, deadmen, etc.) recommended by the Geocell Manufacturer.

Page 10-204, Table 1092-3 MINIMUM COEFFICIENT OF RETROREFLECTION FOR NC GRADE A, replace with the following:

TABLE 1092-3 MINIMUM COEFFICIENT OF RETROREFLECTION FOR NC GRADE A (Candelas Per Lux Per Square Meter)								
Observation Angle, degrees	Entrance Angle, degrees	White	Yellow	Green	Red	Blue	Fluorescent Yellow Green	Fluorescent Yellow
0.2	-4.0	525	395	52	95	30	420	315
0.2	30.0	215	162	22	43	10	170	130
0.5	-4.0	310	230	31	56	18	245	185
0.5	30.0	135	100	14	27	6	110	81
1.0	-4.0	120	60	8	16	3.6	64	48
1.0	30.0	45	34	4.5	9	2	36	27

SR-5001CA Safe Routes to Schools Sidewalk Improvements

HIGH STRENGTH CONCRETE FOR DRIVEWAYS:

Use high early strength concrete for all driveways shown in the plans and as directed by the Engineer. Provide high early strength concrete that meets the requirements of Article 1000-5 of the 2012 Standard Specifications.

Measurement and payment will be in accordance with Section 848 of the 2012 Standard Specifications.

SELECT MATERIAL, CLASS III, TYPE 3

Revise the 2012 Standard Specifications as follows:

Page 10-39, Article 1016-3, CLASS III, add the following after line 14:

Type 3 Select Material

Type 3 select material is a natural or manufactured fine aggregate material meeting the following gradation requirements and as described in Sections 1005 and 1006:

Percentage of Total by Weight Passing							
3/8"	#4	#8	#16	#30	#50	#100	#200
100	95-100	65-100	35-95	15-75	5-35	0-25	0-8

SR-5001CA Safe Routes to Schools Sidewalk Improvements

Page 10-39, Article 1016-3, CLASS III, line 15, replace "either type" with "Type 1, Type 2 or Type 3".

Page 10-62, Article 1044-1, line 36, delete the sentence and replace with the following:

Subdrain fine aggregate shall meet Class III select material, Type 1 or Type 3.

Page 10-63, Article 1044-2, line 2, delete the sentence and replace with the following:

Subdrain coarse aggregate shall meet Class V select material.

SHOULDER AND SLOPE BORROW

Use soil in accordance with Section 1019 of the 2012 Standard Specifications. Use soil consisting of loose, friable, sandy material with a PI greater than 6 and less than 25 and a pH ranging from 5.5 to 7.0.

Soil with a pH ranging from 4.0 to 5.5 will be accepted without further testing if additional limestone is provided in accordance with the application rates shown in Table 1019-1A. Soil type is identified during the soil analysis. Soils with a pH above 7.0 require acidic amendments to be added. Submit proposed acidic amendments to the Engineer for review and approval. Soils with a pH below 4.0 or that do not meet the PI requirements shall not be used.

TABLE 1019-1A ADDITIONAL LIMESTONE APPLICATION RATE TO RAISE pH									
pН	TEST	Sandy	Soils	Silt	Loam	Soils	Clay	Loam	Soils
RESULT		Additional	Rate	Addi	tional	Rate	Additio	nal	Rate
		(lbs. / Acre)		(lbs. /	Acre)		(lbs. / A	cre)	
4.0 - 4.4		1,000		4,000			6,000		
4.5 - 4.9		500		3,000			5,000		
5.0 - 5.4		NA		2,000			4,000		

Note: Limestone application rates shown in this table are in addition to the standard rate of 4000 lbs. / acre required for seeding and mulching.

No direct payment will be made for providing additional lime or acidic amendments for Ph adjustment.

GROUT PRODUCTION AND DELIVERY:

Revise the 2012 Standard Specifications as follows:

Replace Section 1003 with the following:

SR-5001CA Safe Routes to Schools Sidewalk Improvements

SECTION 1003 GROUT PRODUCTION AND DELIVERY

1003-1 DESCRIPTION

This section addresses cement grout to be used for structures, foundations, retaining walls, concrete barriers, embankments, pavements and other applications in accordance with the contract. Produce non-metallic grout composed of Portland cement and water and at the Contractor's option or as required, aggregate and pozzolans. Include chemical admixtures as required or needed. Provide sand cement or neat cement grout as required. Define "sand cement grout" as grout with only fine aggregate and "neat cement grout" as grout without aggregate.

The types of grout with their typical uses are as shown below:

- **Type 1** A cement grout with only a 3-day strength requirement and a fluid consistency that is typically used for filling subsurface voids.
- **Type 2** A nonshrink grout with strength, height change and flow conforming to ASTM C1107 that is typically used for foundations, ground anchors and soil nails.
- **Type 3** A nonshrink grout with high early strength and freeze-thaw durability requirements that is typically used in pile blockouts, grout pockets, shear keys, dowel holes and recesses for concrete barriers and structures.
- **Type 4** A neat cement grout with low strength, a fluid consistency and high fly ash content that is typically used for slab jacking.
- **Type 5** A low slump, low mobility sand cement grout with minimal strength that is typically used for compaction grouting.

1003-2 MATERIALS

Refer to Division 10.

Item	Section
Chemical Admixtures	1024-3
Fine Aggregate	1014-1
Fly Ash	1024-5
Ground Granulated Blast Furnace Slag	1024-6

SR-5001CA Safe Routes to Schools Sidewalk Improvements

Portland Cement	1024-1
Silica Fume	1024-7
Water	1024-4

Do not use grout that contains soluble chlorides or more than 1% soluble sulfate. At the Contractor's option, use an approved packaged grout instead of the materials above except for water. Use packaged grouts that are on the NCDOT Approved Products List.

Use admixtures for grout that are on the NCDOT Approved Products List or other admixtures in accordance with Subarticle 1024-3(E) except do not use concrete additives or unclassified or other admixtures in Type 4 or 5 grout. Use Class F fly ash for Type 4 grout and Type II Portland cement for Type 5 grout.

Use well graded rounded aggregate with a gradation, liquid limit (LL) and plasticity index (PI) that meet Table 1003-1 for Type 5 grout. Fly ash may be substituted for a portion of the fines in the aggregate. Do not use any other pozzolans in Type 5 grout.

AGGREC	TABLE 1003-1 AGGREGATE REQUIREMENTS FOR TYPE 5 GROUT				
Grad	ation	Maximum	Maximum		
Sieve Designation per AASHTO M 92	Percentage Passing (% by weight)	Liquid Limit	Plasticity Index		
3/8"	100				
No. 4	70 – 95				
No. 8	50 – 90				
No. 16	30 - 80	N/A	N/A		
No. 30	25 - 70				
No. 50	20 – 50				
No. 100	15 – 40				
No. 200	10 – 30	25	10		

COMPOSITION AND DESIGN

When using an approved packaged grout, a grout mix design submittal is not required. Otherwise, submit proposed grout mix designs for each grout mix to be used in the work. Mixes for all grout shall be designed by a Certified Concrete Mix Design Technician or an Engineer licensed by the State of North Carolina. Mix proportions shall be determined by a testing laboratory approved by the Department. Base grout mix designs on laboratory trial batches that meet Table 1003-2 and this section. With permission, the Contractor may use a quantity of chemical admixture within the range shown on the current list of approved admixtures maintained by the Materials and Tests Unit.

SR-5001CA Safe Routes to Schools Sidewalk Improvements

Submit grout mix designs in terms of saturated surface dry weights on Materials and Tests Form 312U at least 35 days before proposed use. Adjust batch proportions to compensate for surface moisture contained in the aggregates at the time of batching. Changes in the saturated surface dry mix proportions will not be permitted unless revised grout mix designs have been submitted to the Engineer and approved.

Accompany Materials and Tests Form 312U with a listing of laboratory test results of compressive strength, density and flow or slump and if applicable, aggregate gradation, durability and height change. List the compressive strength of at least three 2" cubes at the age of 3 and 28 days.

The Engineer will review the grout mix design for compliance with the contract and notify the Contractor as to its acceptability. Do not use a grout mix until written notice has been received. Acceptance of the grout mix design or use of approved packaged grouts does not relieve the Contractor of his responsibility to furnish a product that meets the contract. Upon written request from the Contractor, a grout mix design accepted and used satisfactorily on any Department project may be accepted for use on other projects.

Perform laboratory tests in accordance with the following test procedures:

Property	Test Method		
Aggregate Gradation ^A	AASHTO T 27		
Compressive Strength	AASHTO T 106		
	AASHTO T 121,		
Density (Unit Weight)	AASHTO T $133^{\mathbf{B}}$,		
	ANSI/API RP ^C 13B-1 ^B (Section 4, Mud Balance)		
Durability	AASHTO T 161 ^D		
Flow	ASTM C939 (Flow Cone)		
Height Change	ASTM C1090 ^E		
Slump	AASHTO T 119		

Applicable to grout with aggregate.

Applicable to Neat Cement Grout.

American National Standards Institute/American Petroleum Institute Recommended Practice.

Procedure A (Rapid Freezing and Thawing in Water) required.

Moist room storage required.

GROUT REQUIREMENTS

Provide grout types in accordance with the contract. Use grouts with properties that meet Table 1003-2. The compressive strength of the grout will be considered the average compressive strength test results of three 2" cubes at each age. Make cubes that meet AASHTO T 106 from the grout delivered for the work or mixed on-site. Make cubes at such frequencies as the Engineer may determine and cure them in accordance with AASHTO T 106.

SR-5001CA Safe Routes to Schools Sidewalk Improvements

TABLE 1003-2 GROUT REQUIREMENTS					
Type of Grout	Minimum Compressive Strength at		Height Change	Flow ^A /Slump ^B	Minimum Durability Factor
	3 days	28 days	at 28 days		T uctor
1	3,000 psi	_	_	10 – 30 sec	_
2		Table 1 ^C	I	Fluid Consistency ^C	_
3	5,000 psi	_	0 – 0.2%	Per Accepted Grout Mix Design/ Approved Packaged Grout	80
4 ^D	600 psi	1,500 psi	_	10 – 26 sec	_
5	_	500 psi	_	1 – 3"	_

Applicable to Type 1 through 4 grouts.

Applicable to Type 5 grout.

ASTM C1107.

Use Type 4 grout with proportions by volume of 1 part cement and 3 parts fly ash.

TEMPERATURE REQUIREMENTS

When using an approved packaged grout, follow the manufacturer's instructions for grout and air temperature at the time of placement. Otherwise, the grout temperature at the time of placement shall be not less than $50^{\circ}F$ nor more than $90^{\circ}F$. Do not place grout when the air temperature measured at the location of the grouting operation in the shade away from artificial heat is below $40^{\circ}F$.

ELAPSED TIME FOR PLACING GROUT

Agitate grout continuously before placement. Regulate the delivery so the maximum interval between the placing of batches at the work site does not exceed 20 minutes. Place grout before exceeding the times in Table 1003-3. Measure the elapsed time as the time between adding the mixing water to the grout mix and placing the grout.

SR-5001CA Safe Routes to Schools Sidewalk Improvements

TABLE 1003-3 ELAPSED TIME FOR PLACING GROUT (with continuous agitation)			
A •	Maximum Elapsed Time		
Air or Grout Temperature, Whichever is Higher No Retarding Admixture Used		Retarding Admixture Used	
90°F or above	30 minutes	1 hr. 15 minutes	
80°F through 89°F	45 minutes	1 hr. 30 minutes	
79°F or below	60 minutes	1 hr. 45 minutes	

MIXING AND DELIVERY

Use grout free of any lumps and undispersed cement. When using an approved packaged grout, mix grout in accordance with the manufacturer's instructions. Otherwise, comply with Articles 1000-8 through 1000-12 to the extent applicable for grout instead of concrete.

TEMPORARY TRAFFIC CONTROL DEVICES

Revise the 2012 Standard Specifications as follows:

Page 11-5, Article 1105-6 Measurement and Payment, add the following paragraph after line 24:

Partial payments will be made on each payment estimate based on the following: 50% of the contract lump sum price bid will be paid on the first monthly estimate and the remaining 50% of the contract lump sum price bid will be paid on each subsequent estimate based on the percent of the project completed.

GREENWAYS AND MULTI-USE PATHS

Description

This special provision provides for revisions to the 2012 Standard Specifications for work on a greenway or multi-use path not designed or intended to carry highway traffic.

Materials

Refer to the 2012 Standard Specifications except as noted in these Special Provisions. Use materials on the NCDOT Approved Products List (APL) where applicable.

SR-5001CA Safe Routes to Schools Sidewalk Improvements

Construction Methods

Construct Greenway in accordance with the contract plans, 2012 Standard Specifications except as noted below:

SECTION	ARTICLE	PAGE	REVISION
235:	235-3(C):	2-23	Delete first sentence and replace with the following:
Embankments	Embankment		Compact each layer for its full width to a density equal to
	Compaction		at least 90% of that obtained by compacting a sample of
	_		the material in accordance with AASHTO T 99 as
			modified by the Department.
500:	500-2(C):	5-1	Delete first sentence and replace with the following:
Fine Grading	Compaction		Compact all material to a depth of up to 8 inches below the
Subgrade	of Subgrade		finished surface of the subgrade to a density equal to at
			least 92% of that obtained by compacting a sample of the
			material in accordance with AASHTO T 99 as modified by
			the Department.
500:	500-3:	5-2	Delete Article 500-3 and replace with the following:
Fine Grading	Tolerances		A tolerance of plus or minus one inch from the established
Subgrade			greenway grade will be permitted after the subgrade has
			been graded to a uniform surface.
505:	505-3:	5-8	Delete first paragraph and replace with the following:
Aggregate	Construction		Perform shallow undercut up to 12 inches as necessary to
Subgrade	Methods		remove unsuitable material. If necessary, install geotextile
			for soil stabilization in accordance with Article 270-3.
			Place Class III select material or Class IV subgrade
			stabilization (standard size no. ABC) by end dumping on
			geotextiles. Do not operate heavy equipment on
			geotextiles until geotextiles are covered with Class III or
			ABC. Compact ABC to 92% or to the highest density that
			can be reasonably attained.
520:	520-7:	5-11	Delete first sentence in second paragraph and replace with
Aggregate	Shaping and		the following:
Base Course	Compaction		For both nuclear and ring tests, compact each layer of the
			base to a density equal to at least 92% of that obtained by
			compacting a sample of the material in accordance with
			AASHTO T 180 as modified by the Department.
			D 144 41 41 41 41 41 41 41 41 41 41 41 41
<i>(</i> 10:	¢10.10:	6.20	Delete the third paragraph. Delete Article 610-10 and replace with the following:
610:	610-10:	6-28	<u> </u>
Asphalt	Density		Compact the asphalt plant mix to at least 85% of the
Concrete	Requirements		maximum specific gravity.
Plant Mix			
Pavements			

SR-5001CA Safe Routes to Schools Sidewalk Improvements

SECTION	ARTICLE	PAGE	REVISION
610:	610-13:	6-29	Delete Article 610-13.
Asphalt	Final Surface		
Concrete	Testing and		
Plant Mix	Acceptance		
Pavements			
848:	848-3:	8-30	Delete second paragraph and replace with the following:
Concrete	Construction		Construct concrete greenway based on the typical sections
Sidewalks	Methods		in the plans. Place groove joints at a spacing equal to the
			width of the greenway. Transverse Expansion Joints are
			required every 40 feet.

SAWING EXISTING PAVEMENT:

Where it is necessary to construct curb or curb and gutter in locations where bituminous pavement and curb and gutter exists, the Contractor will be required to furnish a neat edge along the pavement retained by sawing a neat line approximately two inches deep, with a concrete saw, before breaking the adjacent asphalt pavement and curb and gutter away. There will be no direct payment for the work covered by this provision.

FLARED END SECTION:

Description

The Contractor shall furnish and install flared end sections at locations shown on the plans and in accordance with Divisions 3 and 10 of the 2012 Standard Specifications and plan details. The work covered by this section includes, but is not limited to excavation, undercut, furnishing and installing flared end sections at locations and size called for in the contract documents and any incidentals to complete the installation.

Materials

The material of the flared end sections shall be consistent with the associated pipe.

Measurement and Payment

Flared End Sections will be paid for per each flared end section placed and accepted. All work and materials necessary to complete this work shall be incidental to this pay item.

Payment will be at the contract unit price for:

Pay Item	Unit
15" Flared End Section	.Each
18" Flared End Section	.Each
24" Flared End Section	.Each

January 2017

SR-5001CA Safe Routes to Schools Sidewalk Improvements

57 STONE:

Description

Place No. 57 Stone at the locations designated in the contract for stabilizing subgrade and as directed.

Materials

Measurement and Payment

The quantity of No. 57 stone to be paid for will be the actual number of tons of No. 57 stone which has been incorporated into the work, or has been delivered to and stockpiled on the project as directed by the Engineer. No.57 stone that has been stockpiled will not be measured a second time. No.57 stone will be measured by being weighed in trucks on certified platform scales or other certified weighing devices.

Payment will be at the contract unit price for:

Pay Item Pay Unit # 57 Stone Tons

SR-5001CA Safe Routes to Schools Sidewalk Improvements

PROJECT SPECIAL PROVISIONS

UTILITIES

UTILITIES BY OTHERS:

General:

The following utility companies have facilities that will be in conflict with the construction of the project.

Greenville Utilities Commission (GUC)

The conflicting facilities of these concerns will be adjusted prior to the date of availability unless otherwise noted and are therefore listed in these special provisions for the benefit of the Contractor. All utility works listed herein will be done by the utility owner. All utilities are shown on the plans for the best available information.

The Contractor's attention is directed to Article 105.8 of the Standard Specifications.

SR-5001CA Safe Routes to Schools Sidewalk Improvements

PROJECT SPECIAL PROVISIONS

EROSION CONTROL

ROADSIDE ENVIRONMENTAL UNIT

STABILIZATION REQUIREMENTS:

Stabilization for this project shall comply with the time frame guidelines as specified by the NCG-010000 general construction permit effective August 3, 2011 issued by the North Carolina Department of Environment and Natural Resources Division of Water Quality. Temporary or permanent ground cover stabilization shall occur within 7 calendar days from the last land-disturbing activity, with the following exceptions in which temporary or permanent ground cover shall be provided in 14 calendar days from the last land-disturbing activity:

Slopes between 2:1 and 3:1, with a slope length of 10 ft. or less Slopes 3:1 or flatter, with a slope of length of 50 ft. or less Slopes 4:1 or flatter

The stabilization timeframe for High Quality Water (HQW) Zones shall be 7 calendar days with no exceptions for slope grades or lengths. High Quality Water Zones (HQW) Zones are defined by North Carolina Administrative Code 15A NCAC 04A.0105 (25). Temporary and permanent ground cover stabilization shall be achieved in accordance with the provisions in this contract and as directed.

SEEDING AND MULCHING:

(East Crimp)

The kinds of seed and fertilizer, and the rates of application of seed, fertilizer, and limestone, shall be as stated below. During periods of overlapping dates, the kind of seed to be used shall be determined. All rates are in pounds per acre.

All Roadway Areas

March 1 - August 31		September 1 - February 28		
50#	Tall Fescue	50#	Tall Fescue	
10#	Centipede	10#	Centipede	
25#	Bermudagrass (hulled)	35#	Bermudagrass (unhulled)	
500#	Fertilizer	500#	Fertilizer	
4000#	Limestone	4000#	Limestone	

Waste and Borrow Locations

March 1 – August 31		September 1 - February 28		
75#	Tall Fescue	75#	Tall Fescue	
25#	Bermudagrass (hulled)	35#	Bermudagrass (unhulled)	
500#	Fertilizer	500#	Fertilizer	
4000#	Limestone	4000#	Limestone	

Note: 50# of Bahiagrass may be substituted for either Centipede or Bermudagrass only upon Engineer's request.

SR-5001CA Safe Routes to Schools Sidewalk Improvements

Approved Tall Fescue Cultivars

06 Dust	Escalade	Justice	Scorpion
2 nd Millennium	Essential	Kalahari	Serengeti
3 rd Millennium	Evergreen 2	Kentucky 31*	Shelby
Apache III	Falcon IV	Kitty Hawk 2000	Sheridan
Avenger	Falcon NG	Legitimate	Signia
Barlexas	Falcon V	Lexington	Silver Hawk
Barlexas II	Faith	LSD	Sliverstar
Bar Fa	Fat Cat	Magellan	Shenandoah Elite
Barrera	Festnova	Matador	Sidewinder
Barrington	Fidelity	Millennium SRP	Skyline
Barrobusto	Finelawn Elite	Monet	Solara
Barvado	Finelawn Xpress	Mustang 4	Southern Choice II
Biltmore	Finesse II	Ninja 2	Speedway
Bingo	Firebird	Ol' Glory	Spyder LS
Bizem	Firecracker LS	Olympic Gold	Sunset Gold
Blackwatch	Firenza	Padre	Taccoa
Blade Runner II	Five Point	Patagonia	Tanzania
Bonsai	Focus	Pedigree	Trio
Braveheart	Forte	Picasso	Tahoe II
Bravo	Garrison	Piedmont	Talladega
Bullseye	Gazelle II	Plantation	Tarheel
Cannavaro	Gold Medallion	Proseeds 5301	Terrano
Catalyst	Grande 3	Prospect	Titan ltd
Cayenne	Greenbrooks	Pure Gold	Titanium LS
Cessane Rz	Greenkeeper	Quest	Tracer
Chipper	Gremlin	Raptor II	Traverse SRP
Cochise IV	Greystone	Rebel Exeda	Tulsa Time
Constitution	Guardian 21	Rebel Sentry	Turbo
Corgi	Guardian 41	Rebel IV	Turbo RZ
Corona	Hemi	Regiment II	Tuxedo RZ
Coyote	Honky Tonk	Regenerate	Ultimate
Darlington	Hot Rod	Rendition	Venture
Davinci	Hunter	Rhambler 2 SRP	Umbrella
Desire	Inferno	Rembrandt	Van Gogh
Dominion	Innovator	Reunion	Watchdog
Dynamic	Integrity	Riverside	Wolfpack II
Dynasty	Jaguar 3	RNP	Xtremegreen
Endeavor	Jamboree	Rocket	

^{*}Note: Kentucky 31 will no longer be an approved NCDOT Tall Fescue Cultivar after December 31, 2015.

SR-5001CA Safe Routes to Schools Sidewalk Improvements

On cut and fill slopes 2:1 or steeper Centipede shall be applied at the rate of 5 pounds per acre and add 20# of Sericea Lespedeza from January 1 - December 31.

Fertilizer shall be 10-20-20 analysis. A different analysis of fertilizer may be used provided the 1-2-2 ratio is maintained and the rate of application adjusted to provide the same amount of plant food as a 10-20-20 analysis and as directed.

All areas seeded and mulched shall be tacked with asphalt. Crimping of straw in lieu of asphalt tack shall not be allowed on this project.

CRIMPING STRAW MULCH:

Crimping shall be required on this project adjacent to any section of roadway where traffic is to be maintained or allowed during construction. In areas within six feet of the edge of pavement, straw is to be applied and then crimped. After the crimping operation is complete, an additional application of straw shall be applied and immediately tacked with a sufficient amount of undiluted emulsified asphalt.

Straw mulch shall be of sufficient length and quality to withstand the crimping operation.

Crimping equipment including power source shall be subject to the approval of the Engineer providing that maximum spacing of crimper blades shall not exceed 8".

NATIVE GRASS SEEDING AND MULCHING:

(East)

Native Grass Seeding and Mulching shall be performed on the disturbed areas of wetlands and riparian areas, and adjacent to Stream Relocation construction within a 50 foot zone on both sides of the stream or depression, measured from top of stream bank or center of depression. The stream bank of the stream relocation shall be seeded by a method that does not alter the typical cross section of the stream bank. Native Grass Seeding and Mulching shall also be performed in the permanent soil reinforcement mat section of preformed scour holes, and in other areas as directed.

The kinds of seed and fertilizer, and the rates of application of seed, fertilizer, and limestone, shall be as stated below. During periods of overlapping dates, the kind of seed to be used shall be determined. All rates are in pounds per acre.

March 1 - August 31

September 1 - February 28

18#	Creeping Red Fescue	18#	Creeping Red Fescue
6#	Indiangrass	6#	Indiangrass
8#	Little Bluestem	8#	Little Bluestem
4#	Switchgrass	4#	Switchgrass
25#	Browntop Millet	35#	Rye Grain
500#	Fertilizer	500#	Fertilizer

January 2017

SR-5001CA Safe Routes to Schools Sidewalk Improvements 4000# Limestone

4000# Limestone

Approved Creeping Red Fescue Cultivars:

Aberdeen Boreal Epic Cindy Lou

Fertilizer shall be 10-20-20 analysis. A different analysis of fertilizer may be used provided the 1-2-2 ratio is maintained and the rate of application adjusted to provide the same amount of plant food as a 10-20-20 analysis and as directed.

Native Grass Seeding and Mulching shall be performed in accordance with Section 1660 of the *Standard Specifications* and vegetative cover sufficient to restrain erosion shall be installed immediately following grade establishment.

Temporary Seeding

Fertilizer shall be the same analysis as specified for *Seeding and Mulching* and applied at the rate of 400 pounds and seeded at the rate of 50 pounds per acre. German Millet or Browntop Millet shall be used in summer months and rye grain during the remainder of the year. The Engineer will determine the exact dates for using each kind of seed.

Fertilizer Topdressing

Fertilizer used for topdressing shall be 16-8-8 grade and shall be applied at the rate of 500 pounds per acre. A different analysis of fertilizer may be used provided the 2-1-1 ratio is maintained and the rate of application adjusted to provide the same amount of plant food as 16-8-8 analysis and as directed.

Supplemental Seeding

The kinds of seed and proportions shall be the same as specified for *Seeding and Mulching*, and the rate of application may vary from 25# to 75# per acre. The actual rate per acre will be determined prior to the time of topdressing and the Contractor will be notified in writing of the rate per acre, total quantity needed, and areas on which to apply the supplemental seed. Minimum tillage equipment, consisting of a sod seeder shall be used for incorporating seed into the soil as to prevent disturbance of existing vegetation. A clodbuster (ball and chain) may be used where degree of slope prevents the use of a sod seeder.

Measurement and Payment

Native Grass *Seeding and Mulching* will be measured and paid for in accordance with Article 1660-8 of the *Standard Specifications*.

SR-5001CA Safe Routes to Schools Sidewalk Improvements

ENVIRONMENTALLY SENSITIVE AREAS:

Description

This project is located in an *Environmentally Sensitive Area*. This designation requires special procedures to be used for clearing and grubbing, temporary stream crossings, and grading operations within the Environmentally Sensitive Areas identified on the plans and as designated by the Engineer. This also requires special procedures to be used for seeding and mulching and staged seeding within the project.

The Environmentally Sensitive Area shall be defined as a 50-foot buffer zone on both sides of the stream or depression measured from top of streambank or center of depression.

Construction Methods

Clearing and Grubbing

In areas identified as Environmentally Sensitive Areas, the Contractor may perform clearing operations, but not grubbing operations until immediately prior to beginning grading operations as described in Article 200-1 of the *Standard Specifications*. Only clearing operations (not grubbing) shall be allowed in this buffer zone until immediately prior to beginning grading operations. Erosion control devices shall be installed immediately following the clearing operation.

Grading

Once grading operations begin in identified Environmentally Sensitive Areas, work shall progress in a continuous manner until complete. All construction within these areas shall progress in a continuous manner such that each phase is complete and areas are permanently stabilized prior to beginning of next phase. Failure on the part of the Contractor to complete any phase of construction in a continuous manner in Environmentally Sensitive Areas will be just cause for the Engineer to direct the suspension of work in accordance with Article 108-7 of the *Standard Specifications*.

Temporary Stream Crossings

Any crossing of streams within the limits of this project shall be accomplished in accordance with the requirements of Subarticle 107-12 of the *Standard Specifications*.

Seeding and Mulching

Seeding and mulching shall be performed in accordance with Section 1660 of the *Standard Specifications* and vegetative cover sufficient to restrain erosion shall be installed immediately following grade establishment.

SR-5001CA Safe Routes to Schools Sidewalk Improvements

Seeding and mulching shall be performed on the areas disturbed by construction immediately following final grade establishment. No appreciable time shall lapse into the contract time without stabilization of slopes, ditches and other areas within the Environmentally Sensitive Areas.

Stage Seeding

The work covered by this section shall consist of the establishment of a vegetative cover on cut and fill slopes as grading progresses. Seeding and mulching shall be done in stages on cut and fill slopes that are greater than 20 feet in height measured along the slope, or greater than 2 acres in area. Each stage shall not exceed the limits stated above.

Additional payments will not be made for the requirements of this section, as the cost for this work shall be included in the contract unit prices for the work involved.

MINIMIZE REMOVAL OF VEGETATION:

The Contractor shall minimize removal of vegetation within project limits to the maximum extent practicable. Vegetation along stream banks and adjacent to other jurisdictional resources outside the construction limits shall only be removed upon approval of Engineer. No additional payment will be made for this minimization work.

STOCKPILE AREAS:

The Contractor shall install and maintain erosion control devices sufficient to contain sediment around any erodible material stockpile areas as directed.

ACCESS AND HAUL ROADS:

At the end of each working day, the Contractor shall install or re-establish temporary diversions or earth berms across access/haul roads to direct runoff into sediment devices. Silt fence sections that are temporarily removed shall be reinstalled across access/haul roads at the end of each working day.

WASTE AND BORROW SOURCES:

Payment for temporary erosion control measures, except those made necessary by the Contractor's own negligence or for his own convenience, will be paid for at the appropriate contract unit price for the devices or measures utilized in borrow sources and waste areas.

No additional payment will be made for erosion control devices or permanent seeding and mulching in any commercial borrow or waste pit. All erosion and sediment control practices that may be required on a commercial borrow or waste site will be done at the Contractor's expense.

SR-5001CA Safe Routes to Schools Sidewalk Improvements

All offsite Staging Areas, Borrow and Waste sites shall be in accordance with "Borrow and Waste Site Reclamation Procedures for Contracted Projects" located at:

http://www.ncdot.gov/doh/operations/dp_chief_eng/roadside/fieldops/downloads/Files/Co_ntracte_dReclamationProcedures.pdf

All forms and documents referenced in the "Borrow and Waste Site Reclamation Procedures for Contracted Projects" shall be included with the reclamation plans for offsite staging areas, and borrow and waste sites.

PERMANENT SOIL REINFORCEMENT MAT:

Description

This work consists of furnishing and placing *Permanent Soil Reinforcement Mat*, of the type specified, over previously prepared areas as directed.

Materials

The product shall be a permanent erosion control reinforcement mat and shall be constructed of synthetic or a combination of coconut and synthetic fibers evenly distributed throughout the mat between a bottom UV stabilized netting and a heavy duty UV stabilized top net. The matting shall be stitched together with UV stabilized polypropylene thread to form a permanent three-dimensional structure. The mat shall have the following minimum physical properties:

Property	Test Method	Value	Unit
Light Penetration	ASTM D6567	9	%
Thickness	ASTM D6525	0.40	in
Mass Per Unit Area	ASTM D6566	0.55	lb/sy
Tensile Strength	ASTM D6818	385	lb/ft
Elongation (Maximum)	ASTM D6818	49	%
Resiliency	ASTM D1777	>70	%
UV Stability *	ASTM D4355	≥80 %	
Porosity (Permanent Net)	ECTC Guidelines	<u>≥</u> 85	%
Maximum Permissible Shear	Performance Bench	<u>≥</u> 8.0	lb/ft ²
Stress (Vegetated)	Test		
Maximum Allowable Velocity	Performance Bench	≥16.0	ft/s
(Vegetated)	Test		

January 2017

SR-5001CA Safe Routes to Schools Sidewalk Improvements

*ASTM D1682 Tensile Strength and % strength retention of material after 1000 hours of exposure.

Submit a certification (Type 1, 2, or 3) from the manufacturer showing:

- (A) the chemical and physical properties of the mat used, and
- (B) conformance of the mat with this specification

Construction Methods

Matting shall be installed in accordance with Sub article 1631-3(B) of the Standard *Specifications*.

All areas to be protected with the mat shall be brought to final grade and seeded in accordance with Section 1660 of the Standard Specifications. The surface of the soil shall be smooth, firm, stable and free of rocks, clods, roots or other obstructions that

Would prevent the mat from lying in direct contact with the soil surface. Areas where the mat is to be placed will not need to be mulched

Measurement and Payment

Permanent Soil Reinforcement Mat will be measured and paid for as the actual number of square yards measured along the surface of the ground over which Permanent Soil Reinforcement Mat is installed and accepted. Overlaps will not be included in the measurement, and will be considered as incidental to the work. Such payment shall be full compensation for furnishing and installing the mat, including overlaps, and for all required maintenance.

Payment will be made under:

Pay Item Pay Unit

Permanent Soil Reinforcement Mat

Square Yard

WATTLE:

Description

Wattles are tubular products consisting of excelsior fibers encased in synthetic netting. Wattles are used on slopes or channels to intercept runoff and act as a velocity break. Wattles are to be placed at locations shown on the plans or as directed. Installation shall follow the detail provided in the plans and as directed. Work includes furnishing materials, installation of wattles, matting installation, and removing wattles.

Materials

Wattle shall meet the following specifications:

January 2017

CITY OF GREENVILLE

SR-5001CA Safe Routes to Schools Sidewalk Improvements

100% Curled Wood (Excelsior) Fibers

Minimum Diameter 12 in.

Minimum Density 2.5 lb/ft³ +/10% Net Material Synthetic
Net Openings 1 in. x 1 in.

Net Configuration Totally Encased

Minimum Weight 20 lb. +/- 10% per 10 ft. length

Anchors: Stakes shall be used as anchors.

Wooden Stakes:

Provide hardwood stakes a minimum of 2-ft. long with a 2 in. x 2 in. nominal square cross section. One end of the stake must be sharpened or beveled to facilitate driving down into the underlying soil.

Matting shall meet the requirements of Article 1060-8 of the *Standard Specifications*, or shall meet specifications provided elsewhere in this contract.

Provide staples made of 0.125" diameter new steel wire formed into a u shape not less than 12" in length with a throat of 1" in width.

Construction Methods

Wattles shall be secured to the soil by wire staples approximately every 1 linear foot and at the end of each section of wattle. A minimum of 4 stakes shall be installed on the downstream side of the wattle with a maximum spacing of 2 linear feet along the wattle, and according to the detail. Install a minimum of 2 stakes on the upstream side of the wattle according to the detail provided in the plans. Stakes shall be driven into the ground a minimum of 10 in. with no more than 2 in. projecting from the top of the wattle. Drive stakes at an angle according to the detail provided in the plans.

Only install wattle(s) to a height in ditch so flow will not wash around wattle and scour ditch slopes and according to the detail provided in the plans and as directed. Overlap adjoining sections of wattles a minimum of 6 in.

Installation of matting shall be in accordance with the detail provided in the plans, and in accordance with Article 1631-3 of the *Standard Specifications*, or in accordance with specifications provided elsewhere in this contract.

The Contractor shall maintain the wattles until the project is accepted or until the wattles are removed, and shall remove and dispose of silt accumulations at the wattles when so directed in accordance with the requirements of Section 1630 of the *Standard Specifications*.

Measurement and Payment

Wattle will be measured and paid for by the actual number of linear feet of wattles which are installed and accepted. Such price and payment will be full compensation for all work covered

SR-5001CA Safe Routes to Schools

Sidewalk Improvements

by this section, including, but not limited to, furnishing all materials, labor, equipment and incidentals necessary to install the *Wattle*.

Matting will be measured and paid for in accordance with Article 1631-4 of the *Standard Specifications*, or in accordance with specifications provided elsewhere in this contract.

Payment will be made under:

Pay ItemPay UnitWattleLinear Foot

CONCRETE WASHOUT STRUCTURE:

Description

Concrete washout structures are watertight enclosures constructed above or below grade to contain concrete waste on construction sites. Concrete waste can include concrete waste water from washing out ready-mix trucks, drums, pumps, or other equipment. Concrete waste also includes concrete slurries from concrete saw cutting, coring, grinding, grooving operations, or hydroconcrete demolition. Concrete washouts must prevent the discharge of concrete waste materials to storm drainage systems, surface waters, wetlands, and buffers. Work for above grade washout structures includes gathering high cohesive and low infiltration soil to construct an above grade earthen berm basin. Work also includes preparing a rock and debris free soil base inside this earthen basin, installing a geomembrane liner in the basin, and then placing sandbags along the entire polypropylene liner basin perimeter. Work for below grade washout structures includes preparing a rock and debris free soil base, excavation of a basin with non- vertical side slopes, installing a geomembrane liner in the basin, and then placing sandbags along the entire polypropylene liner excavation perimeter. Construct a gravel pad with Class A stone and a geotextile under liner to provide a defined access path to the concrete washout structures. Install safety fence around the perimeter of the concrete washout structures.

Materials

Item	Section
Borrow Material	1018
Stone for Erosion Control, Class A	1042
Geotextile for Drainage, Type 2	1056

The geomembrane basin liner shall meet the following minimum physical properties for low permeability, polypropylene or polyethylene geomembranes:

SR-5001CA Safe Routes to Schools Sidewalk Improvements

Property	Test Method	Value	Unit
Thickness, nominal		10	mil
Weight		0.04	lbs./ft ²
*1" Tensile Strength	ASTM D-751	52	lbf.
Elongation at Break	ASTM D-751	600	%
*Grab Tensile	ASTM D-751	70	lbf.
*Trapezoid Tear	ASTM D-4533	55	lbf.
Hydrostatic Resistance	ASTM D-751	70	lb./in ²
Water Vapor Transmission Rate	ASTM E-96	0.03	gal/100in ² /day
	Procedure B		
Perm Rating	ASTM E-96	0.066	U.S. Perms
-	Procedure B		

^{*}Tests are an average of diagonal directions.

Safety Fence shall meet the specifications as provided elsewhere in this contract.

SR-5001CA Safe Routes to Schools Sidewalk Improvements

Construction Methods

Above Grade Structures

Assemble high cohesive and low infiltration soil to build an enclosed earthen berm for an above grade concrete washout basin in accordance with the details and as directed. Construct the height, length, and width of the earthen berm according to the detail. Slope the interior and exterior walls of the earthen berm at 1:1 and then compact to provide structural stability and contain concrete washout liquids and solid materials until evaporation, curing, extraction, or final removal.

The geomembrane liner will be of sufficient width and length so there will be no seams. Install the geomembrane lining by overlaying it in the basin to completely cover any exposed soil to create a water tight concrete washout basin. Extend the geomembrane lining from inside the basin floor, up the earth slope of the basin and extend, overlay, and wrap outside the earthen berm. Trench the toe of the geomembrane lining into an eight inch depth trench and then backfill and tamper with soil.

Below Grade Structures

Excavate an area for concrete washout in accordance with the details and as directed. Excavate to a minimum depth of 3 feet. Slope the interior walls of the excavated area at 1:1 and then compact to provide structural stability and contain concrete washout liquids and solid materials until evaporation, curing, extraction, or final removal.

The geomembrane liner will be of sufficient width and length so there will be no seams. Install the geomembrane lining by overlaying it in the excavated area to completely cover any exposed soil to create a watertight impoundment. Extend the geomembrane lining from the excavation floor, up the interior slope of the excavated basin and beyond the outside perimeter of the excavation.

Prepare the soil base to be free of rocks or other debris that may cause holes or tears in the geomembrane lining.

Install safety fence around the perimeter of the concrete washout structures in accordance with the *Safety Fence* special provision.

Construct a stone gravel pad with Class A stone (or other approved aggregate material) and a geotextile liner to provide a defined access path to the concrete washout structure. Construct the stone gravel pad according to *Roadway Standard Drawings* No. 1607.01 and Section 1607 of the *Standard Specifications*. Post a sign with the words "Concrete Washout" in close proximity of the concrete washout area, so it is clearly visible to site personnel.

The construction details for the above grade and below grade concrete washout structures can be found on the following web page link:

http://www.ncdot.gov/doh/operations/dp_chief_eng/roadside/soil_water/details/

January 2017

SR-5001CA Safe Routes to Schools Sidewalk Improvements

Maintenance and Removal

Maintain the concrete washout structure(s) to provide adequate holding capacity plus a minimum freeboard of 12 inches. Remove and dispose of hardened concrete and return the structure to a functional condition after reaching 75% capacity.

Inspect concrete washout structures for damage (i.e. tears in geomembrane liner, missing sand bags) and maintain for effectiveness.

Remove the concrete washout structures and sign upon project completion. If appropriate and possible, reuse the geomembrane liner, the sandbags, orange safety fence, the Class A stone, and the geotextile. Otherwise, properly dispose of items. Grade the earth material to match the existing contours and permanently seed and mulch area.

Measurement and Payment

Concrete Washout Structure will be measured and paid for by counting the actual number of washout structures installed and maintained on the project. Such price and payment will be full compensation for all work including but not limited to furnishing materials, construction, maintenance and removal of concrete washout structures, grading and seeding and mulching area. The provisions of Article 104-5 of the *Standard Specifications* will not apply to this item of work.

Payment will be made under:

Pay Item

Concrete Washout Structure

Each

SR-5001CA Safe Routes to Schools Sidewalk Improvements

PROJECT SPECIAL PROVISIONS

STRUCTURES

FALSEWORK AND FORMWORK:

DESCRIPTION

Use this Special Provision as a guide to develop temporary works submittals required by the Standard Specifications or other provisions; no additional submittals are required herein. Such temporary works include, but are not limited to, falsework and formwork.

Falsework is any temporary construction used to support the permanent structure until it becomes self-supporting. Formwork is the temporary structure or mold used to retain plastic or fluid concrete in its designated shape until it hardens. Access scaffolding is a temporary structure that functions as a work platform that supports construction personnel, materials, and tools, but is not intended to support the structure. Scaffolding systems that are used to temporarily support permanent structures (as opposed to functioning as work platforms) are considered to be falsework under the definitions given. Shoring is a component of falsework such as horizontal, vertical, or inclined support members. Where the term "temporary works" is used, it includes all of the temporary facilities used in bridge construction that do not become part of the permanent structure.

Design and construct safe and adequate temporary works that will support all loads imposed and provide the necessary rigidity to achieve the lines and grades shown on the plans in the final structure.

MATERIALS

Select materials suitable for temporary works; however, select materials that also ensure the safety and quality required by the design assumptions. The Engineer has authority to reject material on the basis of its condition, inappropriate use, safety, or nonconformance with the plans. Clearly identify allowable loads or stresses for all materials or manufactured devices on the plans. Revise the plan and notify the Engineer if any change to materials or material strengths is required.

DESIGN REQUIREMENTS

A. Working Drawings

Provide working drawings for items as specified in the contract, or as required by the Engineer, with design calculations and supporting data in sufficient detail to permit a structural and safety review of the proposed design of the temporary work.

SR-5001CA Safe Routes to Schools Sidewalk Improvements

On the drawings, show all information necessary to allow the design of any component to be checked independently as determined by the Engineer.

When concrete placement is involved, include data such as the drawings of proposed sequence, rate of placement, direction of placement, and location of all construction joints. Submit the number of copies as called for by the contract.

When required, have the drawings and calculations prepared under the guidance of, and sealed by, a North Carolina Registered Professional Engineer who is knowledgeable in temporary works design.

If requested by the Engineer, submit with the working drawings manufacturer's catalog data listing the weight of all construction equipment that will be supported on the temporary work. Show anticipated total settlements and/or deflections of falsework and forms on the working drawings. Include falsework footing settlements, joint take-up, and deflection of beams or girders.

As an option for the Contractor, overhang falsework hangers may be uniformly spaced, at a maximum of 36 inches, provided the following conditions are met:

Member Type (PCG)	Member Depth, (inches)	Max. Overhang Width, (inches)	Max. Slab Edge Thickness, (inches)	Max. Screed Wheel Weight, (lbs.)	Bracket Min. Vertical Leg Extension, (inches)
II	36	39	14	2000	26
III	45	42	14	2000	35
IV	54	45	14	2000	44
MBT	63	51	12	2000	50
MBT	72	55	12	1700	48

Overhang width is measured from the centerline of the girder to the edge of the deck slab.

For Type II, III & IV prestressed concrete girders (PCG), 45-degree cast-in-place half hangers and rods must have a minimum safe working load of 6,000 lbs.

For MBT prestressed concrete girders, 45-degree angle holes for falsework hanger rods shall be cast through the girder top flange and located, measuring along the top of the member, 1'-2 ½" from the edge of the top flange. Hanger hardware and rods must have a minimum safe working load of 6,000 lbs.

The overhang bracket provided for the diagonal leg shall have a minimum safe working load of 3,750 lbs. The vertical leg of the bracket shall extend to the point that the heel bears on the girder bottom flange, no closer than 4 inches from the bottom of the member. However, for 72-inch members, the heel of the bracket shall bear on the web, near the bottom flange transition.

SR-5001CA Safe Routes to Schools Sidewalk Improvements

Provide adequate overhang falsework and determine the appropriate adjustments for deck geometry, equipment, casting procedures and casting conditions.

If the optional overhang falsework spacing is used, indicate this on the falsework submittal and advise the girder producer of the proposed details. Failure to notify the Engineer of hanger type and hanger spacing on prestressed concrete girder casting drawings may delay the approval of those drawings.

Falsework hangers that support concentrated loads and are installed at the edge of thin top flange concrete girders (such as bulb tee girders) shall be spaced so as not to exceed 75% of the manufacturer's stated safe working load. Use of dual leg hangers (such as Meadow Burke HF-42 and HF-43) are not allowed on concrete girders with thin top flanges. Design the falsework and forms supporting deck slabs and overhangs on girder bridges so that there will be no differential settlement between the girders and the deck forms during placement of deck concrete.

When staged construction of the bridge deck is required, detail falsework and forms for screed and fluid concrete loads to be independent of any previous deck pour components when the mid-span girder deflection due to deck weight is greater than ³/₄".

Note on the working drawings any anchorages, connectors, inserts, steel sleeves or other such devices used as part of the falsework or formwork that remains in the permanent structure. If the plan notes indicate that the structure contains the necessary corrosion protection required for a Corrosive Site, epoxy coat, galvanize or metalize these devices. Electroplating will not be allowed. Any coating required by the Engineer will be considered incidental to the various pay items requiring temporary works.

Design falsework and formwork requiring submittals in accordance with the 1995 AASHTO *Guide Design Specifications for Bridge Temporary Works* except as noted herein.

1. Wind Loads

Table 2.2 of Article 2.2.5.1 is modified to include wind velocities up to 110 mph. In addition, Table 2.2A is included to provide the maximum wind speeds by county in North Carolina.

Pressure, lb/ft² for Indicated Wind Velocity, mph Height Zone 70 80 feet above ground 90 100 110 20 25 35 0 to 30 15 30 30 to 50 20 25 40 30 35 50 to 100 25 30 35 40 45 over 100 30 35 40 45 50

Table 2.2 - Wind Pressure Values

January 2017

CITY OF GREENVILLE

SR-5001CA Safe Routes to Schools Sidewalk Improvements

2. Time of Removal

The following requirements replace those of Article 3.4.8.2.

Do not remove forms until the concrete has attained strengths required in Article 420-16 of the Standard Specifications and these Special Provisions.

Do not remove forms until the concrete has sufficient strength to prevent damage to the surface.

SR-5001CA Safe Routes to Schools Sidewalk Improvements

Table 2.2A - Steady State Maximum Wind Speeds by Counties in North Carolina

Alamance 70 Franklin 70 Pamlico 100 Alexander 70 Gaston 70 Pasquotank 100 Alleghany 70 Gates 90 Pender 100 Anson 70 Graham 80 Perquimans 100 Ashe 70 Granville 70 Person 70 Avery 70 Greene 80 Pitt 90 Baufort 100 Guilford 70 Polk 80 Beuferie 90 Halifax 80 Randolph 70 Baufen 90 Harnett 70 Richmond 70 Burke 90 Harnett 70 Richmond 70 Burke 70 Hertford 90 Roskingham 70 Burke 70 Hertford 90 Rowan 70 Cabarrus 70 Hoke 70 Rutherford 70 Calwell	COUNTY	25 YR (mph)	COUNTY	25 YR (mph)	COUNTY	25 YR (mph)
Alleghany 70 Gates 90 Pender 100 Anson 70 Graham 80 Perquimans 100 Ashe 70 Granville 70 Person 70 Avery 70 Greene 80 Pitt 90 Beaufort 100 Guilford 70 Polk 80 Bertie 90 Halifax 80 Randolph 70 Bladen 90 Harnett 70 Richmond 70 Bladen 90 Harnett 70 Richmond 70 Burke 100 Haywood 80 Robeson 80 Burke 70 Hertford 90 Rowan 70 Cabarrus 70 Hoke 70 Rutherford 70 Caldwell 70 Hyde 110 Sampson 90 Camden 100 Iredell 70 Scotland 70 Carteret 110 </td <td>Alamance</td> <td>70</td> <td>Franklin</td> <td>70</td> <td>Pamlico</td> <td>100</td>	Alamance	70	Franklin	70	Pamlico	100
Alleghany 70 Gates 90 Pender 100 Anson 70 Graham 80 Perquimans 100 Ashe 70 Granville 70 Person 70 Avery 70 Greene 80 Pitt 90 Beufort 100 Guilford 70 Polk 80 Bertie 90 Halifax 80 Randolph 70 Bladen 90 Harnett 70 Richmond 70 Burke 100 Heywood 80 Robeson 80 Burke 70 Hettford 90 Rowan 70 Calwell 70	Alexander	70	Gaston	70	Pasquotank	100
Anson 70 Graham 80 Perquimans 100 Ashe 70 Granville 70 Person 70 Avery 70 Greene 80 Pitt 90 Beaufort 100 Guilford 70 Polk 80 Bertie 90 Halifax 80 Randolph 70 Bladen 90 Halifax 80 Randolph 70 Bluse 90 Harrett 70 Richmond 70 Burke 100 Haywood 80 Roekson 80 Burke 70 Hertford 90 Rowan 70 Cabarrus 70 Hoke 70 Rutherford 70 Cabarrus 70 Hoke 70 Rutherford 70 Camden 100 Iredell 70 Scotland 70 Camden 100 Iredell 70 Scotland 70 Careteet 110	Alleghany	70	Gates	90		100
Avery 70 Greene 80 Pitt 90 Beaufort 100 Guilford 70 Polk 80 Bertie 90 Halifax 80 Randolph 70 Bladen 90 Harnett 70 Richmond 70 Burke 100 Haywood 80 Robeson 80 Burke 70 Hertford 90 Rowan 70 Cabarrus 70 Hoke 70 Rutherford 70 Caldwell 70 Hyde 110 Sampson 90 Canden 100 Iredell 70 Scotland 70 Carteret 110 Jackson 80 Stanley 70 Caswell 70 Jones 100 Surry 70 Catawba 70 Jones 100 Surry 70 Cherokee 80 Lee 70 Swain 80 Chowan 90		70	Graham	80	Perquimans	100
Beaufort 100 Guilford 70 Polk 80 Bertie 90 Halifax 80 Randolph 70 Bladen 90 Harnett 70 Richmond 70 Brunswick 100 Haywood 80 Robeson 80 Burke 70 Hertford 90 Rowan 70 Cabarrus 70 Hoke 70 Rutherford 70 Cabarrus 70 Hoke 70 Rutherford 70 Caldwell 70 Hyde 110 Sampson 90 Canden 100 Iredell 70 Scotland 70 Carteret 110 Jackson 80 Stanley 70 Caswell 70 Johnston 80 Stokes 70 Catawba 70 Jones 100 Surry 70 Cherokee 80 Lee 70 Swain 80 Chatham	Ashe	70	Granville	70	Person	70
Bertie 90 Halifax 80 Randolph 70 Bladen 90 Harnett 70 Richmond 70 Brunswick 100 Haywood 80 Robeson 80 Burke 70 Hertford 90 Rowan 70 Burke 70 Hertford 90 Rowan 70 Cabarrus 70 Hoke 70 Rutherford 70 Caldwell 70 Hyde 110 Sampson 90 Canden 100 Iredell 70 Scotland 70 Carteret 110 Jackson 80 Stanley 70 Caswell 70 Johnston 80 Stokes 70 Catawba 70 Jones 100 Surry 70 Cherokee 80 Lee 70 Swain 80 Chowan 90 Lincoln 70 Tyrell 100 Clay 80	Avery	70	Greene	80	Pitt	90
Bladen 90 Harnett 70 Richmond 70 Brunswick 100 Haywood 80 Robeson 80 Buncombe 80 Henderson 80 Rockingham 70 Burke 70 Hertford 90 Rowan 70 Cabarrus 70 Hoke 70 Rutherford 70 Caldwell 70 Hyde 110 Sampson 90 Canden 100 Iredell 70 Scotland 70 Carteret 110 Jackson 80 Stanley 70 Caswell 70 Johnston 80 Stokes 70 Caswell 70 Jones 100 Surry 70 Cherokee 80 Lee 70 Swain 80 Chowan 90 Lincoln 70 Tyrell 100 Clay 80 Macon 80 Union 70 Clay 80 <td>Beaufort</td> <td>100</td> <td>Guilford</td> <td>70</td> <td>Polk</td> <td>80</td>	Beaufort	100	Guilford	70	Polk	80
Brunswick 100 Haywood 80 Robeson 80 Buncombe 80 Henderson 80 Rockingham 70 Burke 70 Hertford 90 Rowan 70 Cabarrus 70 Hoke 70 Rutherford 70 Caldwell 70 Hyde 110 Sampson 90 Canden 100 Iredell 70 Scotland 70 Carteret 110 Jackson 80 Stanley 70 Caswell 70 Jones 100 Surry 70 Catawba 70 Jones 100 Surry 70 Cherokee 80 Lee 70 Swain 80 Chatham 70 Lenoir 90 Transylvania 80 Chowan 90 Lincoln 70 Tyrell 100 Clay 80 Macon 80 Union 70 Clay 80 <td>Bertie</td> <td>90</td> <td>Halifax</td> <td>80</td> <td>Randolph</td> <td>70</td>	Bertie	90	Halifax	80	Randolph	70
Buncombe 80 Henderson 80 Rockingham 70 Burke 70 Hertford 90 Rowan 70 Cabarrus 70 Hoke 70 Rutherford 70 Caldwell 70 Hyde 110 Sampson 90 Canden 100 Iredell 70 Scotland 70 Carderet 110 Jackson 80 Stanley 70 Caswell 70 Johnston 80 Stokes 70 Caswell 70 Johnston 80 Stokes 70 Catawba 70 Jones 100 Surry 70 Cherokee 80 Lee 70 Swain 80 Chatham 70 Lenoir 90 Transylvania 80 Chowan 90 Lincoln 70 Tyrell 100 Clay 80 Macon 80 Union 70 Clay 80 <td>Bladen</td> <td>90</td> <td>Harnett</td> <td>70</td> <td>Richmond</td> <td>70</td>	Bladen	90	Harnett	70	Richmond	70
Burke 70 Hertford 90 Rowan 70 Cabarrus 70 Hoke 70 Rutherford 70 Caldwell 70 Hyde 110 Sampson 90 Canden 100 Iredell 70 Scotland 70 Carteret 110 Jackson 80 Stanley 70 Caswell 70 Johnston 80 Stokes 70 Catawba 70 Jones 100 Surry 70 Cherokee 80 Lee 70 Swain 80 Chatham 70 Lenoir 90 Transylvania 80 Chowan 90 Lincoln 70 Tyrell 100 Clay 80 Macon 80 Union 70 Clay 80 Macon 80 Union 70 Clay 80 Martin 90 Wake 70 Columbus 90 M	Brunswick	100	Haywood	80	Robeson	80
Cabarrus 70 Hoke 70 Rutherford 70 Caldwell 70 Hyde 110 Sampson 90 Camden 100 Iredell 70 Scotland 70 Carteret 110 Jackson 80 Stanley 70 Caswell 70 Johnston 80 Stokes 70 Catawba 70 Jones 100 Surry 70 Cherokee 80 Lee 70 Swain 80 Chatham 70 Lenoir 90 Transylvania 80 Chowan 90 Lincoln 70 Tyrell 100 Clay 80 Macon 80 Union 70 Clay 80 Macon 80 Union 70 Cleveland 70 Madison 80 Vance 70 Columbus 90 Martin 90 Wake 70 Craven 100	Buncombe	80	Henderson	80	Rockingham	70
Caldwell 70 Hyde 110 Sampson 90 Camden 100 Iredell 70 Scotland 70 Carteret 110 Jackson 80 Stanley 70 Caswell 70 Johnston 80 Stokes 70 Catawba 70 Jones 100 Surry 70 Cherokee 80 Lee 70 Swain 80 Chatham 70 Lenoir 90 Transylvania 80 Chowan 90 Lincoln 70 Tyrell 100 Clay 80 Macon 80 Union 70 Cleveland 70 Madison 80 Vance 70 Cleveland 70 Madison 80 Vance 70 Cleveland 70 Machan 90 Wake 70 Clay 80 Mecklenburg 70 Washington 100 Cumberland	Burke	70	Hertford	90	Rowan	70
Camden 100 Iredell 70 Scotland 70 Carteret 110 Jackson 80 Stanley 70 Caswell 70 Johnston 80 Stokes 70 Catawba 70 Jones 100 Surry 70 Cherokee 80 Lee 70 Swain 80 Chatham 70 Lenoir 90 Transylvania 80 Chowan 90 Lincoln 70 Tyrell 100 Clay 80 Macon 80 Union 70 Cleveland 70 Madison 80 Vance 70 Cleveland 70 Madison 80 Vance 70 Cleveland 70 Madison 80 Vance 70 Columbus 90 Martin 90 Wake 70 Craven 100 McDowell 70 Washington 100 Curriuck 10	Cabarrus	70	Hoke	70	Rutherford	70
Carteret 110 Jackson 80 Stanley 70 Caswell 70 Johnston 80 Stokes 70 Catawba 70 Jones 100 Surry 70 Cherokee 80 Lee 70 Swain 80 Chatham 70 Lenoir 90 Transylvania 80 Chowan 90 Lincoln 70 Tyrell 100 Clay 80 Macon 80 Union 70 Cleveland 70 Madison 80 Vance 70 Cleveland 70 Madison 80 Vance 70 Columbus 90 Martin 90 Wake 70 Craven 100 McDowell 70 Warren 70 Cumberland 80 Mecklenburg 70 Watauga 70 Dare 110 Montgomery 70 Wayne 80 Davidson 70	Caldwell	70	Hyde	110	Sampson	90
Caswell 70 Johnston 80 Stokes 70 Catawba 70 Jones 100 Surry 70 Cherokee 80 Lee 70 Swain 80 Chatham 70 Lenoir 90 Transylvania 80 Chowan 90 Lincoln 70 Tyrell 100 Clay 80 Macon 80 Union 70 Clay 80 Macon 80 Vance 70 Cleveland 70 Madison 80 Vance 70 Columbus 90 Martin 90 Wake 70 Craven 100 McDowell 70 Warren 70 Cumberland 80 Mecklenburg 70 Watauga 70 Dare 110 Montgomery 70 Wayne 80 Davidson 70 Moore 70 Wilkes 70 Davie 70	Camden	100	Iredell	70	Scotland	70
Catawba 70 Jones 100 Surry 70 Cherokee 80 Lee 70 Swain 80 Chatham 70 Lenoir 90 Transylvania 80 Chowan 90 Lincoln 70 Tyrell 100 Clay 80 Macon 80 Union 70 Clay 80 Macon 80 Vance 70 Cleveland 70 Madison 80 Vance 70 Columbus 90 Martin 90 Wake 70 Craven 100 McDowell 70 Warren 70 Cumberland 80 Mecklenburg 70 Washington 100 Currituck 100 Mitchell 70 Wayne 80 Dare 110 Montgomery 70 Wayne 80 Davidson 70 Nash 80 Wilkes 70 Davie 70	Carteret	110	Jackson	80	Stanley	70
Cherokee 80 Lee 70 Swain 80 Chatham 70 Lenoir 90 Transylvania 80 Chowan 90 Lincoln 70 Tyrell 100 Clay 80 Macon 80 Union 70 Cleveland 70 Madison 80 Vance 70 Columbus 90 Martin 90 Wake 70 Craven 100 McDowell 70 Warren 70 Cumberland 80 Mecklenburg 70 Washington 100 Currituck 100 Mitchell 70 Wayne 80 Dare 110 Montgomery 70 Wayne 80 Davidson 70 Nash 80 Wilkes 70 Davie 70 Nash 80 Wilson 80 Duplin 90 New Hanover 100 Yadkin 70 Durham 70<	Caswell	70	Johnston	80	Stokes	70
Chatham 70 Lenoir 90 Transylvania 80 Chowan 90 Lincoln 70 Tyrell 100 Clay 80 Macon 80 Union 70 Cleveland 70 Madison 80 Vance 70 Columbus 90 Martin 90 Wake 70 Columbus 90 Martin 90 Wake 70 Craven 100 McDowell 70 Warren 70 Cumberland 80 Mecklenburg 70 Washington 100 Currituck 100 Mitchell 70 Wayne 80 Dare 110 Montgomery 70 Wayne 80 Davidson 70 Nash 80 Wilkes 70 Davie 70 Nash 80 Wilson 80 Duplin 90 New Hanover 100 Yadkin 70 Durham 7	Catawba	70	Jones	100	Surry	70
Chowan 90 Lincoln 70 Tyrell 100 Clay 80 Macon 80 Union 70 Cleveland 70 Madison 80 Vance 70 Columbus 90 Martin 90 Wake 70 Columbus 90 Martin 90 Wake 70 Craven 100 McDowell 70 Warren 70 Cumberland 80 Mecklenburg 70 Washington 100 Currituck 100 Mitchell 70 Watauga 70 Dare 110 Montgomery 70 Wayne 80 Davidson 70 Moore 70 Wilkes 70 Davie 70 Nash 80 Wilson 80 Duplin 90 New Hanover 100 Yadkin 70 Durham 70 Northampton 80 Yancey 70 Edgecombe <	Cherokee	80	Lee	70	Swain	80
Clay 80 Macon 80 Union 70 Cleveland 70 Madison 80 Vance 70 Columbus 90 Martin 90 Wake 70 Craven 100 McDowell 70 Warren 70 Cumberland 80 Mecklenburg 70 Washington 100 Currituck 100 Mitchell 70 Watauga 70 Dare 110 Montgomery 70 Wayne 80 Davidson 70 Moore 70 Wilkes 70 Davie 70 Nash 80 Wilson 80 Duplin 90 New Hanover 100 Yadkin 70 Durham 70 Northampton 80 Yancey 70 Edgecombe 80 Onslow 100 Valencey 70	Chatham	70	Lenoir	90	Transylvania	80
Cleveland 70 Madison 80 Vance 70 Columbus 90 Martin 90 Wake 70 Craven 100 McDowell 70 Warren 70 Cumberland 80 Mecklenburg 70 Washington 100 Currituck 100 Mitchell 70 Watauga 70 Dare 110 Montgomery 70 Wayne 80 Davidson 70 Moore 70 Wilkes 70 Davie 70 Nash 80 Wilson 80 Duplin 90 New Hanover 100 Yadkin 70 Durham 70 Northampton 80 Yancey 70 Edgecombe 80 Onslow 100	Chowan	90	Lincoln	70	Tyrell	100
Columbus 90 Martin 90 Wake 70 Craven 100 McDowell 70 Warren 70 Cumberland 80 Mecklenburg 70 Washington 100 Currituck 100 Mitchell 70 Watauga 70 Dare 110 Montgomery 70 Wayne 80 Davidson 70 Moore 70 Wilkes 70 Davie 70 Nash 80 Wilson 80 Duplin 90 New Hanover 100 Yadkin 70 Durham 70 Northampton 80 Yancey 70 Edgecombe 80 Onslow 100 Valorey 70	Clay	80	Macon	80	Union	70
Craven 100 McDowell 70 Warren 70 Cumberland 80 Mecklenburg 70 Washington 100 Currituck 100 Mitchell 70 Watauga 70 Dare 110 Montgomery 70 Wayne 80 Davidson 70 Moore 70 Wilkes 70 Davie 70 Nash 80 Wilson 80 Duplin 90 New Hanover 100 Yadkin 70 Durham 70 Northampton 80 Yancey 70 Edgecombe 80 Onslow 100 Valorey 70	Cleveland	70	Madison	80	Vance	70
Cumberland 80 Mecklenburg 70 Washington 100 Currituck 100 Mitchell 70 Watauga 70 Dare 110 Montgomery 70 Wayne 80 Davidson 70 Moore 70 Wilkes 70 Davie 70 Nash 80 Wilson 80 Duplin 90 New Hanover 100 Yadkin 70 Durham 70 Northampton 80 Yancey 70 Edgecombe 80 Onslow 100	Columbus	90	Martin	90	Wake	70
Currituck 100 Mitchell 70 Watauga 70 Dare 110 Montgomery 70 Wayne 80 Davidson 70 Moore 70 Wilkes 70 Davie 70 Nash 80 Wilson 80 Duplin 90 New Hanover 100 Yadkin 70 Durham 70 Northampton 80 Yancey 70 Edgecombe 80 Onslow 100 Inchested the property of the p	Craven	100	McDowell	70	Warren	70
Dare 110 Montgomery 70 Wayne 80 Davidson 70 Moore 70 Wilkes 70 Davie 70 Nash 80 Wilson 80 Duplin 90 New Hanover 100 Yadkin 70 Durham 70 Northampton 80 Yancey 70 Edgecombe 80 Onslow 100	Cumberland	80	Mecklenburg	70	Washington	100
Davidson 70 Moore 70 Wilkes 70 Davie 70 Nash 80 Wilson 80 Duplin 90 New Hanover 100 Yadkin 70 Durham 70 Northampton 80 Yancey 70 Edgecombe 80 Onslow 100	Currituck	100	Mitchell	70	Watauga	70
Davie 70 Nash 80 Wilson 80 Duplin 90 New Hanover 100 Yadkin 70 Durham 70 Northampton 80 Yancey 70 Edgecombe 80 Onslow 100	Dare	110	Montgomery	70	Wayne	80
Duplin 90 New Hanover 100 Yadkin 70 Durham 70 Northampton 80 Yancey 70 Edgecombe 80 Onslow 100	Davidson	70	Moore	70	Wilkes	70
Durham70Northampton80Yancey70Edgecombe80Onslow100	Davie	70	Nash	80	Wilson	80
Edgecombe 80 Onslow 100	Duplin	90	New Hanover	100	Yadkin	70
	Durham	70	Northampton	80	Yancey	70
Forsyth 70 Orange 70	Edgecombe	80	Onslow	100		
	Forsyth	70	Orange	70		

SR-5001CA Safe Routes to Schools Sidewalk Improvements

B. Review and Approval

The Engineer is responsible for the review and approval of temporary works' drawings.

Submit the working drawings sufficiently in advance of proposed use to allow for their review, revision (if needed), and approval without delay to the work.

The time period for review of the working drawings does not begin until complete drawings and design calculations, when required, are received by the Engineer.

Do not start construction of any temporary work for which working drawings are required until the drawings have been approved. Such approval does not relieve the Contractor of the responsibility for the accuracy and adequacy of the working drawings.

CONSTRUCTION REQUIREMENTS

All requirements of Section 420 of the Standard Specifications apply.

Construct temporary works in conformance with the approved working drawings. Ensure that the quality of materials and workmanship employed is consistent with that assumed in the design of the temporary works. Do not weld falsework members to any portion of the permanent structure unless approved. Show any welding to the permanent structure on the approved construction drawings.

Provide tell-tales attached to the forms and extending to the ground, or other means, for accurate measurement of falsework settlement. Make sure that the anticipated compressive settlement and/or deflection of falsework does not exceed 1 inch. For cast-in-place concrete structures, make sure that the calculated deflection of falsework flexural members does not exceed 1/240 of their span regardless of whether or not the deflection is compensated by camber strips.

A. Maintenance and Inspection

Inspect and maintain the temporary work in an acceptable condition throughout the period of its use. Certify that the manufactured devices have been maintained in a condition to allow them to safely carry their rated loads. Clearly mark each piece so that its capacity can be readily determined at the job site.

Perform an in-depth inspection of an applicable portion(s) of the temporary works, in the presence of the Engineer, not more than 24 hours prior to the beginning of each concrete placement. Inspect other temporary works at least once a month to ensure that they are functioning properly. Have a North Carolina Registered Professional Engineer inspect the cofferdams, shoring, sheathing, support of excavation structures, and support systems for load tests prior to loading.

SR-5001CA Safe Routes to Schools Sidewalk Improvements

B. Foundations

Determine the safe bearing capacity of the foundation material on which the supports for temporary works rest. If required by the Engineer, conduct load tests to verify proposed bearing capacity values that are marginal or in other high-risk situations.

The use of the foundation support values shown on the contract plans of the permanent structure is permitted if the foundations are on the same level and on the same soil as those of the permanent structure.

Allow for adequate site drainage or soil protection to prevent soil saturation and washout of the soil supporting the temporary works supports.

If piles are used, the estimation of capacities and later confirmation during construction using standard procedures based on the driving characteristics of the pile is permitted. If preferred, use load tests to confirm the estimated capacities; or, if required by the Engineer conduct load tests to verify bearing capacity values that are marginal or in other high risk situations.

The Engineer reviews and approves the proposed pile and soil bearing capacities.

REMOVAL

Unless otherwise permitted, remove and keep all temporary works upon completion of the work. Do not disturb or otherwise damage the finished work.

Remove temporary works in conformance with the contract documents. Remove them in such a manner as to permit the structure to uniformly and gradually take the stresses due to its own weight.

METHOD OF MEASUREMENT

Unless otherwise specified, temporary works will not be directly measured.

BASIS OF PAYMENT

Payment at the contract unit prices for the various pay items requiring temporary works will be full compensation for the above falsework and formwork.

SR-5001CA Safe Routes to Schools Sidewalk Improvements

CRANE SAFETY

Comply with the manufacturer specifications and limitations applicable to the operation of any and all cranes and derricks. Prime contractors, sub-contractors, and fully operated rental companies shall comply with the current Occupational Safety and Health Administration regulations (OSHA).

Submit all items listed below to the Engineer prior to beginning crane operations involving critical lifts. A critical lift is defined as any lift that exceeds 75 percent of the manufacturer's crane chart capacity for the radius at which the load will be lifted or requires the use of more than one crane. Changes in personnel or equipment must be reported to the Engineer and all applicable items listed below must be updated and submitted prior to continuing with crane operations.

CRANE SAFETY SUBMITTAL LIST

<u>Competent Person:</u> Provide the name and qualifications of the "Competent Person" responsible for crane safety and lifting operations. The named competent person will have the responsibility and authority to stop any work activity due to safety concerns.

Riggers: Provide the qualifications and experience of the persons responsible for rigging operations. Qualifications and experience should include, but not be limited to, weight calculations, center of gravity determinations, selection and inspection of sling and rigging equipment, and safe rigging practices.

<u>Crane Inspections:</u> Inspection records for all cranes shall be current and readily accessible for review upon request.

<u>Certifications:</u> By July 1, 2006, crane operators performing critical lifts shall be certified by NC CCO (National Commission for the Certification of Crane Operators), or satisfactorily complete the Carolinas AGC's Professional Crane Operator's Proficiency Program. Other approved nationally accredited programs will be considered upon request. All crane operators shall also have a current CDL medical card. Submit a list of anticipated critical lifts and corresponding crane operator(s). Include current certification for the type of crane operated (small hydraulic, large hydraulic, small lattice, large lattice) and medical evaluations for each operator.

SR-5001CA Safe Routes to Schools Sidewalk Improvements

GROUT FOR STRUCTURES

DESCRIPTION

This special provision addresses grout for use in pile blockouts, grout pockets, shear keys, dowel holes and recesses for structures. This provision does not apply to grout placed in post-tensioning ducts for bridge beams, girders, or decks. Mix and place grout in accordance with the manufacturer's recommendations, the applicable sections of the Standard Specifications and this provision.

MATERIAL REQUIREMENTS

Use a Department approved pre-packaged, non-shrink, non-metallic grout. Contact the Materials and Tests Unit for a list of approved pre-packaged grouts and consult the manufacturer to determine if the pre-packaged grout selected is suitable for the required application.

When using an approved pre-packaged grout, a grout mix design submittal is not required.

The grout shall be free of soluble chlorides and contain less than one percent soluble sulfate. Supply water in compliance with Article 1024-4 of the Standard Specifications.

Aggregate may be added to the mix only where recommended or permitted by the manufacturer and Engineer. The quantity and gradation of the aggregate shall be in accordance with the manufacturer's recommendations.

Admixtures, if approved by the Department, shall be used in accordance with the manufacturer's recommendations. The manufacture date shall be clearly stamped on each container. Admixtures with an expired shelf life shall not be used.

The Engineer reserves the right to reject material based on unsatisfactory performance.

Initial setting time shall not be less than 10 minutes when tested in accordance with ASTM C266.

Test the expansion and shrinkage of the grout in accordance with ASTM C1090. The grout shall expand no more than 0.2% and shall exhibit no shrinkage. Furnish a Type 4 material certification showing results of tests conducted to determine the properties listed in the Standard Specifications and to assure the material is non-shrink.

Unless required elsewhere in the contract the compressive strength at 3 days shall be at least 5000 psi. Compressive strength in the laboratory shall be determined in accordance with ASTM C109 except the test mix shall contain only water and the dry manufactured material. Compressive strength in the field will be determined by molding and testing 4" x 8" cylinders in accordance with AASHTO T22. Construction loading and traffic loading shall not be allowed until the 3 day compressive strength is achieved.

SR-5001CA Safe Routes to Schools Sidewalk Improvements

When tested in accordance with ASTM C666, Procedure A, the durability factor of the grout shall not be less than 80.

SAMPLING AND PLACEMENT

Place and maintain components in final position until grout placement is complete and accepted. Concrete surfaces to receive grout shall be free of defective concrete, laitance, oil, grease and other foreign matter. Saturate concrete surfaces with clean water and remove excess water prior to placing grout.

Do not place grout if the grout temperature is less than 50°F or more than 90°F or if the air temperature measured at the location of the grouting operation in the shade away from artificial heat is below 45°F.

Provide grout at a rate that permits proper handling, placing and finishing in accordance with the manufacturer's recommendations unless directed otherwise by the Engineer. Use grout free of any lumps and undispersed cement. Agitate grout continuously before placement.

Control grout delivery so the interval between placing batches in the same component does not exceed 20 minutes.

The Engineer will determine the locations to sample grout and the number and type of samples collected for field and laboratory testing. The compressive strength of the grout will be considered the average compressive strength test results of 3 cube or 2 cylinder specimens at 28 days.

BASIS OF PAYMENT

No separate payment will be made for "Grout for Structures". The cost of the material, equipment, labor, placement, and any incidentals necessary to complete the work shall be considered incidental to the structure item requiring grout.

January 2017

SR-5001CA Safe Routes to Schools Sidewalk Improvements

PREFABRICATED PEDESTRIAN BRIDGE

(SPECIAL)

GENERAL

SCOPE

These specifications are for a fully engineered clear span bridge superstructure of steel construction and cast-in-place concrete end bents and shall be regarded as minimum standards for design and construction.

QUALIFIED SUPPLIERS

The successful bidder is required to identify the intended bridge supplier within 7 days of receiving their award letter.

As of the project bid letting date, the bridge supplier shall be listed as "Approved for Provisional Use" on the NCDOT Approved Product List under the "Pedestrian Bridges" Product Category. Only those bridge suppliers that meet the above requirement will allowed to provide the bridge on this project. Any bridge supplier that is not approved, as indicated above, on the bid letting date, will not be allowed to provide the bridge

GENERAL FEATURES OF DESIGN

SPAN

Bridge shall be the span(s) at the length(s) as shown on the drawings.

WIDTH

Bridge width shall be as shown on the drawings.

BRIDGE SYSTEM TYPE

The bridge shall be designed as a pratt truss system for which the manufacturer has been approved.

MEMBER COMPONENTS

All members of the vertical trusses shall be fabricated from structural steel shapes or square or rectangular steel tubing.

Unless the fastenings are specifically designed to provide adequate lateral support to the top flange of open shape members (w-shapes and channels), a minimum of one stiffener shall be provided in each member at every attachment to another member.

SR-5001CA Safe Routes to Schools Sidewalk Improvements

ATTACHMENTS

A. Pedestrian/Bicycle Railing

The bridge shall be provided with a continuous pedestrian/ bicycle railing on each side of the bridge. Design the vertical and/ or horizontal members of this railing to meet all geometric and loading requirements for pedestrian and bicycle bridge rails, as outlined in Section 13.10 of the latest edition of AASHTO "LRFD Bridge Design Specifications," except as modified in this provision. For bridges with only pedestrian traffic, the height of the top of the rail system shall be 42" above the bridge deck. For bridges with pedestrian and bicycle traffic, the height of the top of the rail system shall be 54" above the bridge deck, unless otherwise allowed by the NCDOT Bicycle and Pedestrian Division.

As a minimum, three rails shall be provided:

- A top rail at the height indicated above.
- A bottom rail mounted at a height adequate to provide a 2" gap between the bottom of the rail and the top of the deck.
- A rail at mid-height between the top and bottom rails.

The presence of fencing or mesh, typically used as protective screening for overpass structures, shall not eliminate rail requirements.

B. Handrail

The bridge shall be provided with continuous handrails on each side of the bridge. Handrails shall be provided with a minimum 1-1/2" knuckle space between the railing and the truss verticals and diagonals, fencing, or other portions of the rail assembly. The rails shall be located 36" above the deck surface. The handrails shall be secure and shall not rotate in their fittings. The mounting of the handrails shall be such that the completed handrail and supports are capable of withstanding standard AASHTO loadings. The handrail shall deflect no more than ¼" under this loading. The railing shall be constructed of composite material matching the bridge decking material with a ¼" radius on all rail edges.

Handrail attachment brackets shall be of steel, matching the bridge superstructure.

DECKING

Decking boards shall be IPE composite decking material having nominal 2" x 6" size square edge boards with color to be selected by the City. Decking shall be attached to bridge superstructure in accordance with decking manufacturer and bridge manufacturer recommendations.

SR-5001CA Safe Routes to Schools Sidewalk Improvements

CAMBER

The bridge shall have a vertical camber dimension at midspan equal to 100% of the full dead load deflection.

SUBSTRUCTURE

Bridge end bents shall be cast-in-place reinforced concrete supported on piles as detailed in the drawings.

Prefabricated steel pedestrian bridge end bent details shall be coordinated with the prefabricated steel pedestrian bridge drawings, to be provided by the prefabricated steel pedestrian bridge manufacturer. Construction of end bents shall not begin until superstructure shop drawings are approved and all conflicts resolved.

The top surface of the end bent caps, except at bridge seat build-ups, shall be sloped transversely from fill face to back face at a minimum rate of 2%.

The top surface of the end bent caps shall be cured in accordance with NCDOT Standard Specifications, except that the membrane curing compound method shall not be used.

Backwall shall be placed before applying the epoxy protective coating.

ENGINEERING

Structural design of the bridge structure shall be performed by or under the direct supervision of a licensed Professional Engineer and done in accordance with recognized engineering practices and principles. The engineer shall be licensed to practice in North Carolina.

Unless indicated otherwise, pedestrian bridge design shall be in accordance with all requirements of AASHTO "LRFD Guide Specifications for Design of Pedestrian Bridges." More specific requirements are listed below.

DESIGN LOADS

Design loads, pedestrian, vehicular, wind, and combinations shall be in accordance with the AASHTO "LRFD Guide Specifications for Design of Pedestrian Bridges."

DESIGN LIMITATIONS

A. Design Limitations

Deflections, vibrations, fatigue, and other design details shall adhere to AASHTO requirements.

B. Minimum Thickness of Metal

January 2017

CITY OF GREENVILLE

SR-5001CA Safe Routes to Schools Sidewalk Improvements

The minimum thickness of all structural steel members shall be ¼" nominal and be in accordance with the AISC Manual of Steel Construction's "Standard Mill Practice Guidelines." For ASTM A500 and ASTM A847 tubing, the section properties used for design shall be per the Steel Tube Institute of North America's Hollow Structure Sections "Dimension and Section Properties."

SR-5001CA Safe Routes to Schools Sidewalk Improvements

GOVERNING DESIGN CODES/ REFERENCES

Structural Members shall be designed in accordance with recognized engineering practices and principles as follows:

A. Structural Steel Allowable Stresses

American Association of State Highway and Transportation Officials (AASHTO)

Allowable Design Stresses shall be in accordance with the AASHTO "LRFD Bridge Design Specifications," latest addition.

B. Welded Connections

American National Standards Institute/ American Welding Society (ANSI/ AWS)

All welded connections shall be checked, when within applicable limits, for the limiting failure modes outlined in the latest ANSI/ AWS D1.1 Structural Welding Code.

When outside the "validity range" defined in these design guidelines, the following limit states or failure modes must be checked:

- Chord face plastification
- Punching shear (through main member face)
- Material failure
 - Tension failure of the web member
 - Local buckling of a compression web member
- Weld failure
 - Allowable stress based on "effective lengths"
 - "Ultimate" capacity
- Local buckling of a main member face
- Main member failure:
 - Web or sidewall yielding
 - Web or sidewall crippling
 - Web or sidewall buckling
 - Overall shear failure

All tubular joints shall be plain unstiffened joints (made without the use of reinforcing plates) except as follows:

- Floor beams hung below the lower chord of the structure may be constructed with or without stiffener (or gusset) plates, as required by design.
- Floor beams that frame directly into the truss verticals (H-section bridges) may be designed with or without end stiffening plates as required by design.
- Where chords, end floor beams, and, in high profiles, the top end struts weld to the end verticals, the end verticals (or connections) may require stiffening to transfer the forces from these members into the end vertical.

SR-5001CA Safe Routes to Schools

Sidewalk Improvements

• Truss vertical to chord connections.

NOTE: The effects of fabrication tolerances shall be accounted for in the design of the structure. Special attention shall be given to the actual fit-up gap at welded truss joints.

C. Welded Splices

American National Standards Institute/ American Welding Society (ANSI/ AWS) and American Institute of Steel Construction (AISC)

No welded field splices will be allowed.

If shop welded splices are necessary, their locations shall be indicated on the submitted shop drawings. A welded splice for the top chord should not be located in the same bay as a welded splice for the bottom chord. Splice weld details shall be provided on the shop drawings.

D. Bolted Splices

American Institute of Steel Construction (AISC)

Bolted field splices shall be located on the bridge to produce a bridge that can be economically shipped and erected. Splices along the length of the bridge (in chords and diagonals) shall be placed at the approximately mid-point of a bay (between two panel points). Splices across the width of the bridge (in floor beams and wind braces) may be used, when necessary, to keep the overall structure width within reasonable limits for shipping. Tension on the splice bolts shall be calibrated using direct tension indicator washers (DTIs) in accordance with Article 440-8 of the NCDOT Standard Specifications.

MATERIALS AND INSPECTION

Unless noted otherwise, all materials, construction, and inspection shall be in accordance with Section 1072 of the NCDOT Standard Specifications.

Within seven (7) days after receiving award of the winning project bid, the fabricator shall notify the NCDOT Materials and Test Unit (919-733-7411) to allow for communication between the fabricator and Materials and Tests regarding certification, material sampling and testing, and other items stated in Section 1072 of the NCDOT Standard Specifications.

STEEL

A. Steel

Unless noted otherwise, bridges shall be fabricated from steel meeting requirements of AASHTO M270 Grade 36. Such steel bridges shall be provided with a corrosion protection measure (painting, galvanizing, metalizing). Such corrosion protection shall be indicated on the drawings and shall be in accordance with the NCDOT Standard Specifications.

SR-5001CA Safe Routes to Schools Sidewalk Improvements

B. Weathering Steel

As desired and indicated on the project drawings, bridges shall be fabricated from high-strength, low-alloy, atmospheric corrosion resistant ASTM A847 cold-formed, welded square and rectangular tubing and/ or atmospheric corrosion resistant ASTM A588, ASTM A242, and ASTM A606 plate and structural steel shapes ($F_y = 50,000$ psi). The minimum corrosion index of the atmospheric corrosion resistant steel, as determined in accordance with ASTM G101, shall be 6.0.

After fabrication, weathering steel shall be shop cleaned to a SSPC SP-6 finish.

HIGH-STRENGTH BOLTS, NUTS, AND WASHERS

Bolts, nuts, and washers shall be in accordance with Section 1072-5(F) of the NCDOT Standard Specifications.

DIRECT TENSION INDICATOR WASHERS (DTIS)

DTIs shall be in accordance with Section 1072-4(C)(4)(c) of the NCDOT Standard Specifications.

CONCRETE

- A. Bents and Deck: Class A concrete, per NCDOT Standard Specifications
- B. Reinforcing Steel: Per Section 1070 of the NCDOT Standard Specifications

BEARING PADS

Minimum 50 durometer hardness, conforming to NCDOT standard Specifications and Special Provisions.

SUBMITTALS

SUBMITTAL DRAWINGS

Schematic drawings and diagrams for the bridge superstructure and substructure shall be submitted to the City for their review after receipt of order. Submittal drawings shall be unique drawings, prepared to illustrate the specific portion of the work to be done. All relative design information such as member sizes, bridge reactions, and general notes shall be clearly specified

SR-5001CA Safe Routes to Schools Sidewalk Improvements

on the drawings. Drawings shall have cross referenced details and sheet numbers. All drawings shall be signed and sealed by a Professional Engineer who is licensed as outlined in Section 3.0.

STRUCTURAL CALCULATIONS

Structural calculations for the bridge superstructure and substructure shall be submitted by the bridge manufacturer and reviewed by the City. All calculations shall be signed and sealed by a Professional Engineer who is licensed as outlined in Section 3.0. The calculations shall include all design information necessary to determine the structural adequacy of the bridge. The calculations shall include, but are not limited to, the following:

- All AASHTO allowable stress checks for axial, bending, and shear forces in the
 critical member of each truss member type (i.e., top chord, bottom chord, floor beam,
 etc.).
- Checks for the critical connection failure modes for each truss member type (i.e., diagonal, floor beam, etc.). Special attention shall be given to all welded tube-ontube connections.
- All bolted splice connections.
- Main truss deflection checks.
- U-Frame stiffness checks (used to determine "K" factors for out-of-plane buckling of the top chord) for all half through or "pony" truss bridges.
- Deck design.
- Cast-in-place concrete bridge end bents.

NOTE: The analysis and design of triangulated truss bridges shall account for moments induced in members due to joint fixity where applicable. Moments due to both truss deflection and joint eccentricity must be considered.

FABRICATION

GENERAL REQUIREMENTS

A. Drain Holes

Weep/ drain holes shall be provided in all tubular bridge members, for drainage at their lowest point, unless such members are free-draining, open-ended.

B. Welds

Special attention shall be given to developing sufficient weld throats on tubular members. Fillet weld details shall be in accordance with AWS D1.1, Section 3.9 (See AWS Figure 3.2). Unless determined otherwise by testing, the loss factor "Z" for heel welds shall be in accordance with AWS Table 2.8. Fillet welds that run onto the radius of a tube shall be built up to obtain the full throat thickness. The maximum root openings of fillet welds shall not exceed 3/16" in conformance with AWS D1.1, Section 5.22. Weld size or effective throat dimensions shall be increased in accordance with this same section when

SR-5001CA Safe Routes to Schools

Sidewalk Improvements

applicable (i.e., fit-up gaps > 1/16").

The fabricator shall have verified that the thickness of partial joint penetration groove welds (primarily matched edge welds or the flare-bevel-groove welds on underhung floor beams) shall be obtainable with their fit-up and weld procedures. Matched edge welds shall be "flushed" out when required, to obtain the full throat or branch member wall thickness.

For full penetration butt welds of tubular members, the backing material shall be fabricated prior to installation in the tube, so as to be continuous around the full tube perimeter, including corners. Backing may be of four types:

- A "box" welded up from four (4) plates.
- Two "channel" sections, bent to fit the inside radius of the tube, welded together with full penetration welds.
- A smaller tube section that slides inside the spliced tube.
- A solid plate cut to fit the inside radius of the tube.

Corners of the "box" backing, made from four plates, shall be welded and ground to match the inside corner radii of the chords. The solid plate option shall require a weep hole either in the chord wall above the "high side" of the plate or in the plate itself. In all types of backing, the minimum fit-up tolerances for the backing must be maintained at the corners of the tubes, as well as across the "flats."

WELD INSPECTION AND TESTING

All welds shall be visually inspected.

A minimum ten percent (10%) of all fillet welds shall be tested by Magnetic Particle Testing (MT).

All (100%) full penetration welds shall be subject to Radiographic Testing (RT).

Welding inspection and testing shall be subject to the requirements of AWS D1.1 or AWS 1.5, whichever is applicable and more stringent.

Also, please refer to Section 1072 of the NCDOT Standard Specifications.

QUALITY CERTIFICATION

Bridge shall be fabricated by a fabricator that is currently certified by the American Institute of Steel Construction to have the personnel, organization, experience, capability, and commitment to produce fabricated structural steel for the category "Simple Steel Bridges," as set forth in then AISC Certification Program. Quality control shall be in accordance with procedures outlined for AISC certification.

SR-5001CA Safe Routes to Schools Sidewalk Improvements

DELIVERY AND ERECTION

Delivery is made to a location nearest the site that is easily accessible to normal over-the-road tractor-trailer equipment. All trucks delivering bridge materials will need to be unloaded at the time of arrival.

The manufacturer will provide detailed, written instruction in the proper lifting procedures and splicing procedures (if required). The method and sequence of erection shall be the responsibility of the Contractor, unless specifically directed by the manufacturer in such matters.

The bridge manufacturer shall provide written inspection and maintenance procedures to be followed by the bridge owner.

FOUNDATIONS

Unless specified otherwise, the bridge manufacturer shall determine the number, location and layout, diameter, minimum grade, finish, and embedment of all anchor bolts. The anchor bolts shall be designed, by the bridge manufacturer, to resist all horizontal and uplift forces to be transferred by the superstructure to the supporting foundations. Engineering design of the bridge supporting foundations (abutment, pier, bracket, and/or footings) shall be the responsibility of the foundation engineer. The contractor shall provide all material (including anchor bolts) for the construction of the bridge supporting foundations. The contractor shall install anchor bolts in accordance with the bridge manufacturer's anchor bolt plans and requirements.

Information as to bridge support reactions and anchor bolt locations and requirements shall be furnished by the bridge manufacturer after receipt of order and after the bridge design is complete.

WARRANTY

The bridge manufacture shall warrant their steel structure(s) to be free of design, material, and workmanship defects for a period of ten (10) years from the date of delivery.

This warranty shall not cover defects in the bridge caused by abuse, misuse, overloading, accident, improper maintenance, alteration, or any other cause not the result of defective materials or workmanship.

This warranty shall be void unless owner's maintenance records can be supplied. Such records shall indicate compliance with minimum guidelines specified in the inspection and maintenance procedures.

Repair or replacement shall be the exclusive remedy for defects under this warranty. The bridge manufacturer shall not be liable for any consequential or incidental damages for breach of any express or implied warranty on their structures.

SR-5001CA Safe Routes to Schools Sidewalk Improvements

BASIS OF PAYMENT

The prefabricated steel Pratt truss bridge superstructure, cast-in-place concrete substructure, piles, bearing pads, anchor bolts, approach railings, approach slabs, approach fills and all related components as described on the drawings, in this Special Provision, and referenced NCDOT Standard Specifications and Special Provisions will be paid for at the contract lump sum price. Such price and payment will be full compensation for all work covered by this Special Provision, the drawings, and applicable parts of the NCDOT Standard Specifications and Special Provisions and will include, but not be limited to, furnishing all engineering, labor, materials, equipment, delivery, and other incidentals necessary to complete this work.

Payment will be made under:

Pedestrian Bridge

Lump Sum

SR-5001CA Safe Routes to Schools Sidewalk Improvements

PROJECT SPECIAL PROVISION

PERMITS

The Contractor's attention is directed to the following permits, which have been issued to the City of Greenville by the authority granting the permit.

PERMIT

AUTHORITY GRANTING THE PERMIT

Buffer Certification	Division of Environmental Management, DENR
	State of North Carolina

The Contractor shall comply with all applicable permit conditions during construction of this project. Those conditions marked by * are the responsibility of the Department and the Contractor has no responsibility in accomplishing those conditions.

Agents of the permitting authority will periodically inspect the project for adherence to the permits.

The Contractor's attention is also directed to Articles 107-10 and 107-13 of the 2012 Standard Specifications and the following:

Should the Contractor propose to utilize construction methods (such as temporary structures or fill in waters and/or wetlands for haul roads, work platforms, cofferdams, etc.) not specifically identified in the permit (individual, general, or nationwide) authorizing the project it shall be the Contractor's responsibility to coordinate with the Engineer to determine what, if any, additional permit action is required. The Contractor shall also be responsible for initiating the request for the authorization of such construction method by the permitting agency. The request shall be submitted through the Engineer. The Contractor shall not utilize the construction method until it is approved by the permitting agency. The request normally takes approximately 60 days to process; however, no extensions of time or additional compensation will be granted for delays resulting from the Contractor's request for approval of construction methods not specifically identified in the permit.

Where construction moratoriums are contained in a permit condition which restricts the Contractor's activities to certain times of the year, those moratoriums will apply only to the portions of the work taking place in the waters or wetlands provided that activities outside those areas is done in such a manner as to not affect the waters or wetlands.

SR-5001CA Safe Routes to Schools Sidewalk Improvements

AVAILABILITY OF FUNDS – TERMINATION OF CONTRACTS

General Statute 143C-6-11. (h) Highway Appropriation is hereby incorporated verbatim in this contract as follows:

(h) Amounts Encumbered. – Transportation project appropriations may be encumbered in the amount of allotments made to the Department of Transportation by the Director for the estimated payments for transportation project contract work to be performed in the appropriation fiscal year. The allotments shall be multiyear allotments and shall be based on estimated revenues and shall be subject to the maximum contract authority contained in General Statute 143C-6-11(c). Payment for transportation project work performed pursuant to contract in any fiscal year other than the current fiscal year is subject to appropriations by the General Assembly. Transportation project contracts shall contain a schedule of estimated completion progress, and any acceleration of this progress shall be subject to the approval of the Department of Transportation provided funds are available. The State reserves the right to terminate or suspend any transportation project contract, and any transportation project contract shall be so terminated or suspended if funds will not be available for payment of the work to be performed during that fiscal year pursuant to the contract. In the event of termination of any contract, the contractor shall be given a written notice of termination at least 60 days before completion of scheduled work for which funds are available. In the event of termination, the contractor shall be paid for the work already performed in accordance with the contract specifications.

Payment will be made on any contract terminated pursuant to the special provision in accordance with Subarticle 108-13(E) of the 2012 Standard Specifications.

SR-5001CA Safe Routes to Schools Sidewalk Improvements

NCDOT GENERAL SEED SPECIFICATION FOR SEED QUALITY

Seed shall be sampled and tested by the North Carolina Department of Agriculture and Consumer Services, Seed Testing Laboratory. When said samples are collected, the vendor shall supply an independent laboratory report for each lot to be tested. Results from seed so sampled shall be final. Seed not meeting the specifications shall be rejected by the Department of Transportation and shall not be delivered to North Carolina Department of Transportation warehouses. If seed has been delivered it shall be available for pickup and replacement at the supplier's expense.

Any re-labeling required by the North Carolina Department of Agriculture and Consumer Services, Seed Testing Laboratory, that would cause the label to reflect as otherwise specified herein shall be rejected by the North Carolina Department of Transportation.

Seed shall be free from seeds of the noxious weeds Johnsongrass, Balloonvine, Jimsonweed, Witchweed, Itchgrass, Serrated Tussock, Showy Crotalaria, Smooth Crotalaria, Sicklepod, Sandbur, Wild Onion, and Wild Garlic. Seed shall not be labeled with the above weed species on the seed analysis label. Tolerances as applied by the Association of Official Seed Analysts will NOT be allowed for the above noxious weeds except for Wild Onion and Wild Garlic.

Tolerances established by the Association of Official Seed Analysts will generally be recognized. However, for the purpose of figuring pure live seed, the <u>found</u> pure seed and <u>found</u> germination percentages as reported by the North Carolina Department of Agriculture and Consumer Services, Seed Testing Laboratory will be used. Allowances, as established by the NCDOT, will be recognized for minimum pure live seed as listed on the following pages.

The specifications for restricted noxious weed seed refers to the number per pound as follows:

Restricted Noxious	Limitations per	Restricted Noxious	Limitations per
Weed	Lb. Of Seed	Weed	<u>Lb. of Seed</u>
Blessed Thistle	4 seeds	Cornflower (Ragged Robin)	27 seeds
Cocklebur	4 seeds	Texas Panicum	27 seeds
Spurred Anoda	4 seeds	Bracted Plantain	54 seeds
Velvetleaf	4 seeds	Buckhorn Plantain	54 seeds
Morning-glory	8 seeds	Broadleaf Dock	54 seeds
Corn Cockle	10 seeds	Curly Dock	54 seeds
Wild Radish	12 seeds	Dodder	54 seeds
Purple Nutsedge	27 seeds	Giant Foxtail	54 seeds
Yellow Nutsedge	27 seeds	Horsenettle	54 seeds
Canada Thistle	27 seeds	Quackgrass	54 seeds
Field Bindweed	27 seeds	Wild Mustard	54 seeds
Hedge Bindweed	27 seeds		

SR-5001CA Safe Routes to Schools Sidewalk Improvements

Seed of Pensacola Bahiagrass shall not contain more than 7% inert matter, Kentucky Bluegrass, Centipede and Fine or Hard Fescue shall not contain more than 5% inert matter whereas a maximum of 2% inert matter will be allowed on all other kinds of seed. In addition, all seed shall not contain more than 2% other crop seed nor more than 1% total weed seed. The germination rate as tested by the North Carolina Department of Agriculture shall not fall below 70%, which includes both dormant and hard seed. Seed shall be labeled with not more than 7%, 5% or 2% inert matter (according to above specifications), 2% other crop seed and 1% total weed seed.

Exceptions may be made for minimum pure live seed allowances when cases of seed variety shortages are verified. Pure live seed percentages will be applied in a verified shortage situation. Those purchase orders of deficient seed lots will be credited with the percentage that the seed is deficient.

FURTHER SPECIFICATIONS FOR EACH SEED GROUP ARE GIVEN BELOW:

Minimum 85% pure live seed; maximum 1% total weed seed; maximum 2% total other crop seed; maximum 144 restricted noxious weed seed per pound. Seed less than 83% pure live seed will not be approved.

Sericea Lespedeza Oats (seeds)

Minimum 80% pure live seed; maximum 1% total weed seed; maximum 2% total other crop; maximum 144 restricted noxious weed seed per pound. Seed less than 78% pure live seed will not be approved.

Tall Fescue (all approved varieties)

Kobe Lespedeza

Bermudagrass

Browntop Millet

Korean Lespedeza German Millet – Strain R Weeping Lovegrass Clover – Red/White/Crimson

Carpetgrass

Minimum 78% pure live seed; maximum 1% total weed seed; maximum 2% total other crop seed; maximum 144 restricted noxious weed seed per pound. Seed less than 76% pure live seed will not be approved.

Common or Sweet Sundangrass

Minimum 76% pure live seed; maximum 1% total weed seed; maximum 2% total other crop seed; maximum 144 restricted noxious weed seed per pound. Seed less than 74% pure live seed will not be approved.

Rye (grain; all varieties) Kentucky Bluegrass (all approved varieties) Hard Fescue (all approved varieties) Shrub (bicolor) Lespedeza

SR-5001CA Safe Routes to Schools

Sidewalk Improvements

Minimum 70% pure live seed; maximum 1% total weed seed; maximum 2% total other crop seed; maximum 144 noxious weed seed per pound. Seed less than 70% pure live seed will not be approved.

Centipedegrass Japanese Millet Crownvetch Reed Canary Grass

Pensacola Bahiagrass Zoysia

Creeping Red Fescue

Minimum 70% pure live seed; maximum 1% total weed seed; maximum 2% total other crop seed; maximum 5% inert matter; maximum 144 restricted noxious weed seed per pound.

Barnyard Grass

Big Bluestem

Little Bluestem

Bristly Locust

Birdsfoot Trefoil

Indiangrass

Orchardgrass

Switchgrass

Yellow Blossom Sweet Clover

SR-5001CA Safe Routes to Schools Sidewalk Improvements

STANDARD SPECIAL PROVISION

ERRATA

Revise the 2012 Standard Specifications as follows:

Division 2

Page 2-7, line 31, Article 215-2 Construction Methods, replace "Article 107-26" with "Article 107-25".

Page 2-17, Article 226-3, Measurement and Payment, line 2, delete "pipe culverts,".

Page 2-20, Subarticle 230-4(B), Contractor Furnished Sources, change references as follows: Line 1, replace "(4) Buffer Zone" with "(c) Buffer Zone"; Line 12, replace "(5) Evaluation for Potential Wetlands and Endangered Species" with "(d) Evaluation for Potential Wetlands and Endangered Species"; and Line 33, replace "(6) Approval" with "(4) Approval".

Division 3

Page 3-1, after line 15, Article 300-2 Materials, replace "1032-9(F)" with "1032-6(F)".

Division 4

Page 4-77, line 27, Subarticle 452-3(C) Concrete Coping, replace "sheet pile" with "reinforcement".

Division 6

Page 6-7, line 31, Article 609-3 Field Verification of Mixture and Job Mix Formula Adjustments, replace "30" with "45".

Page 6-10, line 42, Subarticle 609-6(C)(2), replace "Subarticle 609-6(E)" with "Subarticle 609-6(D)".

Page 6-11, Table 609-1 Control Limits, replace "Max. Spec. Limit" for the Target Source of P_{0.075}/P_{be} Ratio with "1.0".

Page 6-40, Article 650-2 Materials, replace "Subarticle 1012-1(F)" with "Subarticle 1012-1(E)"

Division 7

Page 7-1, Article 700-3, CONCRETE HAULING EQUIPMENT, line 33, replace "competion" with "completion".

SR-5001CA Safe Routes to Schools Sidewalk Improvements

Page 8-23, line 10, Article 838-2 Materials, replace "Portland Cement Concrete, Class B" with "Portland Cement Concrete, Class A".

Division 10

Page 10-166, Article 1081-3 Hot Bitumen, replace "Table 1081-16" with "Table 1081-2", replace "Table 1081-17" with "Table 1081-3", and replace "Table 1081-18" with "Table 1081-4".

Division 12

Page 12-7, Table 1205-3, add "FOR THERMOPLASTIC" to the end of the title.

Page 12-8, Subarticle 1205-5(B), line 13, replace "Table 1205-2" with "Table 1205-4".

Page 12-8, Table 1205-4 and 1205-5, replace "THERMOPLASTIC" in the title of these tables with "POLYUREA".

Page 12-9, Subarticle 1205-6(B), line 21, replace "Table 1205-4" with "Table 1205-6".

Page 12-11, Subarticle 1205-8(C), line 25, replace "Table 1205-5" with "Table 1205-7".

Division 15

Page 15-4, Subarticle 1505-3(F) Backfilling, line 26, replace "Subarticle 235-4(C)" with "Subarticle 235-3(C)".

Page 15-6, Subarticle 1510-3(B), after line 21, replace the allowable leakage formula with the following: $W = LD\sqrt{P} + 148,000$

Page 15-6, Subarticle 1510-3(B), line 32, delete "may be performed concurrently or" and replace with "shall be performed".

Page 15-17, Subarticle 1540-3(E), line 27, delete "Type 1".

Division 17

Page 17-26, line 42, Subarticle 1731-3(D) Termination and Splicing within Interconnect Center, delete this subarticle.

Revise the 2012 Roadway Standard Drawings as follows:

1633.01 Sheet 1 of 1, English Standard Drawing for Matting Installation, replace "1633.01" with "1631.01".

SR-5001CA Safe Routes to Schools Sidewalk Improvements

PLANT AND PEST QUARANTINES

(Imported Fire Ant, Gypsy Moth, Witchweed, Emerald Ash Borer, And Other Noxious Weeds) (3-18-03) (Rev. 12-20-16) Z-04a

Within Quarantined Area

This project may be within a county regulated for plant and/or pests. If the project or any part of the Contractor's operations is located within a quarantined area, thoroughly clean all equipment prior to moving out of the quarantined area. Comply with federal/state regulations by obtaining a certificate or limited permit for any regulated article moving from the quarantined area.

Originating in a Quarantined County

Obtain a certificate or limited permit issued by the N.C. Department of Agriculture/United States Department of Agriculture. Have the certificate or limited permit accompany the article when it arrives at the project site.

Contact

Contact the N.C. Department of Agriculture/United States Department of Agriculture at 1-800-206-9333, 919-707-3730, or http://www.ncagr.gov/plantindustry/ to determine those specific project sites located in the quarantined area or for any regulated article used on this project originating in a quarantined county.

Regulated Articles Include

- 1. Soil, sand, gravel, compost, peat, humus, muck, and decomposed manure, separately or with other articles. This includes movement of articles listed above that may be associated with cut/waste, ditch pulling, and shoulder cutting.
- 2. Plants with roots including grass sod.
- 3. Plant crowns and roots.
- 4. Bulbs, corms, rhizomes, and tubers of ornamental plants.
- 5. Hay, straw, fodder, and plant litter of any kind.
- 6. Clearing and grubbing debris.
- 7. Used agricultural cultivating and harvesting equipment.
- 8. Used earth-moving equipment.
- 9. Any other products, articles, or means of conveyance, of any character, if determined by an inspector to present a hazard of spreading imported fire ant, gypsy moth, witchweed, emerald ash borer, or other noxious weeds.

SR-5001CA Safe Routes to Schools Sidewalk Improvements

STANDARD SPECIAL PROVISION

AWARD OF CONTRACT

"The North Carolina Department of Transportation, in accordance with the provisions of *Title VI of the Civil Rights Act of 1964* (78 Stat. 252) and the Regulations of the Department of Transportation (49 C.F.R., Part 21), issued pursuant to such act, hereby notifies all bidders that it will affirmatively insure that the contract entered into pursuant to this advertisement will be awarded to the lowest responsible bidder without discrimination on the ground of race, color, or national origin".

TITLE VI AND NONDISCRIMINATION

I. <u>Title VI Assurance</u>

During the performance of this contract, the contractor, for itself, its assignees and successors in interest (hereinafter referred to as the "contractor") agrees as follows:

- (1) Compliance with Regulations: The contractor shall comply with the Regulation relative to nondiscrimination in Federally-assisted programs of the Department of Transportation (hereinafter, "DOT") Title 49, Code of Federal Regulations, Part 21, as they may be amended from time to time, (hereinafter referred to as the Regulations), which are herein incorporated by reference and made a part of this contract.
- (2) Nondiscrimination: The Contractor, with regard to the work performed by it during the contract, shall not discriminate on the grounds of race, color, or national origin in the selection and retention of subcontractors, including procurements of materials and leases of equipment. The contractor shall not participate either directly or indirectly in the discrimination prohibited by section 21.5 of the Regulations, including employment practices when the contract covers a program set forth in Appendix B of the Regulations.
- (3) Solicitations for Subcontractors, Including Procurements of Materials and Equipment: In all solicitations either by competitive bidding or negotiation made by the contractor for work to be performed under a subcontract, including procurements of materials or leases of equipment, each potential subcontractor or supplier shall be notified by the contractor of the contractor's obligations under this contract and the Regulations relative to nondiscrimination on the grounds of race, color, or national origin.
- (4) Information and Reports: The contractor shall provide all information and reports required by the Regulations or directives issued pursuant thereto, and shall permit access to its books, records, accounts, other sources of information, and its facilities as may be determined by the North Carolina Department of Transportation (NCDOT) or the Federal Highway Administration (FHWA) to be pertinent to ascertain compliance with such Regulations, orders and instructions. Where any information required of a contractor is in the exclusive possession of another who fails or refuses to furnish this information the contractor shall so certify to the NCDOT, or the FHWA as appropriate, and shall set forth what efforts it has made to obtain the information.
- (5) Sanctions for Noncompliance: In the event of the contractor's noncompliance with the nondiscrimination provisions of this contract, the NCDOT shall impose such contract sanctions as it or the FHWA may determine to be appropriate, including, but not limited to:
 - (a) Withholding of payments to the contractor under the contract until the contractor

SR-5001CA Safe Routes to Schools Sidewalk Improvements

complies, and/or

- (b) Cancellation, termination or suspension of the contract, in whole or in part.
- (6) Incorporation of Provisions: The contractor shall include the provisions of paragraphs (1) through (6) in every subcontract, including procurements of materials and leases of equipment, unless exempt by the Regulations, or directives issued pursuant thereto.

The contractor shall take such action with respect to any subcontractor procurement as the NCDOT or the FHWA may direct as a means of enforcing such provisions including sanctions for noncompliance: provided, however, that, in the event a contractor becomes involved in, or is threatened with, litigation with a subcontractor or supplier as a result of such direction, the contractor may request the NCDOT to enter into such litigation to protect the interests of the NCDOT, and, in addition, the contractor may request the United States to enter into such litigation to protect the interests of the United States.

II. Title VI Nondiscrimination Program

Title VI of the 1964 Civil Rights Act, 42 U.S.C. 2000d, provides that: "No person in the United States shall, on the grounds of race, color, or national origin, be excluded from participation in, be denied the benefits of, or be subjected to discrimination under any program or activity receiving Federal financial assistance." The broader application of nondiscrimination law is found in other statutes, executive orders, and regulations (see Section III, Pertinent Nondiscrimination Authorities), which provide additional protections based on age, sex, disability and religion. In addition, the 1987 Civil Rights Restoration Act extends nondiscrimination coverage to all programs and activities of federal-aid recipients and contractors, including those that are not federally-funded.

Nondiscrimination Assurance

The North Carolina Department of Transportation (NCDOT) hereby gives assurance that no person shall on the ground of race, color, national origin, sex, age, and disability, be excluded from participation in, be denied the benefits of, or be otherwise subjected to discrimination under any program or activity conducted by the recipient, as provided by Title VI of the Civil Rights Act of 1964, the Civil Rights Restoration Act of 1987, and any other related Civil Rights authorities, whether those programs and activities are federally funded or not.

Obligation

During the performance of this contract, the Contractor and its subcontractors are responsible for complying with NCDOT's Title VI Program. The Contractor must ensure that NCDOT's Notice of Nondiscrimination is posted in conspicuous locations accessible to all employees and subcontractors on the jobsite, along with the Contractor's own Equal Employment Opportunity (EEO) Policy Statement. Contractor shall physically incorporate this "TITLE **NONDISCRIMINATION**" language, in its entirety, into all its subcontracts on federally-assisted and state-funded NCDOT-owned projects, and ensure its inclusion by subcontractors into all subsequent lower tier subcontracts. The Contractor and its subcontractors shall also physically incorporate the FHWA-1273, in its entirety, into all subcontracts and subsequent lower tier subcontracts on Federal-aid highway construction contracts only. The Contractor is also responsible for making its subcontractors aware of NCDOT's Discrimination Complaints Process, as follows:

SR-5001CA Safe Routes to Schools Sidewalk Improvements

FILING OF COMPLAINTS

- 1. Applicability These complaint procedures apply to the beneficiaries of the NCDOT's programs, activities, and services, including, but not limited to, members of the public, contractors, subcontractors, consultants, and other sub-recipients of federal and state funds.
- 2. Eligibility Any person or class of persons who believes he/she has been subjected to discrimination or retaliation prohibited by any of the Civil Rights authorities, based upon race, color, sex, age, national origin, or disability, may file a written complaint with NCDOT's Civil Rights office. The law prohibits intimidation or retaliation of any sort. The complaint may be filed by the affected individual or a representative, and must be in writing.
- **3.** Time Limits and Filing Options A complaint must be filed no later than 180 calendar days after the following:
 - The date of the alleged act of discrimination; or
 - The date when the person(s) became aware of the alleged discrimination; or
 - ➤ Where there has been a continuing course of conduct, the date on which that conduct was discontinued or the latest instance of the conduct.

Title VI and other discrimination complaints may be submitted to the following entities:

- ➤ North Carolina Department of Transportation, Office of Equal Opportunity & Workforce Services (EOWS), External Civil Rights Section, 1511 Mail Service Center, Raleigh, NC 27699-1511; 919-508-1808 or toll free 800-522-0453
- ➤ US Department of Transportation, Departmental Office of Civil Rights, External Civil Rights Programs Division, 1200 New Jersey Avenue, SE, Washington, DC 20590; 202-366-4070

Federal Highway Administration, North Carolina Division Office, 310 New Bern Avenue, Suite 410, Raleigh, NC 27601, 919-747-7010

Federal Highway Administration, Office of Civil Rights, 1200 New Jersey Avenue, SE, 8th Floor, E81-314, Washington, DC 20590, 202-366-0693 / 366-0752

Federal Transit Administration, Office of Civil Rights, ATTN: Title VI Program Coordinator, East Bldg. 5th Floor – TCR, 1200 New Jersey Avenue, SE, Washington, DC 20590

Federal Aviation Administration, Office of Civil Rights, 800 Independence Avenue, SW, Washington, DC 20591, 202-267-3258

- ➤ US Department of Justice, Special Litigation Section, Civil Rights Division, 950 Pennsylvania Avenue, NW, Washington, DC 20530, 202-514-6255 or toll free 877-218-5228
- **4. Format for Complaints** Complaints must be in **writing** and **signed** by the complainant(s) or a representative and include the complainant's name, address, and telephone number. Complaints received by fax or e-mail will be acknowledged and processed. Allegations received by telephone will be reduced to writing and provided to the complainant for confirmation or revision before processing. Complaints will be accepted in other languages including Braille.

SR-5001CA Safe Routes to Schools Sidewalk Improvements

- **5. Discrimination Complaint Form** Contact NCDOT EOWS at the phone number above to receive a full copy of the Discrimination Complaint Form and procedures.
- **6. Complaint Basis** Allegations must be based on issues involving race, color, national origin, sex, age, or disability. The term "basis" refers to the complainant's membership in a protected group category. Contact this office to receive a Discrimination Complaint Form

Protected Categories	Definition	Examples	Applicable Statutes and Regulations	
			FHWA	FTA
Race	An individual belonging to one of the accepted racial groups; or the perception, based usually on physical characteristics that a person is a member of a racial group	Black/African American, Hispanic/Latino, Asian, American Indian/Alaska Native, Native Hawaiian/Pacific Islander, White	Title VI of the Civil Rights Act of 1964; 49 CFR Part 21;	Title VI of the Civil Rights Act of 1964; 49 CFR Part 21;
Color	Color of skin, including shade of skin within a racial group	Black, White, brown, yellow, etc.	23 CFR 200	Circular 4702.1B
National Origin	Place of birth. Citizenship is not a factor. Discrimination based on language or a person's accent is also covered.	Mexican, Cuban, Japanese, Vietnamese, Chinese		
Sex	Gender	Women and Men	1973 Federal-Aid Highway Act	Title IX of the Education Amendmen ts of 1972
Age	Persons of any age	21 year old person	Age Discrimination Act of 1975	
Disability	Physical or mental impairment, permanent or temporary, or perceived.	Blind, alcoholic, para- amputee, epileptic, diabetic, arthritic	Section 504 of the Rehabilitation Act of 1973; Americans with Disabilities Act of 1990	

III. Pertinent Nondiscrimination Authorities

During the performance of this contract, the contractor, for itself, its assignees, and successors in interest agrees to comply with the following non-discrimination statutes and authorities, including, but not limited to:

- Title VI of the Civil Rights Act of 1964 (42 U.S.C. § 2000d *et seq.*, 78 stat. 252), (prohibits discrimination on the basis of race, color, national origin); and 49 CFR Part 21.
- The Uniform Relocation Assistance and Real Property Acquisition Policies Act of 1970, (42 U.S.C. § 4601), (prohibits unfair treatment of persons displaced or whose property has been acquired because of Federal or Federal-aid programs and projects);

SR-5001CA Safe Routes to Schools

Sidewalk Improvements

- Federal-Aid Highway Act of 1973, (23 U.S.C. § 324 *et seq.*), (prohibits discrimination on the basis of sex);
- Section 504 of the Rehabilitation Act of 1973, (29 U.S.C. § 794 *et seq.*), as amended, (prohibits discrimination on the basis of disability); and 49 CFR Part 27;
- The Age Discrimination Act of 1975, as amended, (42 U.S.C. § 6101 *et seq.*), (prohibits discrimination on the basis of age);
- Airport and Airway Improvement Act of 1982, (49 USC § 471, Section 47123), as amended, (prohibits discrimination based on race, creed, color, national origin, or sex);
- The Civil Rights Restoration Act of 1987, (PL 100-209), (Broadened the scope, coverage and applicability of Title VI of the Civil Rights Act of 1964, The Age Discrimination Act of 1975 and Section 504 of the Rehabilitation Act of 1973, by expanding the definition of the terms "programs or activities" to include all of the programs or activities of the Federal-aid recipients, sub-recipients and contractors, whether such programs or activities are Federally funded or not);
- Titles II and III of the Americans with Disabilities Act, which prohibit discrimination on the basis of disability in the operation of public entities, public and private transportation systems, places of public accommodation, and certain testing entities (42 U.S.C. §§ 12131 12189) as implemented by Department of Transportation regulations at 49 C.F.R. parts 37 and 38;
- The Federal Aviation Administration's Non-discrimination statute (49 U.S.C. § 47123) (prohibits discrimination on the basis of race, color, national origin, and sex);
- Executive Order 12898, Federal Actions to Address Environmental Justice in Minority Populations and Low-Income Populations, which ensures discrimination against minority populations by discouraging programs, policies, and activities with disproportionately high and adverse human health or environmental effects on minority and low-income populations;
- Executive Order 13166, Improving Access to Services for Persons with Limited English Proficiency, and resulting agency guidance, national origin discrimination includes discrimination because of limited English proficiency (LEP). To ensure compliance with Title VI, you must take reasonable steps to ensure that LEP persons have meaningful access to your programs (70 Fed. Reg. at 74087 to 74100);
- Title IX of the Education Amendments of 1972, as amended, which prohibits you from discriminating because of sex in education programs or activities (20 U.S.C. 1681 et seq).
- Title VII of the Civil Rights Act of 1964 (42 U.S.C. § 2000e *et seq.*, Pub. L. 88-352), (prohibits employment discrimination on the basis of race, color, religion, sex, or national origin);
- 49 CFR Part 26, regulation to ensure nondiscrimination in the award and administration of DOT-assisted contracts in the Department's highway, transit, and airport financial assistance programs, as regards the use of Disadvantaged Business Enterprises (DBEs);
- Form FHWA-1273, "Required Contract Provisions," a collection of contract provisions and proposal notices that are generally applicable to *all Federal-aid construction projects* and must be made a part of, and physically incorporated into, *all federally-assisted contracts*, as well as appropriate subcontracts and purchase orders, particularly Sections II (Nondiscrimination) and III (Nonsegregated Facilities).

SR-5001CA Safe Routes to Schools Sidewalk Improvements

MINORITY AND FEMALE EMPLOYMENT REQUIREMENTS

Z-7

NOTICE OF REQUIREMENTS FOR AFFIRMATIVE ACTION TO ENSURE EQUAL EMPLOYMENT OPPORTUNITY (EXECUTIVE NUMBER 11246)

1. The goals and timetables for minority and female participation, expressed in percentage terms for the Contractor's aggregate workforce in each trade on all construction work in the covered area, see as shown on the attached sheet entitled "Employment Goals for Minority and Female participation".

These goals are applicable to all the Contractor's construction work (whether or not it is Federal or federally assisted) performed in the covered area. If the Contractor performs construction work in a geographical area located outside of the covered area, it shall apply the goals established for such geographical area where the work is actually performed. With regard to this second area, the Contractor also is subject to the goals for both its federally involved and nonfederally involved construction.

The Contractor's compliance with the Executive Order and the regulations in 41 CFR Part 60-4 shall be based on its implementation of the Equal Opportunity Clause, specific affirmative action obligations required by the specifications set forth in 41 CFR 60-4.3(a), and its effort to meet the goals. The hours of minority and female employment and training must be substantially uniform throughout the length of the contract, and in each trade and the Contractor shall make a good faith effort to employ minorities and women evenly on each of its projects. The transfer of minority or female employees or trainees from Contractor to Contractor or from project to project or the sole purpose of meeting the Contractor's goals shall be a violation of the contract, the executive Order and the regulations in 41 CFR Part 60-4. Compliance with the goals will be measured against the total work hours performed.

2. As used in this Notice and in the contract resulting from this solicitation, the "covered area" is the county or counties shown on the cover sheet of the proposal form and contract.

SR-5001CA Safe Routes to Schools Sidewalk Improvements

EMPLOYMENT GOALS FOR MINORITY AND FEMALE PARTICIPATION

Economic Areas

Area 023 29.7%
Bertie County
Camden County
Chowan County
Gates County
Hertford County
Pasquotank County
Perquimans County

Area 024 31.7%

Beaufort County Carteret County Craven County Dare County

Edgecombe County
Green County
Halifax County
Hyde County
Jones County
Lenoir County
Martin County
Nash County

Northampton County
Pamlico County
Pitt County
Tyrrell County
Washington County
Wayne County
Wilson County

Area 025 23.5%

Columbus County Duplin County Onslow County Pender County Area 026 33.5%
Bladen County
Hoke County
Richmond County
Robeson County
Sampson County
Scotland County

Area 027 24.7%
Chatham County
Franklin County
Granville County
Harnett County
Johnston County
Lee County
Person County
Vance County

Warren County

Area 028 15.5%
Alleghany County
Ashe County
Caswell County
Davie County
Montgomery County
Moore County
Rockingham County
Surry County
Watauga County

Wilkes County

Area 029 15.7%
Alexander County
Anson County
Burke County
Cabarrus County
Caldwell County
Catawba County
Cleveland County
Iredell County
Lincoln County
Polk County
Rowan County
Rutherford County
Stanly County

Area 0480 8.5% Buncombe County Madison County

Area 030 6.3%
Avery County
Cherokee County
Clay County
Graham County
Haywood County
Henderson County
Jackson County
McDowell County
Macon County
Mitchell County
Swain County

Transylvania County Yancey County

SR-5001CA Safe Routes to Schools Sidewalk Improvements

SMSA Areas

<u>Area 5720 26.6%</u>	<u> Area 6640 22.8%</u>	<u> Area 3120 16.4%</u>
Currituck County	Durham County	Davidson County
	Orange County	Forsyth County
<u>Area 9200 20.7%</u>	Wake County	Guilford County
Brunswick County		Randolph County
New Hanover County	<u> Area 1300 16.2%</u>	Stokes County
	Alamance County	Yadkin County

Area 2560 24.2% Cumberland County

Area 1520 18.3%
Gaston County
Mecklenburg County
Pitt County

Goals for Female

Participation in Each Trade

(Statewide) 6.9%

SR-5001CA Safe Routes to Schools Sidewalk Improvements

STANDARD SPECIAL PROVISION

REOUIRED CONTRACT PROVISIONS FEDERAL - AID CONSTRUCTION CONTRACTS

FHWA - 1273 Electronic Version - May 1, 2012

Z-8

I. General

II. Nondiscrimination

III. Nonsegregated Facilities

IV. Davis-Bacon and Related Act Provisions

V. Contract Work Hours and Safety Standards Act Provisions

VI. Subletting or Assigning the Contract

VII. Safety: Accident Prevention

VIII. False Statements Concerning Highway Projects

IX. Implementation of Clean Air Act and Federal Water Pollution Control Act

X. Compliance with Governmentwide Suspension and Debarment Requirements

XI. Certification Regarding Use of Contract Funds for Lobbying

ATTACHMENTS

A. Employment and Materials Preference for Appalachian Development Highway System or Appalachian Local Access Road Contracts (included in Appalachian contracts only)

I. GENERAL

 Form FHWA-1273 must be physically incorporated in each construction contract funded under Title 23 (excluding emergency contracts solely intended for debris removal). The contractor (or subcontractor) must insert this form in each subcontract and further require its inclusion in all lower tier subcontracts (excluding purchase orders, rental agreements and other agreements for supplies or services).

The applicable requirements of Form FHWA-1273 are incorporated by reference for work done under any purchase order, rental agreement or agreement for other services. The prime contractor shall be responsible for compliance by any subcontractor, lower-tier subcontractor or service provider.

Form FHWA-1273 must be included in all Federal-aid design-build contracts, in all subcontracts and in lower tier subcontracts (excluding subcontracts for design services, purchase orders, rental agreements and other agreements for supplies or services). The design-builder shall be responsible for compliance by any subcontractor, lower-tier subcontractor or service provider.

Contracting agencies may reference Form FHWA-1273 in bid proposal or request for proposal documents, however, the Form FHWA-1273 must be physically incorporated (not referenced) in all contracts, subcontracts and lower-tier subcontracts (excluding purchase orders, rental agreements and other agreements for supplies or services related to a construction contract).

- Subject to the applicability criteria noted in the following sections, these contract provisions shall apply to all work performed on the contract by the contractor's own organization and with the assistance of workers under the contractor's immediate superintendence and to all work performed on the contract by piecework, station work, or by subcontract.
- 3. A breach of any of the stipulations contained in these Required Contract Provisions may be sufficient grounds for withholding of progress payments, withholding of final payment, termination of the contract, suspension / debarment or any other action determined to be appropriate by the contracting agency and FHWA.
- 4. Selection of Labor: During the performance of this contract, the contractor shall not use convict labor for any purpose within the limits of a construction project on a Federal-aid highway unless it is labor performed by convicts who are on parole, supervised release, or probation. The term Federal-aid highway does not include roadways functionally classified as local roads or rural minor collectors.

II. NONDISCRIMINATION

The provisions of this section related to 23 CFR Part 230 are applicable to all Federal-aid construction contracts and to all related construction subcontracts of \$10,000 or more. The provisions of 23 CFR Part 230 are not applicable to material supply, engineering, or architectural service contracts.

In addition, the contractor and all subcontractors must comply with the following policies: Executive Order 11246, 41 CFR 60, 29 CFR 1625-1627, Title 23 USC Section 140, the Rehabilitation Act of 1973, as amended (29 USC 794), Title VI of the Civil Rights Act of 1964, as amended, and related regulations including 49 CFR Parts 21, 26 and 27; and 23 CFR Parts 200, 230, and 633.

The contractor and all subcontractors must comply with: the requirements of the Equal Opportunity Clause in 41 CFR 60-1.4(b) and, for all construction contracts exceeding \$10,000, the Standard Federal Equal Employment Opportunity Construction Contract Specifications in 41 CFR 60-4.3.

Note: The U.S. Department of Labor has exclusive authority to determine compliance with Executive Order 11246 and the policies of the Secretary of Labor including 41 CFR 60, and 29 CFR 1625-1627. The contracting agency and the FHWA have the authority and the responsibility to ensure compliance with Title 23 USC Section 140, the Rehabilitation Act of 1973, as amended (29 USC 794), and Title VI of the Civil Rights Act of 1964, as amended, and related regulations including 49 CFR Parts 21, 26 and 27; and 23 CFR Parts 200, 230, and 633.

The following provision is adopted from 23 CFR 230, Appendix A, with appropriate revisions to conform to the U.S. Department of Labor (US DOL) and FHWA requirements.

Equal Employment Opportunity: Equal employment opportunity (EEO) requirements not to discriminate and to take affirmative action to
assure equal opportunity as set forth under laws, executive orders, rules, regulations (28 CFR 35, 29 CFR 1630, 29 CFR 1625-1627,
41 CFR 60 and 49 CFR 27) and orders of the Secretary of Labor as modified by the provisions prescribed herein, and imposed pursuant to
23 U.S.C. 140 shall constitute the EEO and specific affirmative action standards for the contractor's project activities under this contract.
The provisions of the Americans with Disabilities Act of 1990 (42 U.S.C. 12101 et seq.) set forth under 28 CFR 35 and 29 CFR 1630 are

SR-5001CA Safe Routes to Schools

Sidewalk Improvements

incorporated by reference in this contract. In the execution of this contract, the contractor agrees to comply with the following minimum specific requirement activities of EEO:

- a. The contractor will work with the contracting agency and the Federal Government to ensure that it has made every good faith effort to provide equal opportunity with respect to all of its terms and conditions of employment and in their review of activities under the contract.
- b. The contractor will accept as its operating policy the following statement: "It is the policy of this Company to assure that applicants are employed, and that employees are treated during employment, without regard to their race, religion, sex, color, national origin, age or disability. Such action shall include: employment, upgrading, demotion, or transfer; recruitment or recruitment advertising; layoff or termination; rates of pay or other forms of compensation; and selection for training, including apprenticeship, pre-apprenticeship, and/or on-the-job training."
- 2. **EEO Officer:** The contractor will designate and make known to the contracting officers an EEO Officer who will have the responsibility for and must be capable of effectively administering and promoting an active EEO program and who must be assigned adequate authority and responsibility to do so.
- 3. Dissemination of Policy: All members of the contractor's staff who are authorized to hire, supervise, promote, and discharge employees, or who recommend such action, or who are substantially involved in such action, will be made fully cognizant of, and will implement, the contractor's EEO policy and contractual responsibilities to provide EEO in each grade and classification of employment. To ensure that the above agreement will be met, the following actions will be taken as a minimum:
 - a. Periodic meetings of supervisory and personnel office employees will be conducted before the start of work and then not less often than once every six months, at which time the contractor's EEO policy and its implementation will be reviewed and explained. The meetings will be conducted by the EEO Officer.
 - b. All new supervisory or personnel office employees will be given a thorough indoctrination by the EEO Officer, covering all major aspects of the contractor's EEO obligations within thirty days following their reporting for duty with the contractor.
 - c. All personnel who are engaged in direct recruitment for the project will be instructed by the EEO Officer in the contractor's procedures for locating and hiring minorities and women.
 - d. Notices and posters setting forth the contractor's EEO policy will be placed in areas readily accessible to employees, applicants for employment and potential employees.
 - e. The contractor's EEO policy and the procedures to implement such policy will be brought to the attention of employees by means of meetings, employee handbooks, or other appropriate means.
- 4. Recruitment: When advertising for employees, the contractor will include in all advertisements for employees the notation: "An Equal Opportunity Employer." All such advertisements will be placed in publications having a large circulation among minorities and women in the area from which the project work force would normally be derived.
 - a. The contractor will, unless precluded by a valid bargaining agreement, conduct systematic and direct recruitment through public and private employee referral sources likely to yield qualified minorities and women. To meet this requirement, the contractor will identify sources of potential minority group employees, and establish with such identified sources procedures whereby minority and women applicants may be referred to the contractor for employment consideration.
 - b. In the event the contractor has a valid bargaining agreement providing for exclusive hiring hall referrals, the contractor is expected to observe the provisions of that agreement to the extent that the system meets the contractor's compliance with EEO contract provisions. Where implementation of such an agreement has the effect of discriminating against minorities or women, or obligates the contractor to do the same, such implementation violates Federal nondiscrimination provisions.
 - c. The contractor will encourage its present employees to refer minorities and women as applicants for employment. Information and procedures with regard to referring such applicants will be discussed with employees.
- 5. **Personnel Actions:** Wages, working conditions, and employee benefits shall be established and administered, and personnel actions of every type, including hiring, upgrading, promotion, transfer, demotion, layoff, and termination, shall be taken without regard to race, color, religion, sex, national origin, age or disability. The following procedures shall be followed:
 - a. The contractor will conduct periodic inspections of project sites to insure that working conditions and employee facilities do not indicate discriminatory treatment of project site personnel.
 - b. The contractor will periodically evaluate the spread of wages paid within each classification to determine any evidence of discriminatory wage practices.
 - c. The contractor will periodically review selected personnel actions in depth to determine whether there is evidence of discrimination. Where evidence is found, the contractor will promptly take corrective action. If the review indicates that the discrimination may extend beyond the actions reviewed, such corrective action shall include all affected persons.
 - d. The contractor will promptly investigate all complaints of alleged discrimination made to the contractor in connection with its obligations under this contract, will attempt to resolve such complaints, and will take appropriate corrective action within a reasonable time. If the investigation indicates that the discrimination may affect persons other than the complainant, such corrective action shall include such other persons. Upon completion of each investigation, the contractor will inform every complainant of all of their avenues of appeal.

6. **Training and Promotion:**

- a. The contractor will assist in locating, qualifying, and increasing the skills of minorities and women who are applicants for employment or current employees. Such efforts should be aimed at developing full journey level status employees in the type of trade or job classification involved.
- b. Consistent with the contractor's work force requirements and as permissible under Federal and State regulations, the contractor shall make full use of training programs, i.e., apprenticeship, and on-the-job training programs for the geographical area of contract performance. In the event a special provision for training is provided under this contract, this subparagraph will be superseded as indicated in the special provision. The contracting agency may reserve training positions for persons who receive welfare assistance in accordance with 23 U.S.C. 140(a).
- c The contractor will advise employees and applicants for employment of available training programs and entrance requirements for each.
- d. The contractor will periodically review the training and promotion potential of employees who are minorities and women and will encourage eligible employees to apply for such training and promotion.

SR-5001CA Safe Routes to Schools

Sidewalk Improvements

- 7. **Pitts:** If the contractor relies in whole or in part upon unions as a source of employees, the contractor will use good faith efforts to obtain the cooperation of such unions to increase opportunities for minorities and women. Actions by the contractor, either directly or through a contractor's association acting as agent, will include the procedures set forth below:
 - a. The contractor will use good faith efforts to develop, in cooperation with the unions, joint training programs aimed toward qualifying more minorities and women for membership in the unions and increasing the skills of minorities and women so that they may qualify for higher paying employment.
 - b. The contractor will use good faith efforts to incorporate an EEO clause into each union agreement to the end that such union will be contractually bound to refer applicants without regard to their race, color, religion, sex, national origin, age or disability.
 - c. The contractor is to obtain information as to the referral practices and policies of the labor union except that to the extent such information is within the exclusive possession of the labor union and such labor union refuses to furnish such information to the contractor, the contractor shall so certify to the contracting agency and shall set forth what efforts have been made to obtain such information.
 - d. In the event the union is unable to provide the contractor with a reasonable flow of referrals within the time limit set forth in the collective bargaining agreement, the contractor will, through independent recruitment efforts, fill the employment vacancies without regard to race, color, religion, sex, national origin, age or disability; making full efforts to obtain qualified and/or qualifiable minorities and women. The failure of a union to provide sufficient referrals (even though it is obligated to provide exclusive referrals under the terms of a collective bargaining agreement) does not relieve the contractor from the requirements of this paragraph. In the event the union referral practice prevents the contractor from meeting the obligations pursuant to Executive Order 11246, as amended, and these special provisions, such contractor shall immediately notify the contracting agency.
- Reasonable Accommodation for Applicants / Employees with Disabilities: The contractor must be familiar with the requirements for and
 comply with the Americans with Disabilities Act and all rules and regulations established there under. Employers must provide reasonable
 accommodation in all employment activities unless to do so would cause an undue hardship.
- 9. Selection of Subcontractors, Procurement of Materials and Leasing of Equipment: The contractor shall not discriminate on the grounds of race, color, religion, sex, national origin, age or disability in the selection and retention of subcontractors, including procurement of materials and leases of equipment. The contractor shall take all necessary and reasonable steps to ensure nondiscrimination in the administration of this contract.
 - a. The contractor shall notify all potential subcontractors and suppliers and lessors of their EEO obligations under this contract.
 - b. The contractor will use good faith efforts to ensure subcontractor compliance with their EEO obligations.

10. Assurance Required by 49 CFR 26.13(b):

- a. The requirements of 49 CFR Part 26 and the State DOT's U.S. DOT-approved DBE program are incorporated by reference.
- b. The contractor or subcontractor shall not discriminate on the basis of race, color, national origin, or sex in the performance of this contract. The contractor shall carry out applicable requirements of 49 CFR Part 26 in the award and administration of DOT-assisted contracts. Failure by the contractor to carry out these requirements is a material breach of this contract, which may result in the termination of this contract or such other remedy as the contracting agency deems appropriate.
- 11. **Records and Reports:** The contractor shall keep such records as necessary to document compliance with the EEO requirements. Such records shall be retained for a period of three years following the date of the final payment to the contractor for all contract work and shall be available at reasonable times and places for inspection by authorized representatives of the contracting agency and the FHWA.
 - a. The records kept by the contractor shall document the following:
 - The number and work hours of minority and non-minority group members and women employed in each work classification on the project;
 - (2) The progress and efforts being made in cooperation with unions, when applicable, to increase employment opportunities for minorities and women; and
 - (3) The progress and efforts being made in locating, hiring, training, qualifying, and upgrading minorities and women;
 - b. The contractors and subcontractors will submit an annual report to the contracting agency each July for the duration of the project, indicating the number of minority, women, and non-minority group employees currently engaged in each work classification required by the contract work. This information is to be reported on Form FHWA-1391. The staffing data should represent the project work force on board in all or any part of the last payroll period preceding the end of July. If on-the-job training is being required by special provision, the contractor will be required to collect and report training data. The employment data should reflect the work force on board during all or any part of the last payroll period preceding the end of July.

III. NONSEGREGATED FACILITIES

This provision is applicable to all Federal-aid construction contracts and to all related construction subcontracts of \$10,000 or more.

The contractor must ensure that facilities provided for employees are provided in such a manner that segregation on the basis of race, color, religion, sex, or national origin cannot result. The contractor may neither require such segregated use by written or oral policies nor tolerate such use by employee custom. The contractor's obligation extends further to ensure that its employees are not assigned to perform their services at any location, under the contractor's control, where the facilities are segregated. The term "facilities" includes waiting rooms, work areas, restaurants and other eating areas, time clocks, restrooms, washrooms, locker rooms, and other storage or dressing areas, parking lots, drinking fountains, recreation or entertainment areas, transportation, and housing provided for employees. The contractor shall provide separate or single-user restrooms and necessary dressing or sleeping areas to assure privacy between sexes.

IV. DAVIS-BACON AND RELATED ACT PROVISIONS

This section is applicable to all Federal-aid construction projects exceeding \$2,000 and to all related subcontracts and lower-tier subcontracts (regardless of subcontract size). The requirements apply to all projects located within the right-of-way of a roadway that is functionally classified as Federal-aid highway. This excludes roadways functionally classified as local roads or rural minor collectors, which are exempt. Contracting agencies may elect to apply these requirements to other projects.

The following provisions are from the U.S. Department of Labor regulations in 29 CFR 5.5 "Contract provisions and related matters" with minor revisions to conform to the FHWA-1273 format and FHWA program requirements.

1. Minimum wages

a. All laborers and mechanics employed or working upon the site of the work, will be paid unconditionally and not less often than once a week, and without subsequent deduction or rebate on any account (except such payroll deductions as are permitted by regulations issued by the Secretary of Labor under the Copeland Act (29 CFR part 3)), the full amount of wages and bona fide fringe benefits (or cash equivalents

SR-5001CA Safe Routes to Schools

Sidewalk Improvements

thereof) due at time of payment computed at rates not less than those contained in the wage determination of the Secretary of Labor which is attached hereto and made a part hereof, regardless of any contractual relationship which may be alleged to exist between the contractor and such laborers and mechanics.

Contributions made or costs reasonably anticipated for bona fide fringe benefits under section 1(b)(2) of the Davis-Bacon Act on behalf of laborers or mechanics are considered wages paid to such laborers or mechanics, subject to the provisions of paragraph 1.d. of this section; also, regular contributions made or costs incurred for more than a weekly period (but not less often than quarterly) under plans, funds, or programs which cover the particular weekly period, are deemed to be constructively made or incurred during such weekly period. Such laborers and mechanics shall be paid the appropriate wage rate and fringe benefits on the wage determination for the classification of work actually performed, without regard to skill, except as provided in 29 CFR 5.5(a)(4). Laborers or mechanics performing work in more than one classification may be compensated at the rate specified for each classification for the time actually worked therein: Provided, That the employer's payroll records accurately set forth the time spent in each classification in which work is performed. The wage determination (including any additional classification and wage rates conformed under paragraph 1.b. of this section) and the Davis-Bacon poster (WH–1321) shall be posted at all times by the contractor and its subcontractors at the site of the work in a prominent and accessible place where it can be easily seen by the workers.

- b. (1) The contracting officer shall require that any class of laborers or mechanics, including helpers, which is not listed in the wage determination and which is to be employed under the contract shall be classified in conformance with the wage determination. The contracting officer shall approve an additional classification and wage rate and fringe benefits therefore only when the following criteria have been met:
 - (i) The work to be performed by the classification requested is not performed by a classification in the wage determination; and
 - (ii) The classification is utilized in the area by the construction industry; and
 - (iii) The proposed wage rate, including any bona fide fringe benefits, bears a reasonable relationship to the wage rates contained in the wage determination.
 - (2) If the contractor and the laborers and mechanics to be employed in the classification (if known), or their representatives, and the contracting officer agree on the classification and wage rate (including the amount designated for fringe benefits where appropriate), a report of the action taken shall be sent by the contracting officer to the Administrator of the Wage and Hour Division, Employment Standards Administration, U.S. Department of Labor, Washington, DC 20210. The Administrator, or an authorized representative, will approve, modify, or disapprove every additional classification action within 30 days of receipt and so advise the contracting officer or will notify the contracting officer within the 30-day period that additional time is necessary.
 - (3) In the event the contractor, the laborers or mechanics to be employed in the classification or their representatives, and the contracting officer do not agree on the proposed classification and wage rate (including the amount designated for fringe benefits, where appropriate), the contracting officer shall refer the questions, including the views of all interested parties and the recommendation of the contracting officer, to the Wage and Hour Administrator for determination. The Wage and Hour Administrator, or an authorized representative, will issue a determination within 30 days of receipt and so advise the contracting officer or will notify the contracting officer within the 30-day period that additional time is necessary.
 - (4) The wage rate (including fringe benefits where appropriate) determined pursuant to paragraphs 1.b.(2) or 1.b.(3) of this section, shall be paid to all workers performing work in the classification under this contract from the first day on which work is performed in the classification.
- c. Whenever the minimum wage rate prescribed in the contract for a class of laborers or mechanics includes a fringe benefit which is not expressed as an hourly rate, the contractor shall either pay the benefit as stated in the wage determination or shall pay another bona fide fringe benefit or an hourly cash equivalent thereof.
- d. If the contractor does not make payments to a trustee or other third person, the contractor may consider as part of the wages of any laborer or mechanic the amount of any costs reasonably anticipated in providing bona fide fringe benefits under a plan or program, Provided, That the Secretary of Labor has found, upon the written request of the contractor, that the applicable standards of the Davis-Bacon Act have been met. The Secretary of Labor may require the contractor to set aside in a separate account assets for the meeting of obligations under the plan or program.
- 2. Withholding. The contracting agency shall upon its own action or upon written request of an authorized representative of the Department of Labor, withhold or cause to be withheld from the contractor under this contract, or any other Federal contract with the same prime contractor, or any other federally-assisted contract subject to Davis-Bacon prevailing wage requirements, which is held by the same prime contractor, so much of the accrued payments or advances as may be considered necessary to pay laborers and mechanics, including apprentices, trainees, and helpers, employed by the contractor or any subcontractor the full amount of wages required by the contract. In the event of failure to pay any laborer or mechanic, including any apprentice, trainee, or helper, employed or working on the site of the work, all or part of the wages required by the contract, the contracting agency may, after written notice to the contractor, take such action as may be necessary to cause the suspension of any further payment, advance, or guarantee of funds until such violations have ceased.

3. Payrolls and basic records

- a. Payrolls and basic records relating thereto shall be maintained by the contractor during the course of the work and preserved for a period of three years thereafter for all laborers and mechanics working at the site of the work. Such records shall contain the name, address, and social security number of each such worker, his or her correct classification, hourly rates of wages paid (including rates of contributions or costs anticipated for bona fide fringe benefits or cash equivalents thereof of the types described in section 1(b)(2)(B) of the Davis-Bacon Act), daily and weekly number of hours worked, deductions made and actual wages paid. Whenever the Secretary of Labor has found under 29 CFR 5.5(a)(1)(iv) that the wages of any laborer or mechanic include the amount of any costs reasonably anticipated in providing benefits under a plan or program described in section 1(b)(2)(B) of the Davis-Bacon Act, the contractor shall maintain records which show that the commitment to provide such benefits is enforceable, that the plan or program is financially responsible, and that the plan or program has been communicated in writing to the laborers or mechanics affected, and records which show the costs anticipated or the actual cost incurred in providing such benefits. Contractors employing apprentices or trainees under approved programs shall maintain written evidence of the registration of apprenticeship programs and certification of trainee programs, the registration of the apprentices and trainees, and the ratios and wage rates prescribed in the applicable programs.
- b. (1) The contractor shall submit weekly for each week in which any contract work is performed a copy of all payrolls to the contracting agency. The payrolls submitted shall set out accurately and completely all of the information required to be maintained under 29 CFR 5.5(a)(3)(i), except that full social security numbers and home addresses shall not be included on weekly transmittals. Instead the payrolls shall only need to include an individually identifying number for each employee (e.g., the last four digits of the employee's

SR-5001CA Safe Routes to Schools

Sidewalk Improvements

social security number). The required weekly payroll information may be submitted in any form desired. Optional Form WH–347 is available for this purpose from the Wage and Hour Division Web site at http://www.dol.gov/esa/whd/forms/ wh347instr.htm or its successor site. The prime contractor is responsible for the submission of copies of payrolls by all subcontractors. Contractors and subcontractors shall maintain the full social security number and current address of each covered worker, and shall provide them upon request to the contracting agency for transmission to the State DOT, the FHWA or the Wage and Hour Division of the Department of Labor for purposes of an investigation or audit of compliance with prevailing wage requirements. It is not a violation of this section for a prime contractor to require a subcontractor to provide addresses and social security numbers to the prime contractor for its own records, without weekly submission to the contracting agency.

- (2) Each payroll submitted shall be accompanied by a "Statement of Compliance," signed by the contractor or subcontractor or his or her agent who pays or supervises the payment of the persons employed under the contract and shall certify the following:
 - (i) That the payroll for the payroll period contains the information required to be provided under §5.5 (a)(3)(ii) of Regulations, 29 CFR part 5, the appropriate information is being maintained under §5.5 (a)(3)(i) of Regulations, 29 CFR part 5, and that such information is correct and complete;
 - (ii) That each laborer or mechanic (including each helper, apprentice, and trainee) employed on the contract during the payroll period has been paid the full weekly wages earned, without rebate, either directly or indirectly, and that no deductions have been made either directly or indirectly from the full wages earned, other than permissible deductions as set forth in Regulations, 29 CFR part 3;
 - (iii) That each laborer or mechanic has been paid not less than the applicable wage rates and fringe benefits or cash equivalents for the classification of work performed, as specified in the applicable wage determination incorporated into the contract.
- (3) The weekly submission of a properly executed certification set forth on the reverse side of Optional Form WH–347 shall satisfy the requirement for submission of the "Statement of Compliance" required by paragraph 3.b.(2) of this section.
- (4) The falsification of any of the above certifications may subject the contractor or subcontractor to civil or criminal prosecution under section 1001 of title 18 and section 231 of title 31 of the United States Code.
- c. The contractor or subcontractor shall make the records required under paragraph 3.a. of this section available for inspection, copying, or transcription by authorized representatives of the contracting agency, the State DOT, the FHWA, or the Department of Labor, and shall permit such representatives to interview employees during working hours on the job. If the contractor or subcontractor fails to submit the required records or to make them available, the FHWA may, after written notice to the contractor, the contracting agency or the State DOT, take such action as may be necessary to cause the suspension of any further payment, advance, or guarantee of funds. Furthermore, failure to submit the required records upon request or to make such records available may be grounds for debarment action pursuant to 29 CFR 5.12.

4. Apprentices and trainees

a. Apprentices (programs of the USDOL). Apprentices will be permitted to work at less than the predetermined rate for the work they performed when they are employed pursuant to and individually registered in a bona fide apprenticeship program registered with the U.S. Department of Labor, Employment and Training Administration, Office of Apprenticeship Training, Employer and Labor Services, or with a State Apprenticeship Agency recognized by the Office, or if a person is employed in his or her first 90 days of probationary employment as an apprentice in such an apprenticeship program, who is not individually registered in the program, but who has been certified by the Office of Apprenticeship Training, Employer and Labor Services or a State Apprenticeship Agency (where appropriate) to be eligible for probationary employment as an apprentice.

The allowable ratio of apprentices to journeymen on the job site in any craft classification shall not be greater than the ratio permitted to the contractor as to the entire work force under the registered program. Any worker listed on a payroll at an apprentice wage rate, who is not registered or otherwise employed as stated above, shall be paid not less than the applicable wage rate on the wage determination for the classification of work actually performed. In addition, any apprentice performing work on the job site in excess of the ratio permitted under the registered program shall be paid not less than the applicable wage rate on the wage determination for the work actually performed. Where a contractor is performing construction on a project in a locality other than that in which its program is registered, the ratios and wage rates (expressed in percentages of the journeyman's hourly rate) specified in the contractor's or subcontractor's registered program shall be observed

Every apprentice must be paid at not less than the rate specified in the registered program for the apprentice's level of progress, expressed as a percentage of the journeymen hourly rate specified in the applicable wage determination. Apprentices shall be paid fringe benefits in accordance with the provisions of the apprenticeship program. If the apprenticeship program does not specify fringe benefits, apprentices must be paid the full amount of fringe benefits listed on the wage determination for the applicable classification. If the Administrator determines that a different practice prevails for the applicable apprentice classification, fringes shall be paid in accordance with that determination.

In the event the Office of Apprenticeship Training, Employer and Labor Services, or a State Apprenticeship Agency recognized by the Office, withdraws approval of an apprenticeship program, the contractor will no longer be permitted to utilize apprentices at less than the applicable predetermined rate for the work performed until an acceptable program is approved.

b. Trainees (programs of the USDOL). Except as provided in 29 CFR 5.16, trainees will not be permitted to work at less than the predetermined rate for the work performed unless they are employed pursuant to and individually registered in a program which has received prior approval, evidenced by formal certification by the U.S. Department of Labor, Employment and Training Administration.

The ratio of trainees to journeymen on the job site shall not be greater than permitted under the plan approved by the Employment and Training Administration.

Every trainee must be paid at not less than the rate specified in the approved program for the trainee's level of progress, expressed as a percentage of the journeyman hourly rate specified in the applicable wage determination. Trainees shall be paid fringe benefits in accordance with the provisions of the trainee program. If the trainee program does not mention fringe benefits, trainees shall be paid the full amount of fringe benefits listed on the wage determination unless the Administrator of the Wage and Hour Division determines that there is an apprenticeship program associated with the corresponding journeyman wage rate on the wage determination which provides for less than full fringe benefits for apprentices. Any employee listed on the payroll at a trainee rate who is not registered and participating in a training plan approved by the Employment and Training Administration shall be paid not less than the applicable wage rate on the wage determination for the classification of work actually performed. In addition, any trainee performing work on the job site in excess of the ratio permitted under the registered program shall be paid not less than the applicable wage rate on the work actually performed.

In the event the Employment and Training Administration withdraws approval of a training program, the contractor will no longer be

SR-5001CA Safe Routes to Schools

Sidewalk Improvements

permitted to utilize trainees at less than the applicable predetermined rate for the work performed until an acceptable program is approved.

- c. Equal employment opportunity. The utilization of apprentices, trainees and journeymen under this part shall be in conformity with the equal employment opportunity requirements of Executive Order 11246, as amended, and 29 CFR part 30.
- d. Apprentices and Trainees (programs of the U.S. DOT). Apprentices and trainees working under apprenticeship and skill training programs which have been certified by the Secretary of Transportation as promoting EEO in connection with Federal-aid highway construction programs are not subject to the requirements of paragraph 4 of this Section IV. The straight time hourly wage rates for apprentices and trainees under such programs will be established by the particular programs. The ratio of apprentices and trainees to journeymen shall not be greater than permitted by the terms of the particular program.
- Compliance with Copeland Act requirements. The contractor shall comply with the requirements of 29 CFR part 3, which are incorporated by
 reference in this contract
- Subcontracts. The contractor or subcontractor shall insert Form FHWA-1273 in any subcontracts and also require the subcontractors to include Form FHWA-1273 in any lower tier subcontracts. The prime contractor shall be responsible for the compliance by any subcontractor or lower tier subcontractor with all the contract clauses in 29 CFR 5.5.
- Contract termination: debarment. A breach of the contract clauses in 29 CFR 5.5 may be grounds for termination of the contract, and for debarment as a contractor and a subcontractor as provided in 29 CFR 5.12.
- Compliance with Davis-Bacon and Related Act requirements. All rulings and interpretations of the Davis-Bacon and Related Acts contained in 29 CFR parts 1, 3, and 5 are herein incorporated by reference in this contract.
- 9. Disputes concerning labor standards. Disputes arising out of the labor standards provisions of this contract shall not be subject to the general disputes clause of this contract. Such disputes shall be resolved in accordance with the procedures of the Department of Labor set forth in 29 CFR parts 5, 6, and 7. Disputes within the meaning of this clause include disputes between the contractor (or any of its subcontractors) and the contracting agency, the U.S. Department of Labor, or the employees or their representatives.

10. Certification of eligibility.

- a. By entering into this contract, the contractor certifies that neither it (nor he or she) nor any person or firm who has an interest in the contractor's firm is a person or firm ineligible to be awarded Government contracts by virtue of section 3(a) of the Davis-Bacon Act or 29 CFR 5.12(a)(1).
- b. No part of this contract shall be subcontracted to any person or firm ineligible for award of a Government contract by virtue of section 3(a) of the Davis-Bacon Act or 29 CFR 5.12(a)(1).
- c. The penalty for making false statements is prescribed in the U.S. Criminal Code, $18\,U.S.C.\,1001.$

V. CONTRACT WORK HOURS AND SAFETY STANDARDS ACT

The following clauses apply to any Federal-aid construction contract in an amount in excess of \$100,000 and subject to the overtime provisions of the Contract Work Hours and Safety Standards Act. These clauses shall be inserted in addition to the clauses required by 29 CFR 5.5(a) or 29 CFR 4.6. As used in this paragraph, the terms laborers and mechanics include watchmen and guards.

- Overtime requirements. No contractor or subcontractor contracting for any part of the contract work which may require or involve the
 employment of laborers or mechanics shall require or permit any such laborer or mechanic in any workweek in which he or she is employed on
 such work to work in excess of forty hours in such workweek unless such laborer or mechanic receives compensation at a rate not less than one
 and one-half times the basic rate of pay for all hours worked in excess of forty hours in such workweek.
- 2. Violation; liability for unpaid wages; liquidated damages. In the event of any violation of the clause set forth in paragraph (1.) of this section, the contractor and any subcontractor responsible therefor shall be liable for the unpaid wages. In addition, such contractor and subcontractor shall be liable to the United States (in the case of work done under contract for the District of Columbia or a territory, to such District or to such territory), for liquidated damages. Such liquidated damages shall be computed with respect to each individual laborer or mechanic, including watchmen and guards, employed in violation of the clause set forth in paragraph (1.) of this section, in the sum of \$10 for each calendar day on which such individual was required or permitted to work in excess of the standard workweek of forty hours without payment of the overtime wages required by the clause set forth in paragraph (1.) of this section.
- 3. Withholding for unpaid wages and liquidated damages. The FHWA or the contacting agency shall upon its own action or upon written request of an authorized representative of the Department of Labor withhold or cause to be withheld, from any moneys payable on account of work performed by the contractor or subcontractor under any such contract or any other Federal contract with the same prime contractor, or any other federally-assisted contract subject to the Contract Work Hours and Safety Standards Act, which is held by the same prime contractor, such sums as may be determined to be necessary to satisfy any liabilities of such contractor or subcontractor for unpaid wages and liquidated damages as provided in the clause set forth in paragraph (2.) of this section.
- 4. Subcontracts. The contractor or subcontractor shall insert in any subcontracts the clauses set forth in paragraph (1.) through (4.) of this section and also a clause requiring the subcontractors to include these clauses in any lower tier subcontracts. The prime contractor shall be responsible for compliance by any subcontractor or lower tier subcontractor with the clauses set forth in paragraphs (1.) through (4.) of this section.

VI. SUBLETTING OR ASSIGNING THE CONTRACT

This provision is applicable to all Federal-aid construction contracts on the National Highway System.

- 1. The contractor shall perform with its own organization contract work amounting to not less than 30 percent (or a greater percentage if specified elsewhere in the contract) of the total original contract price, excluding any specialty items designated by the contracting agency. Specialty items may be performed by subcontract and the amount of any such specialty items performed may be deducted from the total original contract price before computing the amount of work required to be performed by the contractor's own organization (23 CFR 635.116).
 - a. The term "perform work with its own organization" refers to workers employed or leased by the prime contractor, and equipment owned or rented by the prime contractor, with or without operators. Such term does not include employees or equipment of a subcontractor or lower tier subcontractor, agents of the prime contractor, or any other assignees. The term may include payments for the costs of hiring leased employees from an employee leasing firm meeting all relevant Federal and State regulatory requirements. Leased employees may only be included in this term if the prime contractor meets all of the following conditions:
 - (1) the prime contractor maintains control over the supervision of the day-to-day activities of the leased employees;
 - (2) the prime contractor remains responsible for the quality of the work of the leased employees;
 - (3) the prime contractor retains all power to accept or exclude individual employees from work on the project; and

SR-5001CA Safe Routes to Schools

Sidewalk Improvements

- (4) the prime contractor remains ultimately responsible for the payment of predetermined minimum wages, the submission of payrolls, statements of compliance and all other Federal regulatory requirements.
- b. "Specialty Items" shall be construed to be limited to work that requires highly specialized knowledge, abilities, or equipment not ordinarily available in the type of contracting organizations qualified and expected to bid or propose on the contract as a whole and in general are to be limited to minor components of the overall contract.
- 2. The contract amount upon which the requirements set forth in paragraph (1) of Section VI is computed includes the cost of material and manufactured products which are to be purchased or produced by the contractor under the contract provisions.
- 3. The contractor shall furnish (a) a competent superintendent or supervisor who is employed by the firm, has full authority to direct performance of the work in accordance with the contract requirements, and is in charge of all construction operations (regardless of who performs the work) and (b) such other of its own organizational resources (supervision, management, and engineering services) as the contracting officer determines is necessary to assure the performance of the contract.
- 4. No portion of the contract shall be sublet, assigned or otherwise disposed of except with the written consent of the contracting officer, or authorized representative, and such consent when given shall not be construed to relieve the contractor of any responsibility for the fulfillment of the contract. Written consent will be given only after the contracting agency has assured that each subcontract is evidenced in writing and that it contains all pertinent provisions and requirements of the prime contract.
- The 30% self-performance requirement of paragraph (1) is not applicable to design-build contracts; however, contracting agencies may establish their own self-performance requirements.

VII. SAFETY: ACCIDENT PREVENTION

This provision is applicable to all Federal-aid construction contracts and to all related subcontracts.

- 1. In the performance of this contract the contractor shall comply with all applicable Federal, State, and local laws governing safety, health, and sanitation (23 CFR 635). The contractor shall provide all safeguards, safety devices and protective equipment and take any other needed actions as it determines, or as the contracting officer may determine, to be reasonably necessary to protect the life and health of employees on the job and the safety of the public and to protect property in connection with the performance of the work covered by the contract.
- 2. It is a condition of this contract, and shall be made a condition of each subcontract, which the contractor enters into pursuant to this contract, that the contractor and any subcontractor shall not permit any employee, in performance of the contract, to work in surroundings or under conditions which are unsanitary, hazardous or dangerous to his/her health or safety, as determined under construction safety and health standards (29 CFR 1926) promulgated by the Secretary of Labor, in accordance with Section 107 of the Contract Work Hours and Safety Standards Act (40 U.S.C. 3704).
- 3. Pursuant to 29 CFR 1926.3, it is a condition of this contract that the Secretary of Labor or authorized representative thereof, shall have right of entry to any site of contract performance to inspect or investigate the matter of compliance with the construction safety and health standards and to carry out the duties of the Secretary under Section 107 of the Contract Work Hours and Safety Standards Act (40 U.S.C.3704).

VIII. FALSE STATEMENTS CONCERNING HIGHWAY PROJECTS

This provision is applicable to all Federal-aid construction contracts and to all related subcontracts.

In order to assure high quality and durable construction in conformity with approved plans and specifications and a high degree of reliability on statements and representations made by engineers, contractors, suppliers, and workers on Federal-aid highway projects, it is essential that all persons concerned with the project perform their functions as carefully, thoroughly, and honestly as possible. Willful falsification, distortion, or misrepresentation with respect to any facts related to the project is a violation of Federal law. To prevent any misunderstanding regarding the seriousness of these and similar acts, Form FHWA-1022 shall be posted on each Federal-aid highway project (23 CFR 635) in one or more places where it is readily available to all persons concerned with the project:

18 U.S.C. 1020 reads as follows:

"Whoever, being an officer, agent, or employee of the United States, or of any State or Territory, or whoever, whether a person, association, firm, or corporation, knowingly makes any false statement, false representation, or false report as to the character, quality, quantity, or cost of the material used or to be used, or the quantity or quality of the work performed or to be performed, or the cost thereof in connection with the submission of plans, maps, specifications, contracts, or costs of construction on any highway or related project submitted for approval to the Secretary of Transportation; or

Whoever knowingly makes any false statement, false representation, false report or false claim with respect to the character, quality, quantity, or cost of any work performed or to be performed, or materials furnished or to be furnished, in connection with the construction of any highway or related project approved by the Secretary of Transportation; or

Whoever knowingly makes any false statement or false representation as to material fact in any statement, certificate, or report submitted pursuant to provisions of the Federal-aid Roads Act approved July 1, 1916, (39 Stat. 355), as amended and supplemented;

Shall be fined under this title or imprisoned not more than 5 years or both."

IX. IMPLEMENTATION OF CLEAN AIR ACT AND FEDERAL WATER POLLUTION CONTROL ACT

This provision is applicable to all Federal-aid construction contracts and to all related subcontracts.

By submission of this bid/proposal or the execution of this contract, or subcontract, as appropriate, the bidder, proposer, Federal-aid construction contractor, or subcontractor, as appropriate, will be deemed to have stipulated as follows:

- That any person who is or will be utilized in the performance of this contract is not prohibited from receiving an award due to a violation of Section 508 of the Clean Water Act or Section 306 of the Clean Air Act.
- 2. That the contractor agrees to include or cause to be included the requirements of paragraph (1) of this Section X in every subcontract, and further agrees to take such action as the contracting agency may direct as a means of enforcing such requirements.

X. CERTIFICATION REGARDING DEBARMENT, SUSPENSION, INELIGIBILITY AND VOLUNTARY EXCLUSION

This provision is applicable to all Federal-aid construction contracts, design-build contracts, subcontracts, lower-tier subcontracts, purchase orders, lease agreements, consultant contracts or any other covered transaction requiring FHWA approval or that is estimated to cost \$25,000 or more – as defined in 2 CFR Parts 180 and 1200.

SR-5001CA Safe Routes to Schools

Sidewalk Improvements

1. Instructions for Certification – First Tier Participants:

- a. By signing and submitting this proposal, the prospective first tier participant is providing the certification set out below.
- b. The inability of a person to provide the certification set out below will not necessarily result in denial of participation in this covered transaction. The prospective first tier participant shall submit an explanation of why it cannot provide the certification set out below. The certification or explanation will be considered in connection with the department or agency's determination whether to enter into this transaction. However, failure of the prospective first tier participant to furnish a certification or an explanation shall disqualify such a person from participation in this transaction.
- c. The certification in this clause is a material representation of fact upon which reliance was placed when the contracting agency determined to enter into this transaction. If it is later determined that the prospective participant knowingly rendered an erroneous certification, in addition to other remedies available to the Federal Government, the contracting agency may terminate this transaction for cause of default.
- d. The prospective first tier participant shall provide immediate written notice to the contracting agency to whom this proposal is submitted if any time the prospective first tier participant learns that its certification was erroneous when submitted or has become erroneous by reason of changed circumstances.
- e. The terms "covered transaction," "debarred," "suspended," "ineligible," "participant," "person," "principal," and "voluntarily excluded," as used in this clause, are defined in 2 CFR Parts 180 and 1200. "First Tier Covered Transactions" refers to any covered transaction between a grantee or subgrantee of Federal funds and a participant (such as the prime or general contract). "Lower Tier Covered Transactions" refers to any covered transaction under a First Tier Covered Transaction (such as subcontracts). "First Tier Participant" refers to the participant who has entered into a covered transaction with a grantee or subgrantee of Federal funds (such as the prime or general contractor). "Lower Tier Participant" refers any participant who has entered into a covered transaction with a First Tier Participant or other Lower Tier Participants (such as subcontractors and suppliers).
- f. The prospective first tier participant agrees by submitting this proposal that, should the proposed covered transaction be entered into, it shall not knowingly enter into any lower tier covered transaction with a person who is debarred, suspended, declared ineligible, or voluntarily excluded from participation in this covered transaction, unless authorized by the department or agency entering into this transaction.
- g. The prospective first tier participant further agrees by submitting this proposal that it will include the clause titled "Certification Regarding Debarment, Suspension, Ineligibility and Voluntary Exclusion-Lower Tier Covered Transactions," provided by the department or contracting agency, entering into this covered transaction, without modification, in all lower tier covered transactions and in all solicitations for lower tier covered transactions exceeding the \$25,000 threshold.
- h. A participant in a covered transaction may rely upon a certification of a prospective participant in a lower tier covered transaction that is not debarred, suspended, ineligible, or voluntarily excluded from the covered transaction, unless it knows that the certification is erroneous. A participant is responsible for ensuring that its principals are not suspended, debarred, or otherwise ineligible to participate in covered transactions. To verify the eligibility of its principals, as well as the eligibility of any lower tier prospective participants, each participant may, but is not required to, check the Excluded Parties List System website (https://www.epls.gov/), which is compiled by the General Services
- Nothing contained in the foregoing shall be construed to require the establishment of a system of records in order to render in good faith the
 certification required by this clause. The knowledge and information of the prospective participant is not required to exceed that which is
 normally possessed by a prudent person in the ordinary course of business dealings.
- j. Except for transactions authorized under paragraph (f) of these instructions, if a participant in a covered transaction knowingly enters into a lower tier covered transaction with a person who is suspended, debarred, ineligible, or voluntarily excluded from participation in this transaction, in addition to other remedies available to the Federal Government, the department or agency may terminate this transaction for cause or default.

2. Certification Regarding Debarment, Suspension, Ineligibility and Voluntary Exclusion - First Tier Participants:

a. The prospective first tier participant certifies to the best of its knowledge and belief, that it and its principals:

- Are not presently debarred, suspended, proposed for debarment, declared ineligible, or voluntarily excluded from participating in covered transactions by any Federal department or agency;
- (2) Have not within a three-year period preceding this proposal been convicted of or had a civil judgment rendered against them for commission of fraud or a criminal offense in connection with obtaining, attempting to obtain, or performing a public (Federal, State or local) transaction or contract under a public transaction; violation of Federal or State antitrust statutes or commission of embezzlement, theft, forgery, bribery, falsification or destruction of records, making false statements, or receiving stolen property;
- (3) Are not presently indicted for or otherwise criminally or civilly charged by a governmental entity (Federal, State or local) with commission of any of the offenses enumerated in paragraph (a)(2) of this certification; and
- (4) Have not within a three-year period preceding this application/proposal had one or more public transactions (Federal, State or local) terminated for cause or default.
- b. Where the prospective participant is unable to certify to any of the statements in this certification, such prospective participant shall attach an explanation to this proposal.

2. Instructions for Certification - Lower Tier Participants:

(Applicable to all subcontracts, purchase orders and other lower tier transactions requiring prior FHWA approval or estimated to cost \$25,000 or more - 2 CFR Parts 180 and 1200)

- a. By signing and submitting this proposal, the prospective lower tier is providing the certification set out below.
- b. The certification in this clause is a material representation of fact upon which reliance was placed when this transaction was entered into. If it is later determined that the prospective lower tier participant knowingly rendered an erroneous certification, in addition to other remedies available to the Federal Government, the department, or agency with which this transaction originated may pursue available remedies, including suspension and/or debarment.
- c. The prospective lower tier participant shall provide immediate written notice to the person to which this proposal is submitted if at any time the prospective lower tier participant learns that its certification was erroneous by reason of changed circumstances.
- d. The terms "covered transaction," "debarred," "suspended," "ineligible," "participant," "person," "principal," and "voluntarily excluded," as used in this clause, are defined in 2 CFR Parts 180 and 1200. You may contact the person to which this proposal is submitted for assistance in obtaining a copy of those regulations. "First Tier Covered Transactions" refers to any covered transaction between a grantee or subgrantee of Federal funds and a participant (such as the prime or general contract). "Lower Tier Covered Transactions" refers to any covered transaction

SR-5001CA Safe Routes to Schools

Sidewalk Improvements

under a First Tier Covered Transaction (such as subcontracts). "First Tier Participant" refers to the participant who has entered into a covered transaction with a grantee or subgrantee of Federal funds (such as the prime or general contractor). "Lower Tier Participant" refers any participant who has entered into a covered transaction with a First Tier Participant or other Lower Tier Participants (such as subcontractors and suppliers).

- e. The prospective lower tier participant agrees by submitting this proposal that, should the proposed covered transaction be entered into, it shall not knowingly enter into any lower tier covered transaction with a person who is debarred, suspended, declared ineligible, or voluntarily excluded from participation in this covered transaction, unless authorized by the department or agency with which this transaction originated.
- f. The prospective lower tier participant further agrees by submitting this proposal that it will include this clause titled "Certification Regarding Debarment, Suspension, Ineligibility and Voluntary Exclusion-Lower Tier Covered Transaction," without modification, in all lower tier covered transactions and in all solicitations for lower tier covered transactions exceeding the \$25,000 threshold.
- g. A participant in a covered transaction may rely upon a certification of a prospective participant in a lower tier covered transaction that is not debarred, suspended, ineligible, or voluntarily excluded from the covered transaction, unless it knows that the certification is erroneous. A participant is responsible for ensuring that its principals are not suspended, debarred, or otherwise ineligible to participate in covered transactions. To verify the eligibility of its principals, as well as the eligibility of any lower tier prospective participants, each participant may, but is not required to, check the Excluded Parties List System website (https://www.epls.gov/), which is compiled by the General Services Administration.
- h. Nothing contained in the foregoing shall be construed to require establishment of a system of records in order to render in good faith the certification required by this clause. The knowledge and information of participant is not required to exceed that which is normally possessed by a prudent person in the ordinary course of business dealings.
- i. Except for transactions authorized under paragraph e of these instructions, if a participant in a covered transaction knowingly enters into a lower tier covered transaction with a person who is suspended, debarred, ineligible, or voluntarily excluded from participation in this transaction, in addition to other remedies available to the Federal Government, the department or agency with which this transaction originated may pursue available remedies, including suspension and/or debarrment.

Certification Regarding Debarment, Suspension, Ineligibility and Voluntary Exclusion--Lower Tier Participants:

- The prospective lower tier participant certifies, by submission of this proposal, that neither it nor its principals is presently debarred, suspended, proposed for debarment, declared ineligible, or voluntarily excluded from participating in covered transactions by any Federal department or agency.
- Where the prospective lower tier participant is unable to certify to any of the statements in this certification, such prospective participant shall attach an explanation to this proposal.

XI. CERTIFICATION REGARDING USE OF CONTRACT FUNDS FOR LOBBYING

This provision is applicable to all Federal-aid construction contracts and to all related subcontracts which exceed \$100,000 (49 CFR 20).

- 1. The prospective participant certifies, by signing and submitting this bid or proposal, to the best of his or her knowledge and belief, that:
 - a. No Federal appropriated funds have been paid or will be paid, by or on behalf of the undersigned, to any person for influencing or attempting to influence an officer or employee of any Federal agency, a Member of Congress, an officer or employee of Congress, or an employee of a Member of Congress in connection with the awarding of any Federal contract, the making of any Federal grant, the making of any Federal loan, the entering into of any cooperative agreement, and the extension, continuation, renewal, amendment, or modification of any Federal contract, grant, loan, or cooperative agreement.
 - b. If any funds other than Federal appropriated funds have been paid or will be paid to any person for influencing or attempting to influence an officer or employee of any Federal agency, a Member of Congress, an officer or employee of Congress, or an employee of a Member of Congress in connection with this Federal contract, grant, loan, or cooperative agreement, the undersigned shall complete and submit Standard Form-LLL, "Disclosure Form to Report Lobbying," in accordance with its instructions.
- 2. This certification is a material representation of fact upon which reliance was placed when this transaction was made or entered into. Submission of this certification is a prerequisite for making or entering into this transaction imposed by 31 U.S.C. 1352. Any person who fails to file the required certification shall be subject to a civil penalty of not less than \$10,000 and not more than \$100,000 for each such failure.
- 3. The prospective participant also agrees by submitting its bid or proposal that the participant shall require that the language of this certification be included in all lower tier subcontracts, which exceed \$100,000 and that all such recipients shall certify and disclose accordingly.

SR-5001CA Safe Routes to Schools Sidewalk Improvements

STANDARD SPECIAL PROVISION

ON-THE-JOB TRAINING

Description

The North Carolina Department of Transportation will administer a custom version of the Federal On-the-Job Training (OJT) Program, commonly referred to as the Alternate OJT Program. All contractors (existing and newcomers) will be automatically placed in the Alternate Program. Standard OJT requirements typically associated with individual projects will no longer be applied at the project level. Instead, these requirements will be applicable on an annual basis for each contractor administered by the OJT Program Manager.

On the Job Training shall meet the requirements of 23 CFR 230.107 (b), 23 USC – Section 140, this provision and the On-the-Job Training Program Manual.

The Alternate OJT Program will allow a contractor to train employees on Federal, State and privately funded projects located in North Carolina. However, priority shall be given to training employees on NCDOT Federal-Aid funded projects.

Minorities and Women

Developing, training and upgrading of minorities and women toward journeyman level status is a primary objective of this special training provision. Accordingly, the Contractor shall make every effort to enroll minority and women as trainees to the extent that such persons are available within a reasonable area of recruitment. This training commitment is not intended, and shall not be used, to discriminate against any applicant for training, whether a member of a minority group or not.

Assigning Training Goals

The Department, through the OJT Program Manager, will assign training goals for a calendar year based on the contractors' past three years' activity and the contractors' anticipated upcoming year's activity with the Department. At the beginning of each year, all contractors eligible will be contacted by the Department to determine the number of trainees that will be assigned for the upcoming calendar year. At that time the Contractor shall enter into an agreement with the Department to provide a self-imposed on-the-job training program for the calendar year. This agreement will include a specific number of annual training goals agreed to by both parties. The number of training assignments may range from 1 to 15 per contractor per calendar year. The Contractor shall sign an agreement to fulfill their annual goal for the year.\

SR-5001CA Safe Routes to Schools Sidewalk Improvements

Training Classifications

The Contractor shall provide on-the-job training aimed at developing full journeyman level workers in the construction craft/operator positions. Preference shall be given to providing training in the following skilled work classifications:

Equipment Operators Office Engineers

Truck Drivers Estimators

Carpenters Iron / Reinforcing Steel Workers

Concrete Finishers Mechanics
Pipe Layers Welders

The Department has established common training classifications and their respective training requirements that may be used by the contractors. However, the classifications established are not all-inclusive. Where the training is oriented toward construction applications, training will be allowed in lower-level management positions such as office engineers and estimators. Contractors shall submit new classifications for specific job functions that their employees are performing. The Department will review and recommend for acceptance to FHWA the new classifications proposed by contractors, if applicable. New classifications shall meet the following requirements:

Proposed training classifications are reasonable and realistic based on the job skill classification needs, and

The number of training hours specified in the training classification is consistent with common practices and provides enough time for the trainee to obtain journeyman level status.

The Contractor may allow trainees to be trained by a subcontractor provided that the Contractor retains primary responsibility for meeting the training and this provision is made applicable to the subcontract. However, only the Contractor will receive credit towards the annual goal for the trainee.

Where feasible, 25 percent of apprentices or trainees in each occupation shall be in their first year of apprenticeship or training. The number of trainees shall be distributed among the work classifications on the basis of the contractor's needs and the availability of journeymen in the various classifications within a reasonable area of recruitment.

No employee shall be employed as a trainee in any classification in which they have successfully completed a training course leading to journeyman level status or in which they have been employed as a journeyman.

SR-5001CA Safe Routes to Schools Sidewalk Improvements

Records and Reports

The Contractor shall maintain enrollment, monthly and completion reports documenting company compliance under these contract documents. These documents and any other information as requested shall be submitted to the OJT Program Manager.

Upon completion and graduation of the program, the Contractor shall provide each trainee with a certification Certificate showing the type and length of training satisfactorily completed.

Trainee Interviews

All trainees enrolled in the program will receive an initial and Trainee/Post graduate interview conducted by the OJT program staff.

Trainee Wages

Contractors shall compensate trainees on a graduating pay scale based upon a percentage of the prevailing minimum journeyman wages (Davis-Bacon Act). Minimum pay shall be as follows:

60 percent	of the journeyman wage for the first half of the training period
75 percent	of the journeyman wage for the third quarter of the training period
90 percent	of the journeyman wage for the last quarter of the training period

In no instance shall a trainee be paid less than the local minimum wage. The Contractor shall adhere to the minimum hourly wage rate that will satisfy both the NC Department of Labor (NCDOL) and the Department.

Achieving or Failing to Meet Training Goals

The Contractor will be credited for each trainee employed by him on the contract work who is currently enrolled or becomes enrolled in an approved program and who receives training for at least 50 percent of the specific program requirement. Trainees will be allowed to be transferred between projects if required by the Contractor's scheduled workload to meet training goals.

If a contractor fails to attain their training assignments for the calendar year, they may be taken off the NCDOT's Bidders List.

Measurement and Payment

No compensation will be made for providing required training in accordance with these contract documents.

SR-5001CA Safe Routes to Schools Sidewalk Improvements

STANDARD SPECIAL PROVISION MINIMUM WAGES GENERAL DECISION NC170103 01/06/2017 NC103

Z-103

Date: January 6, 2017

General Decision Number: NC170103 01/06/2017 NC103

Superseded General Decision Numbers: NC20160103

State: North Carolina

Construction Type: HIGHWAY

COUNTIES:

Brunswick	Greene	Onslow	
Cumberland	Hoke	Pender	
Currituck	Johnston	Pitt	
Edgecombe	Nash	Wake	
Franklin	New Hanover	Wayne	

HIGHWAY CONSTRUCTION PROJECTS (excluding tunnels, building structures in rest area projects & railroad construction; bascule, suspension & spandrel arch bridges designed for commercial navigation, bridges involving marine construction; and other major bridges).

Note: Under Executive Order (EO) 13658, an hourly minimum wage of \$10.20 for calendar year 2017 that applies to all contracts subject to the Davis-Bacon Act for which the contract is awarded (and any solicitation was issued) on or after January 1, 2015. If this contract is covered by the EO, the contractor must pay all workers in any classification listed on this wage determination at least \$10.20 per hour (or the applicable wage rate listed on this wage determination, if it is higher) for all hours spent performing on the contract for calendar year 2017. The EO minimum wage rate will be adjusted annually. Additional information on contractor requirements and worker protections under the EO is available at www.dol.gov/whd/govcontracts.

Modification Number 0

Publication Date 01/06/2017

SUNC2014-005 11/17/2014

	Rates	Fringes
BLASTER	21.04	
CARPENTER	13.72	
CEMENT MASON/CONCRETE FINISHER	14.48	
ELECTRICIAN		
Electrician	17.97	
Telecommunications Technician	16.79	.63
IRONWORKER	16.02	
LABORER		
Asphalt Raker and Spreader	12.46	
Asphalt Screed/Jackman	14.33	

SR-5001CA Safe Routes to Schools

Sidewalk Improvements

	Rates	Fringes
Carpenter Tender	12.88	
Cement Mason/Concrete Finisher Tender	12.54	
Common or General	10.20	
Guardrail/Fence Installer	12.87	
Pipelayer	12.17	
Traffic Signal/Lighting Installer	14.89	
PAINTER		
Bridge	24.57	
POWER EQUIPMENT OPERATORS		
Asphalt Broom Tractor	11.85	
Bulldozer Fine	17.04	
Bulldozer Rough	14.34	
Concrete Grinder/Groover	20.34	2.30
Crane Boom Trucks	20.54	
Crane Other	20.08	
Crane Rough/All-Terrain	20.67	
Drill Operator Rock	14.38	
Drill Operator Structure	21.14	
Excavator Fine	16.60	
Excavator Rough	14.00	
Grader/Blade Fine	18.47	
Grader/Blade Rough	14.62	
Loader 2 Cubic Yards or Less	13.76	
Loader Greater Than 2 Cubic Yards	14.14	
Material Transfer Vehicle (Shuttle Buggy)	15.18	
Mechanic	17.55	
Milling Machine	15.36	
Off-Road Hauler/Water Tanker	11.36	
Oiler/Greaser	13.55	
Pavement Marking Equipment	12.11	
Paver Asphalt	15.59	
Paver Concrete	18.20	
Roller Asphalt Breakdown	12.45	
Roller Asphalt Finish	13.85	
Roller Other	11.36	
Scraper Finish	12.71	
Scraper Rough	11.35	
Slip Form Machine	16.50	
Tack Truck/Distributor Operator	14.52	
TRUCK DRIVER		
GVWR of 26,000 Lbs or Less	11.12	
GVWR of 26,000 Lbs or Greater	12.37	

Welders – Receive rate prescribed for craft performing operation to which welding is incidental.

Note: Executive Order (EO) 13706, Establishing Paid Sick Leave for Federal Contractors applies to all contracts subject to the Davis-Bacon Act for which the contract is awarded (and any solicitation was issued) on or after January 1, 2017. If this contract is covered by the EO, the contractor must

SR-5001CA Safe Routes to Schools

Sidewalk Improvements

provide employees with 1 hour of paid sick leave for every 30 hours they work, up to 56 hours of paid sick leave each year. Employees must be permitted to use paid sick leave for their own illness, injury or other health-related needs, including preventive care; to assist a family member (or person who is like family to the employee) who is ill, injured, or has other health-related needs, including preventive care; or for reasons resulting from, or to assist a family member (or person who is like family to the employee) wo is a victim of, domestic violence, sexual assault, or stalking. Additional information on contractor requirements and worker protections under the EO is available at www.dol.gov/whd/govcontracts.

Unlisted classifications needed for work not included within the scope of the classifications listed may be added after award only as provided in the labor standards contract clauses (29 CFR 5.5(a)(1)(ii)).

The body of each wage determination lists the classification and wage rates that have been found to be prevailing for the cited type(s) of construction in the area covered by the wage determination. The classifications are listed in alphabetical order of "identifiers" that indicate whether the particular rate is a union rate (current union negotiated rate for local), a survey rate (weighted average rate) or a union average rate (weighted union average rate).

Union Rate Identifiers

A four letter classification abbreviation identifier enclosed in dotted lines beginning with characters other than "SU" or "UAVG" denotes that the union classification and rate were prevailing for that classification in the survey. Example: PLUM0198-005 07/01/2014. PLUM is an abbreviation identifier of the union which prevailed in the survey for this classification, which in this example would be Plumbers. 0198 indicates the local union number or district council number where applicable, i.e., Plumbers Local 0198. The next number, 005 in the example, is an internal number used in processing the wage determination. 07/01/2014 is the effective date of the most current negotiated rate, which in this example is July 1, 2014.

Union prevailing wage rates are updated to reflect all rate changes in the collective bargaining agreement (CBA) governing this classification and rate.

Survey Rate Identifiers

Classifications listed under the "SU" identifier indicate that no one rate prevailed for this classification in the survey and the published rate is derived by computing a weighted average rate based on all the rates reported in the survey for that classification. As this weighted average rate includes all rates reported in the survey, it may include both union and non-union rates. Example: SULA2012-007 5/13/2014. SU indicates the rates are survey rates based on a weighted average calculation of rates and are not majority rates. LA indicates the State of Louisiana. 2012 is the year of survey on which these classifications and rates are based. The next number, 007 in the example, is an internal number used in producing the wage determination. 5/13/2014 indicates the survey completion date for the classifications and rates under that identifier. Survey wage rates are not updated and remain in effect until a new survey is conducted.

Union Average Rate Identifiers

Classification(s) listed under the UAVG identifier indicate that no single majority rate prevailed for

SR-5001CA Safe Routes to Schools

Sidewalk Improvements

those classifications; however, 100% of the data reported for the classifications was union data. EXAMPLE: UAVG-OH-0010 08/29/2014. UAVG indicates that the rate is a weighted union average rate. OH indicates the state. The next number, 0010 in the example, is an internal number used in producing the wage determination. 08/29/2014 indicates the survey completion date for the classifications and rates under that identifier.

A UAVG rate will be updated once a year, usually in January of each year, to reflect a weighted average of the current negotiated/CBA rate of the union locals from which the rate is based.

WAGE DETERMINATION APPEALS PROCESS

- 1.) Has there been an initial decision in the matter? This can be:
 - * an existing published wage determination
 - * a survey underlying a wage determination
 - * a Wage and Hour Division letter setting forth a position on a wage determination matter
 - * a conformance (additional classification and rate) ruling

On survey related matters, initial contact, including requests for summaries of surveys, should be with the Wage and Hour Regional Office for the area in which the survey was conducted because those Regional Offices have responsibility for the Davis-Bacon survey program. If the response from this initial contact is not satisfactory, then the process described in 2.) and 3.) should be followed.

With regard to any other matter not yet ripe for the formal process described here, initial contact should be with the Branch of Construction Wage Determinations. Write to:

Branch of Construction Wage Determinations Wage and Hour Division U. S. Department of Labor 200 Constitution Avenue, N.W. Washington, D.C. 20210

2.) If the answer to the question in 1.) is yes, then an interested party (those affected by the action) can request review and reconsideration from the Wage and Hour Administrator (See 29 CFR Part 1.8 and 29 CFR Part 7). Write to:

Wage and Hour Administrator U.S. Department of Labor 200 Constitution Avenue, N.W. Washington, D.C. 20210

The request should be accompanied by a full statement of the interested party's position and by any information (wage payment data, project description, area practice material, etc.) that the requestor considers relevant to the issue.

3.) If the decision of the Administrator is not favorable, an interested party may appeal directly to the Administrative Review Board (formerly the Wage Appeals Board). Write to:

Administrative Review Board U.S. Department of Labor 200 Constitution Avenue, N.W.

January 2017

CITY OF GREENVILLE

SR-5001CA Safe Routes to Schools Sidewalk Improvements

Washington, D.C. 20210

4.) All decisions by the Administrative Review Board are final. END OF GENERAL DECISION

SR-5001CA Safe Routes to Schools Sidewalk Improvements

FORMS AND SIGNATURE SHEETS

SR-5001CA Safe Routes to Schools Sidewalk Improvements

BID FORM (CITY GREENVILLE)

PROJECT IDENTIFICATION: SR-5001CA SAFE ROUTES TO SCHOOLS

SIDEWALK IMPROVEMENTS GREENVILLE, NORTH CAROLINA

THIS BID IS SUBMITTED TO: CITY OF GREENVILLE PUBLIC WORKS

DEPARTMENT

1500 BEATTY STREET

GREENVILLE, NORTH CAROLINA

- The undersigned BIDDER proposes and agrees, if this Bid is accepted, to enter into an
 agreement with OWNER in the form included in the Contract Documents to perform and
 furnish all Work as specified or indicated in the Contract Documents for the Bid Price and
 within the Bid Times indicated in this Bid and in accordance with the other terms and
 conditions of the Contract Documents.
- 2. BIDDER accepts all of the terms and conditions of the Advertisement or Invitation to Bid and Instructions to Bidders, including without limitation those dealing with the disposition of Bid security. This Bid will remain subject to acceptance for ninety days after the day of Bid opening. BIDDER will sign and deliver the required number of counterparts of the Agreement with the Bonds and other documents required by the Bidding Requirements within ten days after the date of the OWNER'S Notice of Award.
- 3. In submitting this Bid, BIDDER represents, as more fully set forth in the Agreement, that:
- a. BIDDER has examined and carefully studied the Bidding Documents, and the following Addenda receipt of all, which is hereby acknowledged: (List Addenda by Addendum Number and Date)

Addendum Number	<u>Date</u>

- b. BIDDER has visited the site and become familiar with and is satisfied as to the general, local, and site conditions that may affect cost, progress, performance and furnishing of Work.
- c. BIDDER is familiar with and is satisfied as to all federal, state and local Laws and Regulations that may affect cost, progress, performance and furnishing of Work.
- d. BIDDER has carefully studied all reports of exploration and tests of subsurface conditions at or contiguous to the site and all drawings of physical conditions in or relating to existing surface or subsurface structures at or contiguous to the site (Except Underground Facilities) which may be available as stated in Article 102-7 of the NCDOT Standard Specifications for

SR-5001CA Safe Routes to Schools Sidewalk Improvements

Roads and

Structures (2012 edition). BIDDER acknowledges that such reports and drawings are not Contract Documents and may not be complete for BIDDER'S purposes. BIDDER acknowledges that OWNER and Engineer do not assume responsibility for the accuracy or completeness of information and data shown or indicated in the Bidding Documents with respect to Underground Facilities at or contiguous to the site. BIDDER has obtained and carefully studied (or assumes responsibility for not having done so) all such additional or supplementary examinations, investigations, explorations, tests studies and data concerning conditions (surface, subsurface and Underground Facilities) at or contiguous to the site or otherwise which may affect cost progress, performance or furnishing of the Work or which relate to any aspect of the means, methods, techniques, sequences and procedures of construction to be employed by BIDDER and safety precautions and programs incident thereto. BIDDER does not consider that any additional examinations, investigations, explorations, tests, studies or data are necessary for the determination of this Bid for performance and furnishing of the Work in accordance with the times, price, and other terms and conditions of the Contract Documents.

- e. BIDDER is aware of the general nature of Work to be performance by Owner and others at the site that relates to Work for which this Bid is submitted as indicated in the Contract Documents.
- f. BIDDER has correlated the information know to BIDDER, information and observations obtained from visits to the site, reports and drawings identified in the Contract Documents and all additional examination, investigation, explorations, tests, studies and data with the Contract Documents.
- g. BIDDER has given ENGINEER written notice of all conflicts, errors, ambiguities or discrepancies that BIDDER has discovered in the Contract Documents and the written resolution thereof by ENGINEER is acceptable to BIDDER, and the Contract Documents are generally sufficient to indicate and convey understanding of all terms and conditions for performing and furnishing the Work for which this Bid is submitted.
- h. This Bid is genuine and not made in the interest of or on behalf of any undisclosed person, firm or corporation and is not submitted in conformity with any agreement or rules of any group, association, organization or corporation; BIDDER has not directly or indirectly induced or solicited any other BIDDER to submit a false or sham Bid; BIDDER has not sought by collusion to obtain for itself any advantages over any other BIDDER or over OWNER.
- 4. BIDDER will complete the Work in accordance with the Contract Documents for the following unit price(s):
 - All specified cash allowances are included in the price(s) set forth.
- 5. BIDDER acknowledges that quantities for unit prices work are not guaranteed and final payment will be based on actual quantities determined as provided in the Contract Documents. BIDDER agrees that the Work will be completed and ready for final payment in accordance

SR-5001CA Safe Routes to Schools

Sidewalk Improvements

with the Contract Documents on or before the dates or number of calendar days indicated in the Agreement.

- 6. BIDDER accepts the provisions of the Agreement as to liquidated damages in the event of failure to complete the Work within the times specified in the Agreement.
- 7. The following documents are attached to and make a condition of this Bid:

Required Bid Security in the form of Bid Bond or Certified Check

8. Terms used in this Bid which are defined in the General Conditions or Instructions will have the meanings indicated in the General Conditions or Instructions.

SUBMITTED	on the	day of		, 201 .		
		oration, Limi	•	ame Partnership, Join	t Venture	Sole
State Contract	or License	No				
BY:						
TITLE: (Owner, Partn	er, or Corp	oorate Preside	ent or Vice-Preside	nt only)		
ADDRESS:						
ATTEST:						
TITLE:					(SEAL)	
	(Corpora	te Secretary o	or Assistant Secreta	ry Only)		

SR-5001CA SAFE ROUTES TO SCHOOLS SIDEWALK IMPROVEMENTS BID SHEET CITY OF GREENVILLE, NORTH CAROLINA

1500 BEATTY STREET, GREENVILLE, NC 27834

BID OPENING: August 7, 2018

	BASE BID – MEMORIAL DRIVE, NORRIS ST & SKINNER ST, and E. FIFTH ST.						
Line	Sec						
Item	No	Pay Item	Quantity	Unit	Price	Amount	
1	800	Mobilization	1	LS			
2	801	Construction Surveying	1	LS			
3	226	Grading	1	LS			
4	226	Undercut Excavation	100	CY			
5	250	Removal of Concrete Pavement	200	SY			
6	250	Removal of Concrete Curb and Gutter	1080	LF			
7	250	Removal of Asphalt Pavement	580	SY			
8	265	Select Granular Material	100	CY			
9	520	Aggregate Base Course	161	TON			
10	610	Asphalt Concrete Surface Course, Type S9.5B	48	TON			
11	846	2'-6" Concrete Curb & Gutter	412	LF			
12	848	4" Concrete Sidewalk	1685	SY			
13	SP	6" Concrete Driveway Apron	325	SY			
14	848	Concrete Curb Ramp (NCDOT)	13	EA			
15	1105	Temporary Traffic Control	1	LS			
16	1660	Seeding & Mulching	1.5	ACR			
17	1660	Mowing	1.5	ACR			
18	SP	Concrete Washout Structure	3	EA			

	BAS	E BID – MEMORIAL DRIVE, NORRIS	ST & SKIN	NER S	T, and E. FII	FTH ST.
Line Item	Sec No	Pay Item	Quantity	Unit	Price	Amount
19	846	2'-0" Concrete Curb & Gutter	670	LF		
20	840	Masonry Drainage Structures	3	EA		
21	840	Frame with Grate and Hood, STD 840.03	3	EA		
22	859	Convert Existing Catch Basin to Junction Box with MH	1	EA		
23	310	18" RC Pipe Culverts, Class III	40	LF		
24	SP	18" Flared End Section	1	EA		
25	340	Pipe Removal	28	LF		
26	SP	#57 Stone	20	TON		
27	848	Concrete Multi-Use Path Curb Ramp	1	EA		
28	876	Rip Rap, Class B	675	TON		
29	SP	Preformed Scour Hole with Level Spreader Aprons	1	EA		
30	1605	Temporary Silt Fence	300	LF		
31	SP	Permanent Soil Reinforcement Mat	370	SY		
32	SP	Wattle	20	LF		
33	1661	Seed for Repair Seeding	75	LB		
34	1661	Fertilizer for Repair Seeding	0.5	TON		
35	SP	Pedestrian Bridge-	1	LS		
36	226	Supplementary Clearing and Grubbing	0.2	ACR		

TOTAL BASE BID: \$

R	П)	SI	[]	R	Λ	/	ľΊ	Ή	٦Ŧ	7]	\Box	F	37	7.

SR-5001CA SAFE ROUTES TO
SCHOOLS
SIDEWALK IMPROVEMENTS
BID SHEET
CITY OF GREENVILLE, NORTH
CAROLINA 1500 BEATTY STREET,
GREENVILLE, NC 27834

BID OPENING: August 7, 2018

In selecting the lowest responsible, responsive bidder, only the total Base Bid amount will be considered. The Alternate Bid 1 will be considered only after the award of the project is made. The Owner reserves the right to select or not select the alternate bid. Bidders are required to submit unit prices for each alternate bid item. In case of omission of either unit bid prices or bid amounts, section 103-2 (A)(4)(b) of the NCDOT Standard Specifications will apply.

	ALTERNATE BID 1 – FIFTH STREET ROAD WIDENING							
Line Item	Sec No	Pay Item	Quantity	Unit	Price	Amount		
1	800	Mobilization	1	LS				
2	801	Construction Surveying	1	LS				
3	226	Grading	1	LS				
4	226	Undercut Excavation	50	CY				
5	265	Select Granular Material	50	CY				
6	340	Pipe Removal	7	LF				
7	520	Aggregate Base Course	137	TON				
8	610	Asphalt Concrete Surface Course, Type S9.5A	45	TON				
9	846	2'-0" Concrete Curb & Gutter	300	LF				
10	1105	Temporary Traffic Control	1	LS				
11	1660	Seeding & Mulching	0.1	ACR				
12	840	Masonry Drainage Structures	2	EA				
13	840	Frame with Grate and Hood, STD 840.03	1	EA				

ALTERNATE BID 1: \$

TOTAL BASE BID AND ALTERNATE BIDS: \$

BID SUBMITTED BY:

Contractor/Date

Attest

Print or type Signer's name

My Commission Expires:

SR-5001CA Safe Routes to Schools Sidewalk Improvements

DEBARMENT CERTIFICATION OF BIDDERS EXECUTION OF BID

NON-COLLUSION AFFIDAVIT, DEBARMENT CERTIFICATION AND GIFT BAN CERTIFICATION

CORPORATION

The person executing the bid, on behalf of the Bidder, being duly sworn, solemnly swears (or affirms) that neither he, nor any official, agent or employee of the bidder has entered into any agreement, participated in any collusion, or otherwise taken any action which is in restraint of free competitive bidding in connection with any bid or contract, that the bidder has not been convicted of violating *N.C.G.S.* § 133-24 within the last three years, and that the Bidder intends to do the work with its own bonafide employees or subcontractors and is not bidding for the benefit of another contractor.

In addition, execution of this bid in the proper manner also constitutes the Bidder's certification of status under penalty of perjury under the laws of the United States in accordance with the Debarment Certification attached, provided that the Debarment Certification also includes any required statements concerning exceptions that are applicable.

N.C.G.S. § 133-32 and Executive Order 24 prohibit the offer to, or acceptance by, any State Employee of any gift from anyone with a contract with the State, or from any person seeking to do business with the State. By execution of any response in this procurement, you attest, for your entire organization and its employees or agents, that you are not aware that any such gift has been offered, accepted, or promised by any employees of your organization.

SIGNATURE OF CONTRACTOR

Address as Prequalified Address as Prequalified By Secretary/Assistant Secretary Select appropriate title President/Vice President/Assistant Vice President Select appropriate title

CORPORATE SEAL

Print or type Signer's name

		CORFORATE SEA
AFFIL	OAVIT MUST	BE NOTARIZED
Subscribed and sworn to before me	this the	
day of	20 .	
		NOTARY SEAL
Signature of Notary Public		•
of	County	
State of		

SR-5001CA Safe Routes to Schools Sidewalk Improvements

EXECUTION OF BID

NON-COLLUSION AFFIDAVIT, DEBARMENT CERTIFICATION AND GIFT BAN CERTIFICATION PARTNERSHIP

The person executing the bid, on behalf of the Bidder, being duly sworn, solemnly swears (or affirms) that neither he, nor any official, agent or employee of the bidder has entered into any agreement, participated in any collusion, or otherwise taken any action which is in restraint of free competitive bidding in connection with any bid or contract, that the bidder has not been convicted of violating *N.C.G.S.* § 133-24 within the last three years, and that the Bidder intends to do the work with its own bonafide employees or subcontractors and is not bidding for the benefit of another contractor.

In addition, execution of this bid in the proper manner also constitutes the Bidder's certification of status under penalty of perjury under the laws of the United States in accordance with the Debarment Certification attached, provided that the Debarment Certification also includes any required statements concerning exceptions that are applicable.

N.C.G.S. § 133-32 and Executive Order 24 prohibit the offer to, or acceptance by, any State Employee of any gift from anyone with a contract with the State, or from any person seeking to do business with the State. By execution of any response in this procurement, you attest, for your entire organization and its employees or agents, that you are not aware that any such gift has been offered, accepted, or promised by any employees of your organization.

SIGNATURE OF CONTRACTOR

Ful	l Name of Partnershi	ip
Ad	ldress as Prequalified	i
	By	
Signature of Witness	•	Signature of Partner
Print or type Signer's name		Print or type Signer's name
AFFIDAVIT	MUST BE NO	OTARIZED
bscribed and sworn to before me this th	e	NOTARY SEAL
day of2	0 .	
Signature of Notary Public		
Cou	ınty	
rate of		
My Commission Expires:		

SR-5001CA Safe Routes to Schools Sidewalk Improvements

LIMITED LIABILITY COMPANY

The person executing the bid, on behalf of the Bidder, being duly sworn, solemnly swears (or affirms) that neither he, nor any official, agent or employee of the bidder has entered into any agreement, participated in any collusion, or otherwise taken any action which is in restraint of free competitive bidding in connection with any bid or contract, that the bidder has not been convicted of violating *N.C.G.S.* § 133-24 within the last three years, and that the Bidder intends to do the work with its own bonafide employees or subcontractors and is not bidding for the benefit of another contractor.

In addition, execution of this bid in the proper manner also constitutes the Bidder's certification of status under penalty of perjury under the laws of the United States in accordance with the Debarment Certification attached, provided that the Debarment Certification also includes any required statements concerning exceptions that are applicable.

N.C.G.S. § 133-32 and Executive Order 24 prohibit the offer to, or acceptance by, any State Employee of any gift from anyone with a contract with the State, or from any person seeking to do business with the State. By execution of any response in this procurement, you attest, for your entire organization and its employees or agents, that you are not aware that any such gift has been offered, accepted, or promised by any employees of your organization.

SIGNATURE OF CONTRACTOR

Full Name	of Firm				
Address as Prequalified					
Signature of Witness	Signature of Member/Manager/Authorized Agent Select appropriate title				
Print or type Signer's name	Print or type Signer's Name				
AFFIDAVIT MUST	BE NOTARIZED				
Subscribed and sworn to before me this the	NOTARY SEAL				
day of20 .					
Signature of Notary Public					
ofCounty					
State of					
My Commission Expires:					

SR-5001CA Safe Routes to Schools Sidewalk Improvements

EXECUTION OF BID NON-COLLUSION AFFIDAVIT, DEBARMENT CERTIFICATION AND GIFT BAN CERTIFICATION

JOINT VENTURE (2) or (3)

The person executing the bid, on behalf of the Bidder, being duly sworn, solemnly swears (or affirms) that neither he, nor any official, agent or employee of the bidder has entered into any agreement, participated in any collusion, or otherwise taken any action which is in restraint of free competitive bidding in connection with any bid or contract, that the bidder has not been convicted of violating N.C.G.S. § 133-24 within the last three years, and that the Bidder intends to do the work with its own bonafide employees or subcontractors and is not bidding for the benefit of another contractor.

In addition, execution of this bid in the proper manner also constitutes the Bidder's certification of status under penalty of perjury under the laws of the United States in accordance with the Debarment Certification attached, provided that the Debarment Certification also includes any required statements concerning exceptions that are applicable.

N.C.G.S. § 133-32 and Executive Order 24 prohibit the offer to, or acceptance by, any State Employee of any gift from anyone with a contract with the State, or from any person seeking to do business with the State. By execution of any response in this procurement, you attest, for your entire organization and its employees or agents, that you are not aware that any such gift has been offered, accepted, or promised by any employees of your organization.

SIGNATURE OF CONTRACTOR

Instructions: **2 Joint Venturers** Fill in lines (1), (2) and (3) and execute. **3 Joint Venturers** Fill in lines (1), (2), (3) and (4) and execute. On Line (1), fill in the name of the Joint Venture Company. On Line (2), fill in the name of one of the joint venturers and execute below in the appropriate manner. On Line (3), print or type the name of the other joint venturer and execute below in the appropriate manner. On Line (4), fill in the name of the third joint venturer, if applicable and execute below in the appropriate manner.

(1)				
(2)		Name of Joint Venture	e	
(2) _		Name of Contractor		
-		Address as Prequalified	i	
-	Signature of Witness or Attest	Ву		Signature of Contractor
-	Print or type Signer's name			Print or type Signer's name
	If Corporation, affix Corporate Seal	and		
(3)				
		Name of Contractor		
-		Address as Prequalified	i	
-	Signature of Witness or Attest	Ву		Signature of Contractor
-	Print or type Signer's name			Print or type Signer's name
	If Corporation, affix Corporate Seal	and		
(4)		N 60		
_		Name of Contractor (for 3 Joint V	•	
		Address as Prequalifie	d	
-	Signature of Witness or Attest	Ву	-	Signature of Contractor
-	Print or type Signer's name		-	Print or type Signer's name
	If Corporation, affix Corporate Seal			
RY SEAL		NOTARY SEAL		NOTARY
	be notarized for Line (2)	Affidavit must be notarized for L		Affidavit must be notarized for Line (4)
	d sworn to before me this	Subscribed and sworn to before r		Subscribed and sworn to before me this
day of	20	day of	20	day of20
ture of N	otary Public	Signature of Notary Public		Signature of Notary Public
	County	of	County	ofCou
of		State of		State of
ommissio	on Expires:	My Commission Expires:		My Commission Expires:

SR-5001CA Safe Routes to Schools Sidewalk Improvements

EXECUTION OF BID

NON-COLLUSION AFFIDAVIT, DEBARMENT CERTIFICATION AND GIFT BAN CERTIFICATION INDIVIDUAL DOING BUSINESS UNDER A FIRM NAME

The person executing the bid, on behalf of the Bidder, being duly sworn, solemnly swears (or affirms) that neither he, nor any official, agent or employee of the bidder has entered into any agreement, participated in any collusion, or otherwise taken any action which is in restraint of free competitive bidding in connection with any bid or contract, that the bidder has not been convicted of violating *N.C.G.S.* § 133-24 within the last three years, and that the Bidder intends to do the work with its own bonafide employees or subcontractors and is not bidding for the benefit of another contractor.

In addition, execution of this bid in the proper manner also constitutes the Bidder's certification of status under penalty of perjury under the laws of the United States in accordance with the Debarment Certification attached, provided that the Debarment Certification also includes any required statements concerning exceptions that are applicable.

N.C.G.S. § 133-32 and Executive Order 24 prohibit the offer to, or acceptance by, any State Employee of any gift from anyone with a contract with the State, or from any person seeking to do business with the State. By execution of any response in this procurement, you attest, for your entire organization and its employees or agents, that you are not aware that any such gift has been offered, accepted, or promised by any employees of your organization.

SIGNATURE OF CONTRACTOR

Name of Contractor		
		Individual name
Trading and doing business as		Full name of Firm
	Address as Prec	ualified
Signature of Witness		Signature of Contractor, Individually
Print or type Signer's name		Print or type Signer's name
AFFIDA	VIT MUST B	E NOTARIZED
Subscribed and sworn to before me thi	is the	NOTARY SEAL
day of	20 .	
Signature of Notary Public		
of	County	
State of		
My Commission Expires:		

SR-5001CA Safe Routes to Schools Sidewalk Improvements

INDIVIDUAL DOING BUSINESS IN HIS OWN NAME

The person executing the bid, on behalf of the Bidder, being duly sworn, solemnly swears (or affirms) that neither he, nor any official, agent or employee of the bidder has entered into any agreement, participated in any collusion, or otherwise taken any action which is in restraint of free competitive bidding in connection with any bid or contract, that the bidder has not been convicted of violating *N.C.G.S.* § 133-24 within the last three years, and that the Bidder intends to do the work with its own bonafide employees or subcontractors and is not bidding for the benefit of another contractor.

In addition, execution of this bid in the proper manner also constitutes the Bidder's certification of status under penalty of perjury under the laws of the United States in accordance with the Debarment Certification attached, provided that the Debarment Certification also includes any required statements concerning exceptions that are applicable.

N.C.G.S. § 133-32 and Executive Order 24 prohibit the offer to, or acceptance by, any State Employee of any gift from anyone with a contract with the State, or from any person seeking to do business with the State. By execution of any response in this procurement, you attest, for your entire organization and its employees or agents, that you are not aware that any such gift has been offered, accepted, or promised by any employees of your organization.

SIGNATURE OF CONTRACTOR

Name of Contractor	
Prin	nt or type Individual name
Address as Preq	ualified
	Signature of Contractor, Individually
	Print or type Signer's Name
Signature of Witness	
Print or type Signer's name AFFIDAVIT MUST B	E NOTARIZED
ubscribed and sworn to before me this the	NOTARY SEAL
day of20 .	
Signature of Notary Public	
ofCounty	
tate of	
My Commission Expires:	

SR-5001CA Safe Routes to Schools Sidewalk Improvements

DEBARMENT CERTIFICATION

Conditions for certification:

- 1. The prequalified bidder shall provide immediate written notice to the Municipality if at any time the bidder learns that his certification was erroneous when he submitted his debarment certification or explanation filed with the Municipality, or has become erroneous because of changed circumstances.
- 2. The terms covered transaction, debarred, suspended, ineligible, lower tier covered transaction, participant, person, primary covered transaction, principal, proposal, and voluntarily excluded, as used in this provision, have the meanings set out in the Definitions and Coverage sections of the rules implementing Executive Order 12549. A copy of the Federal Rules requiring this certification and detailing the definitions and coverages may be obtained from the Municipality project representative.
- 3. The prequalified bidder agrees by submitting this form, that he will not knowingly enter into any lower tier covered transaction with a person who is debarred, suspended, declared ineligible, or voluntarily excluded from participation in Municipal contracts, unless authorized by the Municipality.
- 4. For Federal Aid projects, the prequalified bidder further agrees that by submitting this form he will include the Federal-Aid Provision titled *Required Contract Provisions Federal-Aid Construction Contract (Form FHWA PR* 1273) provided by the Municipality, without subsequent modification, in all lower tier covered transactions.
- 5. The prequalified bidder may rely upon a certification of a participant in a lower tier covered transaction that he is not debarred, suspended, ineligible, or voluntarily excluded from the covered transaction, unless he knows that the certification is erroneous. The bidder may decide the method and frequency by which he will determine the eligibility of his subcontractors.
- 6. Nothing contained in the foregoing shall be construed to require establishment of a system of records in order to render in good faith the certification required by this provision. The knowledge and information of a participant is not required to exceed that which is normally possessed by a prudent person in the ordinary course of business dealings.
- 7. Except as authorized in paragraph 6 herein, the Municipality may terminate any contract if the bidder knowingly enters into a lower tier covered transaction with a person who is suspended, debarred, ineligible, or voluntarily excluded from participation in this transaction, in addition to other remedies available by the Federal Government.

SR-5001CA Safe Routes to Schools Sidewalk Improvements

The prequalified bidder certifies to the best of his knowledge and belief, that he and his principals:

- a. Are not presently debarred, suspended, proposed for debarment, declared ineligible, or voluntarily excluded from covered transactions by any Federal department or agency;
- b. Have not within a three-year period preceding this proposal been convicted of or had a civil judgment rendered against them for commission of fraud or a criminal offense in connection with obtaining, attempting to obtain, or performing a public (Federal, State or local) transaction or contract under a public transaction; violation of Federal or State antitrust statutes or commission of embezzlement, theft, forgery, bribery, falsification or destruction of records; making false statements; or receiving stolen property;
- c. Are not presently indicted for or otherwise criminally or civilly charged by a governmental entity (Federal, State or local) with commission of any of the offenses enumerated in paragraph b. of this certification; and
- d. Have not within a three-year period preceding this proposal had one or more public transactions (Federal, State or local) terminated for cause or default.
- e. Will submit a revised Debarment Certification immediately if his status changes and will show in his bid proposal an explanation for the change in status.

If the prequalified bidder cannot certify that he is not debarred, he shall provide an explanation with this submittal. An explanation will not necessarily result in denial of participation in a contract.

Failure to submit a non-collusion affidavit and debarment certification will result in the prequalified bidder's bid being considered non-responsive.

1 1	Check here if an explanation is attached to this certification
	Check here if an explanation is attached to this certification

LIST	TING OF DBE SUBCO	ONTRA	CTORS	Sheet	_of
Fir	m Name and Address	Item No.	Item Description	* Agreed upon Unit Price	** Dollar Volume of Item
Name					
Address					
Name					
Address					
Name					
Address					
Name					
Address					
Name					
Address					
Name					
Address					
Name					
Address					

^{*} The Dollar Volume shown in this column shall be the Actual Price Agreed Upon by the Prime Contractor and the DBE subcontractor, and these prices will be used to determine the percentage of the DBE participation in the contract.

** Dollar Volume of DBE Subcontractor Percentage of Total Contract Bid Price:

If firm is a Material Supplier Only, show Dollar Volume as 60% of Agreed Upon Amount from Letter of Intent.

If firm is a Manufacturer, show Dollar Volume as 100% of Agreed Upon Amount from Letter of Intent.

LISTING OF DBE SUBCO	Sheet	_of		
Firm Name and Address	Item No.	Item Description	* Agreed upon Unit Price	** Dollar Volume of Item
Name				
Address				
Name				
Address				
Name				
Name				
Address				
Name				
Address				
Name				
Address				
Auuros				

** Dollar Volume of DBE Subcontractor
\$
Percentage of Total Contract Bid Price
%

If firm is a Material Supplier Only, show Dollar Volume as 60% of Agreed Upon Amount from Letter of Intent. If firm is a Manufacturer, show Dollar Volume as 100% of Agreed Upon Amount from Letter of Intent.

^{*} The Dollar Volume shown in this column shall be the Actual Price Agreed Upon by the Prime Contractor and the DBE subcontractor, and these prices will be used to determine the percentage of the DBE participation in the contract.

^{**} Dollar Volume of DBE Subcontractor Percentage of Total Contract Bid Price:

Contract No.	Rev. 11-1-12
County	
	STATE OF NORTH CAROLINA CITY OF GREENVILLE
	BID BOND
Principal:	Name of Principal Contractor
Surety:	
Contract Number:	Name of Surety County:
Contract Number.	County.
Date of Bid:	
and SURETY above of five (5) percent of sum well and truly severally, firmly by severally several	BY THESE PRESENTS, That we, the PRINCIPAL CONTRACTOR (hereafter, PRINCIPAL) anamed, are held and firmly bound unto the CITY OF GREENVILLE in the full and just sum of the total amount bid by the Principal for the project stated above, for the payment of which to be made, we bind ourselves, our heirs, executors, administrators, and successors, jointly and these presents. E, the condition of this obligation is: the Principal shall not withdraw its bid within sixty (60) ng of the bids, or within such other time period as may be provided in the proposal, and if the VILLE shall award a contract to the Principal, the Principal shall, within fourteen (14) calendar of the contract and for the protection of all persons supplying labor, material, and equipment of the work. In the event the Principal requests permission to withdraw his bid due to mistake in a provisions of Article 103-3 of the Standard Specifications for Roads and Structures, the ations of this Bid Bond shall remain in full force and effect until the CITY OF GREENVILLE mination to either allow the bid to be withdrawn or to proceed with award of the contract. In the mis made to award the contract, the Principal shall have fourteen (14) calendar days to comply the set forth above. In the event the Principal withdraws its bid after bids are opened except as 103-3, or after award of the contract has been made fails to execute such additional documents and to provide the required bonds within the time period specified above, then the amount of the mediately paid to the CITY OF GREENVILLE as liquidated damages.
IN TESTIMONY W	HEREOF, the Principal and Surety have caused these presents to be duly signed and sealed.
This theday	of, 20
	Surety
	Surety
	Ry
	ByGeneral_Agent or Attorney-in-Fact Signature

Print or type Signer's Name

Seal of Surety

Contract No.	Rev. 11-1-12
County	
	BID BOND
	CORPORATION
	SIGNATURE OF CONTRACTOR (Principal)
	Full name of Corporation
	Address as prequalified
	Ву
	Signature of President, Vice President, Assistant Vice President Select appropriate title
	Print or type Signer's name
	Affix Corporate Seal
Attest	
	Signature of Secretary, Assistant Secretary Select appropriate title
	Print or type Signer's name

Contract No.	R	Rev. 4-19-1
County		
	BID BOND	
	LIMITED LIABILITY COMPANY	
	SIGNATURE OF CONTRACTOR (Principal)	
Name of Contractor		
	Full name of Firm	
	Address as prequalified	
Signature of Member/ Manager/Authorized Agent		
	Individually	

Print or type Signer's name

Contract No.			
County			
_			

Rev. 4-19-11

INDIVIDUAL DOING BUSINESS UNDER A FIRM NAME

BID BOND

SIGNATURE OF CONTRACTOR (Principal)

Name of Contractor	
	Individual Name
Tanding and daing business as	
Trading and doing business as	Full name of Firm
-	Address as prequalified
Signature of Contractor	T 12 11 11
	Individually
·	Print or type Signer's name
Signature of Witness	
Print or type Signer's na	me

Contract No.			
County		_	
		_	

BID BOND

Rev. 4-19-11

INDIVIDUAL DOING BUSINESS IN HIS OWN NAME

SIGNATURE OF CONTRACTOR (Principal)

	SIGNATURE	or Contractor (Philicipal)
Name of Contractor		
		Print or type Individual Name
-		Address as prequalified
		Address as prequamied
Signature of Co.	ntractor	
		Individually
		Print or type Signer's name
		Time of type signer a name
Signatui	re of Witness	
Print or type	e Signer's name	

Contract No.	Rev. 4-19-11
County	_
В:	BID BOND
	RTNERSHIP
IAN	KINEKSIII
SIGNATURE OF	F CONTRACTOR (Principal)
Full nan	nme of Partnership
Addres	ess as prequalified
	Ву
	Signature of Partner
	Print or type Signer's name
	,, ,
	_
Signature of Witness	
Print or type Signer's name	_

Contract No.		Rev. 4-19-1
County		

BID BOND

JOINT VENTURE (2 or 3)

SIGNATURE OF CONTRACTORS (Principal)

Instructions to Bidders: **2 Joint Ventures**, Fill in lines (1), (2) and (3) and execute. **3 Joint Venturers** Fill in lines (1), (2), (3), (4) and execute. Line (1), print or type the name of Joint Venture. On line (2), print or type the name of one of the joint venturers and execute below in the appropriate manner required by Article 102-8 of the *Specifications*. On Line (3), print or type the name of second joint venturer and execute below in the appropriate manner required by said article of the Specifications. On Line (4), print or type the name of the third joint venturer, if applicable and execute below in the appropriate manner required by said article of the Specifications. This form of execution must be strictly followed

	Name of Joint Venture	2
	Name of Contractor	
	Address as prequalifie	d
Signature of Witness or Attest	By	Signature of Contractor
Print or type Signer's name		Print or type Signer's name
If Corporation, affix Corporate Seal		
	and	
	Name of Contractor	
	Address as prequalifie	d
Signature of Witness or Attest	By	Signature of Contractor
Print or type Signer's name		Print or type Signer's name
If Corporation, affix Corporate Seal		
	and	
	Name of Contractor (for 3 Joint V	Tenture only)
	Address as prequalifie	d
Signature of Witness or Attest	By	Signature of Contractor
Print or type Signer's name		Print or type Signer's name
If Corporation, affix Corporate Seal		

Contract No.			Rev. 11-1-12
County			
	BII	D BOND	

Attach certified copy of Power of Attorney to this sheet

AGREEMENT (CITY GREENVILLE)

THIS AGREEMENT is dated as of the	day of	in the year 201	_by and between the
City of Greenville, NC (hereinafter called O	WNER) and	*	
(hereinafter called CONTRACTOR). OWNI	ER and CON	ΓRACTOR, in considerati	on of the mutual
covenants hereinafter set forth, agree as follo	ws:		

Article 1. WORK.

CONTRACTOR shall complete all Work as specified or indicated in the Contract Documents. The Work is generally described as follows:

SR-5001CA- Safe Routes to Schools Sidewalk Improvements

Article 2. ENGINEER.

The Project has been designed by the City of Greenville, Public Works Department, who is hereinafter called ENGINEER and who is to act as OWNER'S representative, assume all duties and responsibilities and have the rights and authority assigned to ENGINEER in the Contract Documents in connection with completion of the Work in accordance with the Contract Documents.

Once the Notice of Award has been issued, the OWNER may assume all or part of the responsibilities of the ENGINEER and RESIDENT PROJECT REPRESENTATIVE.

Article 3. CONTRACT TIMES.

3.1 The Work will be completed and ready for final payment in accordance with the Contract Documents-within the times specified below:

Total Contract Completion Time Base Bid – 270 Calendar Days

The Contract Times shall commence to run on the day indicated in the Notice to Proceed, said day being the Date of Availability as defined in Article 101-3 of NCDOT Standard Specifications for Roads and Structures. This Notice to Proceed may be given at any time within 30 days of the Effective Date of the Agreement.

3.2 Liquidated Damages. OWNER and CONTRACTOR recognize that time is of the essence of this Agreement and the OWNER will suffer financial loss if the Work is not completed within the times specified in the BID, plus any extensions thereof allowed in accordance with Article 108-10 of the NCDOT Standard Specifications for Roads and Structures. They also recognize the delays, expense and difficulties involved in proving the actual loss suffered by OWNER if the Work is not completed on time. Accordingly, instead of requiring any such proof, OWNER and CONTRACTOR agree that as liquidated damages for delay (but not as a penalty) CONTRACTOR shall pay OWNER Five Hundred Dollars (\$500.00) for each day that expires after the time specified in paragraph 3.1.

Article 4. CONTRACT PRICE.

OWNER shall pay CONTRACTOR for completion of the Work in accordance with the Contract Documents an amount in current funds equal to the sum of the amounts determined pursuant to paragraphs 4.1 and 4.2 below:

4.1 For all Work other than Unit Price Work, a Lump Sum as shown in the BID.

All specific cash allowances are included in the BID.

plus

4.2 For all Unit Price Work, an amount equal to the sum of the established unit price for each separately identified item of Unit Price Work times the estimated quantity of that item as indicated in the BID.

As provided in Article 102-5 of the NCDOT Standard Specifications for Roads and Structures estimated quantities are not guaranteed, and determinations of actual quantities and classification are to be made by ENGINEER as provided in Article 109-1 of the NCDOT Standard Specifications for Roads and Structures.

4.3 This contract includes SR-5001CA Safe Routes to Schools Sidewalk Improvements.

Article 5. PAYMENT PROCEDURES.

CONTRACTOR shall submit Applications for Payment in accordance with Section 109 of the NCDOT Standard Specifications for Roads and Structures. Applications for Payment will be processed by ENGINEER as provided in the Contract Documents.

- 5.1 Progress Payments. OWNER shall make progress payments on account of the Contract Price on the basis of CONTRACTOR's Applications for Payment as recommended by ENGINEER, on or about the <u>25th</u> day of each month during construction as provided in paragraph 5.1.1. All such payments will be measured by the schedule of values established in accordance with the Contract Documents (and in the case of Unit Price Work based on the number of units completed) or, in the event there is no schedule of values, as provided in the Contract Documents.
- 5.1.1. Progress payments will be made, less the aggregate of payments previously made and less such amounts as ENGINEER shall determine, or OWNER may withhold, in accordance with Section 109 of NCDOT Standard Specifications for Roads and Structures.
- 5.2 Final Payment. Upon final completion and acceptance of the Work in accordance with the Contract Documents, OWNER shall pay the remainder of the Contract Price as recommended by ENGINEER as provided in Article 109-9 of the NCDOT Standard Specifications for Roads and Structures.

Article 6. INTEREST.

Pursuant to paragraph 143-134.1, General Statutes of North Carolina, the balance due prime Contractors shall be paid in full within 45 days after respective prime contracts have been accepted by Engineer and Owner, or occupied by Owner and used for the purpose for which the project was constructed, whichever occurs first. Provided, however, that whenever Engineer determines that delay in completion of the project in accordance with terms of the Drawings and Specifications is the fault of Contractor, the project may be occupied and used for the purposes for which it was constructed without payment of any interest on amounts withheld past the 45 day limit. No payment shall be delayed because of the failure of another prime Contractor on such project to complete his contract. Should final payment to any prime Contractor beyond

the date such contracts have been declared to be completed by Engineer, accepted by Owner, or occupied by Owner and used for the purposes for which the project was constructed, be delayed by more than 45 days, said prime Contractor shall be paid interest, beginning on the 46th day, at the rate of twelve percent per annum on such unpaid balance as may be due. Where a conditional acceptance of a contract exists, and where Owner is retaining a reasonable sum pending correction of such conditions, interest on such reasonable sum shall not apply.

Article 7. CONTRACTOR'S REPRESENTATIONS.

In order to induce OWNER to enter into this Agreement CONTRACTOR makes the following representations:

- 7.1 CONTRACTOR has examined and carefully studied the Contract Documents (including the Addenda listed in paragraph 8) and the other related data identified in the Bidding Documents including "technical data."
- 7.2 CONTRACTOR has visited the site and become familiar with and is satisfied as to the general, local and site conditions that may affect cost, progress, performance or furnishing of the Work.
- 7.3 CONTRACTOR is familiar with and is satisfied as to all federal, state and local Laws and Regulations that may affect cost, progress, performance and furnishing of the Work.
- 7.4 CONTRACTOR has carefully studied all reports of explorations and tests of subsurface conditions at or contiguous to the site and all drawings of physical conditions in or relating to existing surface or subsurface structures at or contiguous to the site (except Underground Facilities) which may be available as stated in Article 102-7 of the NCDOT Standard Specifications for Roads and Structures. CONTRACTOR acknowledges that such reports and drawings are not Contract Documents and may not be complete for CONTRACTOR's purposes. CONTRACTOR acknowledges that OWNER and ENGINEER do not assume responsibility for the accuracy or completeness of information and data shown or indicated in the Contract Documents with respect to Underground Facilities at or contiguous to the site. CONTRACTOR has obtained and carefully studied (or assumes responsibility for having done so) all such additional supplementary examinations, investigations, explorations, tests, studies and data concerning conditions (surface, subsurface and Underground Facilities) at or contiguous to the site or otherwise which may affect cost, progress, performance or furnishing of the Work or which relate to any aspect of the means, methods, techniques, sequences and procedures of construction to be employed by CONTRACTOR and safety precautions and programs incident thereto. CONTRACTOR does not consider that any additional examinations, investigations, explorations, tests, studies or data are necessary for the performance and furnishing of the Work at the Contract Price, within the Contract Times and in accordance with the other terms and conditions of the Contract Documents.
- 7.5 CONTRACTOR is aware of the general nature of work to be performed by OWNER and others at the site that relates to the Work as indicated in the Contract Documents.
- 7.6 CONTRACTOR has correlated the information known to CONTRACTOR, information and observations obtained from visits to the site, reports and drawings identified in the Contract Documents and all additional examinations, investigations, explorations, tests, studies and data with the Contract Documents.
- 7.7 CONTRACTOR has given ENGINEER written notice of all conflicts, errors, ambiguities or discrepancies that CONTRACTOR has discovered in the Contract Documents and the written resolution thereof by ENGINEER is acceptable to CONTRACTOR, and the Contract Documents are generally sufficient to indicate and convey understanding of all terms and conditions for performance and furnishing of the Work.

Article 8. CONTRACT DOCUMENTS.

The Contract Documents, which comprise the entire agreement between OWNER and CONTRACTOR concerning the Work, consist of the following:

- 8.1 This Agreement (pages <u>F28 to F-33</u>, inclusive).
- 8.2 Exhibits to this Agreement:
 - a. Certificate of Insurance (F-34)
 - b. Geotechnical Report dated February 9, 2016 (available for review at the City of Greenville).
- 8.3 Performance, Payment, and other Bonds (pages F-36 to F-53, inclusive).
- 8.4 Notice to Proceed (page <u>F-57</u>, inclusive).
- 8.5 Specifications bearing the title City of Greenville Safe Routes to Schools Sidewalk Improvements and consisting of divisions as listed in table of contents thereof.
- 8.6 Drawings consisting of 18 sheets, inclusive with each sheet bearing the following general title:

Safe Routes to Schools (Memorial Dr., Norris St., Skinner St. & E. Fifth St.).

- 8.7 Addenda numbers (N/A) inclusive.
- 8.8. CONTRACTOR's Bid Form (pages F-1 to F-19, inclusive).

- 8.9 Disadvantaged Business Enterprise documentation submitted by CONTRACTOR with the Bid Proposal (pages 17-30).
- 8.10. The following which may be delivered or issued after the Effective Date of the Agreement and are not attached hereto: All Written Amendments and other documents amending, modifying or supplementing the Contract Documents pursuant to Section 104 of the NCDOT Standard Specifications for Roads and Structures.
- 8.11 NCDOT Standard Specifications for Roads and Structures (2012 edition)(not attached).

The documents listed in paragraphs 8.2 et seq. above are attached to this Agreement (except as expressly noted otherwise above).

There are no Contract Documents other than those listed above in this Article 8. The Contract Documents may only be amended, modified or supplemented as provided in Section 104 of the NCDOT Standard Specifications for Roads and Structures.

Article 9. MISCELLANEOUS.

- 9.1. Terms used in this Agreement, which are defined in Article 101-3 of the NCDOT Standard Specifications for Roads and Structures will have the meanings indicated in the Article 101-3 of the NCDOT Standard Specifications for Roads and Structures .
- 9.2. No assignment by a party hereto of any rights under or interests in the Contract Documents will be binding on another party hereto without the written consent of the party sought to be bound; and, specifically but without limitation, moneys that may become due and moneys that are due may not be assigned without such consent (except to the extent that the effect of this restriction may be limited by law), and unless specifically stated to the contrary in any written consent to an assignment no assignment will release or discharge the assignor from any duty or responsibility under the Contract Documents.
- 9.3. OWNER and CONTRACTOR each binds itself, their partner, successors, assigns and legal representatives to the other party hereto, their partner, successors, assigns and legal representatives in respect to all covenants, agreements and obligations contained in the Contract Documents.
- Any provision or part of the Contract Documents held to be void or unenforceable under any Law or Regulation shall be deemed stricken, and all remaining provisions shall continue to be valid and binding upon OWNER and CONTRACTOR, who agree that the Contract Documents shall be reformed to replace such stricken provision or part thereof with a valid and enforceable provision that comes as close as possible to expressing the intention of the stricken provision.

IN WITNESS WHEREOF, OWNER and CONTRACTOR have signed this Agreement in triplicate. One counterpart each has been delivered to OWNER, CONTRACTOR and ENGINEER. All portions of the Contract Documents have been signed, initialed or identified by OWNER and CONTRACTOR or identified by ENGINEER on their behalf.

This Agreement will be effective on	(which is the Effective Date of the Agreement)
CITY OF GREENVILLE	
BY	BY
NAME TITLE MAYOR	NAME TITLE
(CORPORATE SEAL)	(CORPORATE SEAL)
Attest	Attest
TITLE CITY CLERK	TITLE
Address for giving notices	Address for giving notices
PO Box 7207	
Greenville, NC 27835-7207	
License No.	
APPROVED AS TO FORM	Employer Identification Number
David A. Holec, City Attorney	
	AUDIT CERTIFICATION ne manner required by the Local Government Budget and Fiscal
Bernita Demery, Director of Financial Se	rvices

CERTIFICATE OF INSURANCE

Attach certificate of insurance to this sheet

NOTICE OF AWARD (CITY OF GREENVILLE)

To:		From: (Owner)	City of Greenville 1500 Beatty Street Greenville, North Carolina 27834
PROJECT: SR-	5001CA SAFE RO	OUTES TO SCHOOLS SI	DEWALK IMPROVEMENTS
CONTRACT A	MOUNT: \$ _		
			our Bid datedfor all Invoices and/or Payment Request.
			y of Greenville and to furnish any required e date of delivery of the Notice to you.
days from the darising out of the	lelivery of this No eir acceptance of y	otice, the City of Greenville your Bid as abandoned and t	red Bonds and Certificates within ten (10) e will be entitled to consider all your rights to award the work covered by the contract to ispose thereof as the City of Greenville sees
You are require	ed to acknowledg	ge and return to the Owner	r a copy of this Notice of Award.
Dated this	day	, 20 .	
		Owner:	City of Greenville
		BY:	
			Lynn Raynor, PE Project Manager
ACCEPTANO	CE OF NOTICE		
Receipt of the	above NOTICE (OF AWARD is hereby ack	knowledged:
By:(Print n		Signature:	
(1 IIIIt II			
Title:		Company:	
This the		_day of	, 201 .

CITY OF GREENVILLE

CONTRACT PAYMENT BOND

Date of Payment Bond Execution	
Nome of Dringing Contractor	
Name of Principal Contractor	
Name of Surety:	
Name of Contracting Body:	
Amount of Bond:	
Contract ID No.:	
Contract ID IVo	
County Name:	

KNOW ALL MEN BY THESE PRESENTS, That we, the PRINCIPAL CONTRACTOR (hereafter, PRINCIPAL) and SURETY above named, are held and firmly bound unto the above named Contracting Body, hereinafter called the Contracting Body, in the penal sum of the amount stated above for the payment of which sum well and truly to be made, we bind ourselves, our heirs, executors, administrators, and successors, jointly and severally, firmly by these presents.

THE CONDITION OF THIS OBLIGATION IS SUCH, that whereas the principal entered into a certain contract with the Contracting Body, numbered as shown above and hereto attached:

NOW THEREFORE, if the principal shall promptly make payment to all persons supplying labor and material in the prosecution of the work provided for in said contract, and any and all duly authorized modifications of said contract that may hereafter be made, notice of which modifications to the surety being hereby waived, then this obligation to be void; otherwise to remain in full force and virtue.

IN WITNESS WHEREOF, the above-bound parties have executed this instrument under their several seals on the date indicated above, the name and corporate seal of each corporate party being hereto affixed and these presents duly signed by its undersigned representative, pursuant to authority of its governing body.

Affix Seal of Surety Company		
		Print or type Surety Company Name
	Ву	
		Print, stamp or type name of Attorney-in-Fact
		Signature of Attorney-in-Fact
Signature of Witness		
Print or type Signer's name		
		Address of Attorney-in-Fact

CORPORATION

Full name of Corporation	
Address as prequalified	
Ву	
Signature of President, Vice President, Assistant Vice President Select appropriate title	
Print or type Signer's name	
Affix Corporate Seal	
Attest	
Signature of Secretary, Assistant Secretary Select appropriate title	
Print or type Signer's name	

Contract No.	Rev.	4-19-11
County		
	CONTRACT PAYMENT BOND	
	LIMITED LIABILITY COMPANY	
	SIGNATURE OF CONTRACTOR (Principal)	
Name of Contractor		
	Full name of Firm	
	Address as prequalified	
	By:	
	Signature of Member, Manager, Authorized Agent Select appropriate title	
	Print or type Signer's name	

Contract No.			
County			
_			

Rev. 4-19-11

INDIVIDUAL DOING BUSINESS UNDER A FIRM NAME

Name of Contractor			
	Individual Name		
Trading and doing business as	Full name of Firm		
-	Address as prequalified		
Signature of Contractor			
Signature of Contractor	Individually		
-	Print or type Signer's name		
Signature of Witness			
C			
Print or type Signer's nar	me		

Contract No.			
County		_	

Rev. 4-19-11

INDIVIDUAL DOING BUSINESS IN HIS OWN NAME

SIGNATURE	E OF CONTRACTOR (Principal)
Name of Contractor	
	Print or type Individual name
	Address as prequalified
Signature of Contractor	Individually
	individually
	Print or type Signer's name
Signature of Witness	
Print or type Signer's name	

Contract No.			Rev. 4-19-11
County			
	CONTRA	CT PAYMEN	TT BOND
	P	ARTNERSHI	P
	SIGNATURE	OF CONTRACTO	OR (Principal)
	Full 1	name of Partner	rship
	Add	ress as prequali	fied
		Ву _	
		-y <u>-</u>	Signature of Partner
		_	Print or type Signer's name
Signa	ture of Witness		
Print or ty	ype Signer's name		

Contract No.		Rev	v. 4-19-11
County			

CONTRACT PAYMENT BOND JOINT VENTURE (2) or (3)

SIGNATURE OF CONTRACTORS (Principal)

Instructions to Bidders: **2 Joint Ventures**, Fill in lines (1), (2) and (3) and execute. **3 Joint Venturers** Fill in lines (1), (2), (3), (4) and execute. On Line (1), print or type the name of Joint Venture. On line (2), print or type the name of one of the joint venturers and execute below in the appropriate manner required by Article 102-8 of the *NCDOT Standard Specifications*. On Line (3), print or type the name of second joint venturer and execute below in the appropriate manner required by said article of the Specifications. On Line (4), print or type the name of the third joint venturer, if applicable and execute below in the appropriate manner required by said article of the Specifications. This form of execution must be strictly followed.

	N	Name of Joint Ven	iture
		Name of Contrac	tor
	A	ddress as prequal	ified
Signature of Witness or	Attest	Ву	Signature of Contractor
Print or type Signer's n	ame		Print or type Signer's name
If Corporation, affix Corporate	Seal		
		and	
		Name of Contrac	tor
	A	ddress as prequal	ified
Signature of Witness or	Attest	Ву	Signature of Contractor
Print or type Signer's n	ame		Print or type Signer's name
If Corporation, affix Corporate	Seal		
		and	
	Name of Cor	ntractor (for 3 Join	nt Venture only)
	A	ddress as prequal	ified
Signature of Witness or	Attest	Ву	Signature of Contractor
Print or type Signer's n	ame		Print or type Signer's name
If Corporation, affix Corporate	Seal		

Contract No.		Rev. 4-19-11
County		
	CONTRACT PAYMENT BOND	

Attach certified copy of Power of Attorney to this sheet

Contract No.		Rev. 11-1-12
County		

CITY OF GREENVILLE CONTRACT

PERFORMANCE BOND

Date of Performance Bond Execution:	
Name of Principal Contractor:	
Name of Surety:	
Name of Contracting Body:	
Amount of Dond.	
Amount of Bond:	
Contract ID No.:	
County Name	
County Name:	

KNOW ALL MEN BY THESE PRESENTS, That we, the PRINCIPAL CONTRACTOR (hereafter, PRINCIPAL) and SURETY above named, are held and firmly bound unto the above named Contracting Body, hereinafter called the Contracting Body, in the penal sum of the amount stated above for the payment of which sum well and truly to be made, we bind ourselves, our heirs, executors, administrators, and successors, jointly and severally, firmly by these presents.

THE CONDITION OF THIS OBLIGATION IS SUCH, that whereas the principal entered into a certain contract with the Contracting Body, numbered as shown above and hereto attached:

NOW THEREFORE, if the principal shall well and truly perform and fulfill all the undertakings, covenants, terms, conditions, and agreements of said contract during the original term of said contract and any extensions thereof that may be granted by the Contracting Body, with or without notice to the Surety, and during the life of any guaranty required under the contract, and shall also well and truly perform and fulfill all the undertakings, covenants, terms, conditions, and agreements of any and all duly authorized modifications of said contract that may hereafter be made, notice of which modifications to the surety being hereby waived, then this obligation to be void; otherwise to remain in full force and virtue.

IN WITNESS WHEREOF, the above-bound parties have executed this instrument under their several seals on the date indicated above, the name and corporate seal of each corporate party being hereto affixed and these presents duly signed by its undersigned representative, pursuant to authority of its governing body.

Contract No.	Rev. 11-1-12
County	
CONTRACT PEI	RFORMANCE BOND
Affix Seal of Surety Company	
	Print or type Surety Company Name
Ву	
	Print, stamp or type name of Attorney-in-Fact
	Signature of Attorney-in-Fact
Signature of Witness	
Print or type Signer's name	
	Address of Attorney-in-Fact

Contract No.		Rev. 11-1-12
County		
	CONTRACT PERFORMAN	CE BOND
	CORPORATION	
	SIGNATURE OF CONTRACTOR	(Principal)
	Full name of Corporation	on
	Address as prequalifie	d
	BySignature of Presi	dent, Vice President, Assistant Vice President Select appropriate title
		Print or type Signer's name
	Affix Corporate Seal	
Attest		
	Signature of Secretary, Assistant Secretary Select appropriate title	
	Print or type Signer's name	

Contract No.	Rev. 4-19-11
County	
	CONTRACT PERFORMANCE BOND
	LIMITED LIABILITY COMPANY
	SIGNATURE OF CONTRACTOR (Principal)
Name of Contractor	
	Full name of Firm
	Address as prequalified
	By:
	Signature of Member, Manager, Authorized Agent Select appropriate title
	Print or type Signer's name

INDIVIDUAL DOING BUSINESS UNDER A FIRM NAME

Name of Contractor	
	Individual Name
Trading and doing business as	
	Full name of Firm
_	Address as prequalified
Signature of Contractor	
	Individually
_	
	Print or type Signer's name
Signature of Witness	
Print or type Signer's nar	ne

INDIVIDUAL DOING BUSINESS IN HIS OWN NAME

Name of Contractor	
	Print or type Individual name
	Address as prequalified
Signature of Contractor _	
	Individually
_	D:
	Print or type Signer's name
Signature of Witne	ess
D	
Print or type Signer's	name

PARTNERSHIP

Full	name of Partne	rship
		•
Add	lress as prequal	ified
	By	G: CD
		Signature of Partner
		Print or type Signer's name
Signature of Witness		
Print or type Signer's name		

CONTRACT PERFORMANCE BOND JOINT VENTURE (2) OR (3)

SIGNATURE OF CONTRACTORS (Principal)

Instructions to Bidders: **2 Joint Ventures**, Fill in lines (1), (2) and (3) and execute. **3 Joint Venturers** Fill in lines (1), (2), (3), (4) and execute. On Line (1), print or type the name of Joint Venture. On line (2), print or type the name of one of the joint venturers and execute below in the appropriate manner required by Article 102-8 of the *NCDOT Standard Specifications*. On Line (3), print or type the name of second joint venturer and execute below in the appropriate manner required by said article of the Specifications. On Line (4), print or type the name of the third joint venturer, if applicable and execute below in the appropriate manner required by said article of the Specifications. This form of execution must be strictly followed.

	Name of Joint Venture	е
	Name of Contractor	
	Address as prequalifie	d
Q1 Q222		g
Signature of Witness or Attest	Ву	Signature of Contractor
Print or type Signer's name		Print or type Signer's name
f Corporation, affix Corporate Seal		
	and	
	Name of Contractor	
	Address as prequalifie	d
Signature of Witness or Attest	By	Signature of Contractor
Print or type Signer's name		Print or type Signer's name
f Corporation, affix Corporate Seal		
	and	
Name	e of Contractor (for 3 Joint V	
	Address as prequalifie	d
Signature of Witness or Attest	By	Signature of Contractor

If Corporation, affix Corporate Seal

Attach certified copy of Power of Attorney to this sheet

LETTER OF INTENT TO PERFORM AS A SUBCONTRACTOR

	CONTRACT:	NAME OF BIDDER:
	rsigned intends to perform work in connection vecontract by the Local Public Agency as:	with the above contract upon execution of the bid and subsequent
Name	e of MBE/WBE/DBE Subcontractor	
City_	essState	Zip
	Minority Busi Women Busin	e check all that apply: ness Enterprise (MBE) tess Enterprise (WBE) Business Enterprise (DBE)
Transporta MBE/WB award of o the estima	ation. The above named subcontractor is prepar E/DBE Commitment Items sheet, in connection contract by the Local Public Agency. The above	ntractor is certified by the North Carolina Department of red to perform the described work listed on the attached in with the above contract upon execution of the bid and subsequent enamed subcontractor is prepared to perform the described work at identified on the MBE/WBE/DBE Commitment Items sheet and
	nent Total based on estimated Unit Prices and Quent Items sheet:	
	Amoun	ıt \$
Quantities completed work. The	s. This commitment total is based on estimated of the line of the	epts the Commitment Total estimated for the Unit Prices and quantities only and most likely will vary up or down as the project is uantities of work performed and accepted during the pursuance of ar amount quoted based on these estimated quantities. No non-written representations shall serve to add, delete, or modify the
		I subcontract between the two parties. A separate subcontractor ons of the bidder and the MBE/WBE/DBE subcontractor.
Affirmati	ion	
	e named MBE/ WBE/ DBE subcontractor affirmue as stated above.	ms that it will perform the portion(s) of the contract for the estimated
Name of I	MBE/ WBE/ DBE Subcontractor	Name of Bidder
Signature	e / Title	Signature / Title
Date	 	Date

State of North Carolina

Department of Transportation

Subcontractor Payment Information

Submit with Invoice To:	Division / E Address	olina Department of Tra	ansportation		
Firm Invoice No. Reference NCDOT PO / Contract Numl WBS No. (State Project No.) Date of Invoice Signed	ber				
Invoice Payer Line Item <u>Name</u> Reference	Payer Federal Tax Id	Subcontractor /Subconsultant/ Material Supplier Name	Subcontractor /Subconsultant / Material Supplier Federal Tax Id	Amount Paid To Subcontractor / Subconsultant / Material Supplier This Invoice	Date Paid To Subcontractor / Subconsultant / Material Supplier This Invoice
	Total A	Amount Paid to Subc	ontractor Firms	\$	
NOTE: - These documents are	scanned into	our Fiscal program. F	Please do not highlight	or shade the figures	
I certify that this information acc Subconsultants/Material Supplie	-		·		e to Subcontractors/
	Signatu	ure		Title	
Rev.	Print Na	ame		Date	

F-55

01/07

STATE OF NORTH CAROLINA E-VERIFY AFFIDAVIT CITY OF GREENVILLE

NOW COMES Affiant, first being sworn, deposes and says as follows:

 I have submitted a bid for contract or desire to er Greenville; 	nter into a contract with the City of
2. As part of my duties and responsibilities pursuan aware of and in compliance with the requirements of North Carolina General Statutes, to include (mark v	of E-Verify, Article 2 of Chapter 64 of the
After hiring an employee to work in the United employee through E-Verify and retain the record of the employee is employed and for one year thereaft	f the verification of work authorization while
I employ less than twenty-five (25) employees	in the State of North Carolina.
3. As part of my duties and responsibilities pursuant best of my knowledge any subcontractors employe compliance with the requirements of E-Verify, ArtiGeneral Statutes, to include (mark which applies):	d as a part of this bid and/or contract are in
After hiring an employee to work in the United authorization of said employee through E-Verify an authorization while the employee is employed and	nd retain the record of the verification of work
Employ less than twenty-five (25) employees i	n the State of North Carolina.
Specify subcontractor:	
This theday of, 2016.	
	Affiant
Sworn to and subscribed before me, this the	day of, 2016.
[OFFICIAL SEAL]	
	, Notary Public
	My Commission Expires:

NOTICE TO PROCEED (City of Greeville)

DATE:			
TO:			
PROJECT:	SR-5001CA Safe Routes to So	chools Sidewalk Ir	nprovements
hereby notific	ed to commence WORK in accordance work in accordance to the commence work in accordance to the commence work in accordance with the commence wit	dance with the AGI	dated You are REEMENT on or RK within 270 consecutive calendar
The date of C	COMPLETION of all WORK is.		
Pre-Construc	tion Conference conducted on		
		Owner: By:	J
		Signature: Title:	Project Manger
ACCEPTAN	CE OF NOTICE		
Receipt of th	e above NOTICE TO PROCEI	ED is hereby ackn	owledged by
this the	day of		_, 201
Ву			
Signature			
Title			



NORTH CAROLINA DEPARTMENT OF TRANSPORTATION SUPPLEMENTAL AGREEMENT or FORCE ACCOUNT DOCUMENTATION

SUPPLEMENT	AL AGREEMENT NO:		FORC	E ACCOUNT DO	CUMENTATION	INO:	
PROJECT NO:			FEDE	RAL AID NO: _			
COUNTY:	CONTRACT NO:						
CONTRACTO	R:						
1. Description,	location, and justification for change	:					
2. Estimation of	f quantities of work resulting from cl	nange and t	he basis of payment:				
Line Code			Negotiated or	Field C	Thange	Original Plan	
No.	Description	Unit	Contract Price	Quantity	Amount	Quantity	Amount
	Total Field Change	Amount:			Total Origina	l Plan Amount:	
	Supplemental Agreement Net Un	nderrun:		Supplem	ental Agreemen		

3. Extension of contract time (if applicable):

BASIS OF AGREEMENT BETWEEN THE NORTH CAROLINA DEPARTMENT OFTRANSPORTATION AND CONTRACTOR

- 1. The Contractor agrees to perform the work described in this Supplemental Agreement in consideration of the payment set out herein.
- 2. The terms and conditions of said contract are hereby ratified and remain in full force and effect except as modified by such Supplemental Agreement(s) as may heretofore have been entered into between the Department and the Contractor and as modified by this Supplemental Agreement.
- 3. All terms and conditions of this Supplemental Agreement are herein set out and there are no agreements relating thereto not expressed herein.
- 4. This Supplemental Agreement shall not constitute a release or waiver of any lawful claims that the Contractor has or may have against the Department under said contract pursuant to G.S. 136-29 except for the matters specifically covered herein.

In witness whereof, the Department and the Contractor have caused this Supplemental Agreement to be executed by their duty authorized representatives.

APPROVAL RECOMMENDED:		CONTRACTOR:
BY:		BY:
LOCAL GOVERNMENT AGENCY OFFICIAL		AUTHORIZED REPRESENTATIVE
DATE:		DATE:
APPROVAL RECOMMENDED:		APPROVAL GRANTED:
BY:		BY: NCDOT ENGINEER
DATE:		DATE:
FORCE ACCOUNT DOCUMENTATION		
Documentation of the authorized Force Account work	shall be complet	ted for all state and federally-funded projects.
APPROVAL GRANTED:	APPROVAL GRANTED:	
BY: RESIDENT ENGINEER	BY:	DIVISION ENGINEER
DATE:	DATE:	
FOR CONSTRUCTION AND MATERIAL	LS BRANCH	USE ONLY
Approval of the Federal Highway Administration	□is	<u> </u>
	ticipation in this reement, will be o	work, the cost of which cannot be met from Federal aid contingent upon additional
APPROVED: FEDERAL HIGHWAY ADMINISTRA	ATION	REVIEWED: CONSTRUCTION UNIT
BY:		BY:
DATE:		DATE:
COMMENTS		
CONTRACTOR OF THE CONTRACTOR O		

CHANGE ORDER

	Number			
TO:	- -	CITY OF GRE 300 WEST CI GREENVILL	ROWELL STRI	EET
PROJECT: SR-5001CA: SAFE ROUTES ORIGINAL CONTRACT AMOUNT: \$				
You are hereby notified the City of Gree contract within the provisions of the Conditions and provisions of the origin Payment Requests.	Contract Documents. T	his change is	subject to all	the terms,
Item # Description of Changes (Increa	·	Account #	Amount	
Total Contract Amount as Modified: \$ Description of Change:				
Dated:	By: Title:	City Engineer		
This instrument has been pre-audited in the Control Act.	ne manner required by th	City of Greenv le Local Govern		d Fiscal
Finance Director		City Clerk		_
Distribution: Contractor: Mail & Fax	△ Finance △ De	epartment Δ		
ACCEPTAN	NCE OF CHANGE OR	DER		
The Change described above is accepted date and return one copy to the attention of			required to sign	1,
BY:	DATE:			
TITLE:				

CONTRACTOR'S SALES TAX REPORT

N. C. State and Local Sales Taxes Paid

			Project:			
			For Period:			
			То:			
Address	Invoice Number	Date	Invoice Amount	N. C. Tax	County Tax	Name of County
_						
			TOTAL	¢	•	
			TOTAL	Ψ	1 4	
certify	that the foregoing	statement of a	nnlicable sales tax	es naid in d	connection with t	the referenced
best of my knowledge and	belief. This the	day of	ррпсавіс заісз тал	.cs paid in c	20 .	ine referenced
3	_					
L			(S	igned)		
)	, certify best of my knowledge and	, certify that the foregoing pest of my knowledge and belief. This the_	, certify that the foregoing statement of a pest of my knowledge and belief. This the day of	Address Invoice Number Date Invoice Amount TOTAL , certify that the foregoing statement of applicable sales tax day of L (S	Address Invoice Number Date Invoice Amount N. C. Tax TOTAL \$, certify that the foregoing statement of applicable sales taxes paid in contest of my knowledge and belief. This theday of	Address Invoice Number Date Invoice Amount N. C. Tax County Tax TOTAL \$ \$ certify that the foregoing statement of applicable sales taxes paid in connection with the sest of my knowledge and belief. This theday of

CONTRACTOR'S AFFIDAVIT RELEASE OF LIEN AND WAIVER OF CLAIM

Α	TE OF:	COUNTY OF:				
	(Name)	(Title)				
		, being first duly sworn deposes	and says that:			
	(Contractor)					
	The undersigned is authorized to execubehalf of the Contractor and has person					
	This Affidavit, Release of Lien and W following project:	niver of Claim is made concerning	the construction of the			
	Project Name: SR-5001CA Safe Rout	es to Schools Sidewalk Improver	ments			
	Project No.:					
	All payrolls, material bills, sales tax, so insurance, and all other liabilities and from the above-described project have	axes owed by the Contractor and a				
	No liens or claims exists in favor of an subcontractor furnishing materials or l					
	Notwithstanding the foregoing, if the cubic subject to any claim or lien which arise any liability described above, the Contharmless for any amount which the Cisettle such claim and further will pay to incurred in connection therewith;	es in any manner from the failure of ractor will indemnify and hold the y of Greenville is required to pay t	of the Contractor to pay City of Greenville to discharge such lien or			
	All claims, suits, and proceedings of e project against the City of Greenville,	•	C			
	The Contractor releases and waives an Contractor may have against the City of the above-described project.	• • • • • • • • • • • • • • • • • • • •	•			
	(Contractors Signature)					
	Sworn to and subscribed before me(Title(Date)	ay of, 200_			
	Notary Public My Commission Expires	(Date)				
	My Commission Expires	(Date)				

APPENDIX

U.S. ARMY CORPS OF ENGINEERS

WILMINGTON DISTRICT

Action ID. **SAW-2016-00678** County: **Pitt**

NO DEPARTMENT OF THE ARMY AUTHORIZATION REQUIRED

Property Owner: Scott Godefroy

City of Greenville

Address: Post Office Box 7207

Greenville, NC, 27834

Telephone Number: (252) 329-4522

Size and Location of Property (waterbody, road name/number, town, etc.): The project area will be roughly a half acre in size located on the north side of East 5th Street adjacent to Greens Mill Run in the town of Greenville in Pitt County, North Carolina.

<u>Description of Activity</u>: <u>The project will include the installation of a pedestrian bridge spanning</u> <u>Greens Mill Run adjacent to 5th Street.</u>

Your work as proposed does not require Department of the Army authorization for the following reason(s):

X	There are no jurisdictional waters or wetlands within the boundaries of the property. The proposed project does not impact jurisdictional waters or wetlands.
_	The proposed project is exempt from Department of the Army regulation. Specify:

This Department of the Army determination does not relieve the permittee of the responsibility to obtain any other required Federal, State, or local approvals/permits. The permittee may need to contact appropriate State and local agencies before beginning work.

For any activity within the twenty coastal counties, before beginning work, you must contact the N.C. Division of Coastal Management in Washington, North Carolina, at (252) 956-6481 to discuss any required State authorization.

Any changes in the above described work must be coordinated with the Corps of Engineers prior to commencement. If you have any questions regarding the Corps of Engineers regulatory program, please contact **Kyle Barnes** at telephone number 910-251-4584 or Kyle.W.Barnes@usace.army.mil.

Regulatory Project Manager Signature_	

Date: April 8, 2016

The Wilmington District is committed to providing the highest level of support to the public. To help us ensure we continue to do so, please complete our Customer Satisfaction Survey, located online at http://regulatory.usacesurvey.com/

SAW-2016-00678

Copy Furnished:

Bryan Fagundus
ARK Consulting Group, PLLC.
3280Charles Blvd
Greenville, NC 27858





DONALD R. VAN DER VAART

S. JAY ZIMMERMAN

Director

June 27, 2016

DWR # 16-0488 Pitt County

City of Greenville Attn: Mr. Scott Godefroy PO Box 7207 Greenville, NC 27834

Subject:

AUTHORIZATION CERTIFICATE PER THE TAR-PAMLICO RIPARIAN BUFFER PROTECTION

RULES (15A NCAC 02B .0259) WITH ADDITIONAL CONDITIONS
City of Greenville Safes Routes to Schools Sidewalk Improvements

Dear Mr. Godefroy:

You have our approval for the impacts listed below for the purpose described in your application dated April 19, 2016, received by the Division of Water Resources (Division) on May 13, 2016 with additional information received on June 21, 2016. Please note that you should get any other federal, state or local permits before proceeding with your project, including those required by (but not limited to) Sediment and Erosion Control, Non-Discharge, and Water Supply Watershed regulations. This Authorization Certificate shall expire five (5) years from the date of this letter.

This approval requires you to comply with the following additional conditions:

1. The following impacts are hereby approved provided that all of the other specific and general conditions of the Buffer Rules are met. No other impacts are approved, including incidental impacts [15A NCAC 02B. 0259(8)].

Type of Impact	Amount Approved (units) Permanent	Amount Approved (units) Temporary	Plan location/ Reference Attached
Buffers – Zone 1			
B1 (Pedestrian Bridge Abutements)	120 (square feet)	0 (square feet)	4
B2/B3 (Clearing for Pedestrian Bridge Installation/ Grading with Rip Rap Slopes Stabilization for Pedestrian Bridge Installation)	*2,219 (square feet)	0 (square feet)	Sheet C-1

B4 (Sidewalk/Greenway Installation)	76 (square feet)	0 (square feet)	Sheet C-1
Buffers – Zone 2			
B1 (Pedestrian Bridge Abutements)	120 (square feet)	0 (square feet)	6 8-
B2/B3 (Clearing for Pedestrian Bridge Installation/Grading with Rip Rap Slopes Stabilization for Pedestrian Bridge Installation)	1,814 (square feet)	0 (square feet)	Sheet C-1
B4 (Sidewalk/Greenway Installation)	301 (square feet)	0 (square feet)	

2. Diffuse Flow

An additional condition is that all stormwater shall be directed as diffuse flow at non-erosive velocities through the protected stream buffers and will not re-concentrate before discharging into the stream as identified within 15A NCAC 2B .0259(5).

- 3. The Permittee shall replant the vegetation within temporarily disturbed areas associated with this project in an "in kind" manner immediately following construction. (Example: Disturbed areas with pre-existing grassed lawns must be replanted with grass. Disturbed areas with pre-existing trees or woody vegetation must be replanted with trees and woody vegetation. Disturbed areas with pre-existing forest vegetation must be replanted with forest vegetation including at least two different native hardwood tree species at a density sufficient to provide 260 trees per acre at maturity. This density can usually be achieved by planting approximately 360 (11 x 11 spacing) to 538 (9 x 9 spacing) trees per acre.) Restoration of trees/shrubs/forest must be completed by the first subsequent planting season (November 1 through March 30). Note, if the tree plantings do not survive, they will need to be replaced such that the density is sufficient to provide 320 trees per acre at maturity. [15A NCAC 02H .0507 (c), 15A NCAC 02H .0506 (b)(3), and 15A NCAC 02B .0259 (6)]
- 4. This approval is for the purpose and design described in your application. The plans and specifications for this project are incorporated by reference as part of the Authorization. If you change your project, you must notify the Division and you may be required to submit a new application package with the appropriate fee. If the property is sold, the new owner must be given a copy of this approval letter and Authorization and is responsible for complying with all conditions. [15A NCAC 02B .0507(d)(2)]
- 5. This approval and its conditions are final and binding unless contested. {G.S. 143-215.5}

This Buffer Authorization can be contested as provided in Articles 3 and 4 of General Statute 150B by filing a written petition for an administrative hearing to the Office of Administrative Hearings (hereby known as OAH). A petition form may be obtained from the OAH at http://www.ncoah.com/ or by calling the OAH Clerk's Office at (919) 431-3000 for information.

CITY OF GREENVILLE ATTN: MR. SCOTT GODEFROY DWR# 16-0488 BUFFER APPROVAL Page 3 of 3

Within sixty (60) calendar days of receipt of this notice, a petition must be filed with the OAH. A petition is considered filed when the original and one (1) copy along with any applicable OAH filing fee is received in the OAH during normal office hours (Monday through Friday between 8:00am and 5:00pm, excluding official state holidays).

The petition may be faxed to the OAH at (919) 431-3100, provided the original and one copy of the petition along with any applicable OAH filing fee is received by the OAH within five (5) business days following the faxed transmission.

Mailing address for the OAH:

If sending via US Postal Service:

If sending via delivery service (UPS, FedEx,

etc):

Office of Administrative Hearings 6714 Mail Service Center Office of Administrative Hearings 1711 New Hope Church Road

Raleigh, NC 27699-6714

Raleigh, NC 27609-6285

One (1) copy of the petition must also be served to DENR:

Sam H. Hayes, General Counsel Department of Environmental Quality 1601 Mail Service Center Raleigh, NC 27699-1601

This letter completes the review of the Division under the Tar-Pamlico Riparian Buffer Rules as described in 15A NCAC 02B .0259. Please contact Anthony Scarbraugh at 252-948-3924 or anthony.scarbraugh@ncdenr.gov if you have any questions or concerns.

Sincerely,

Robert Tankard, Assistant Regional Supervisor Water Quality Regional Operations Section Division of Water Resources, NCDEQ

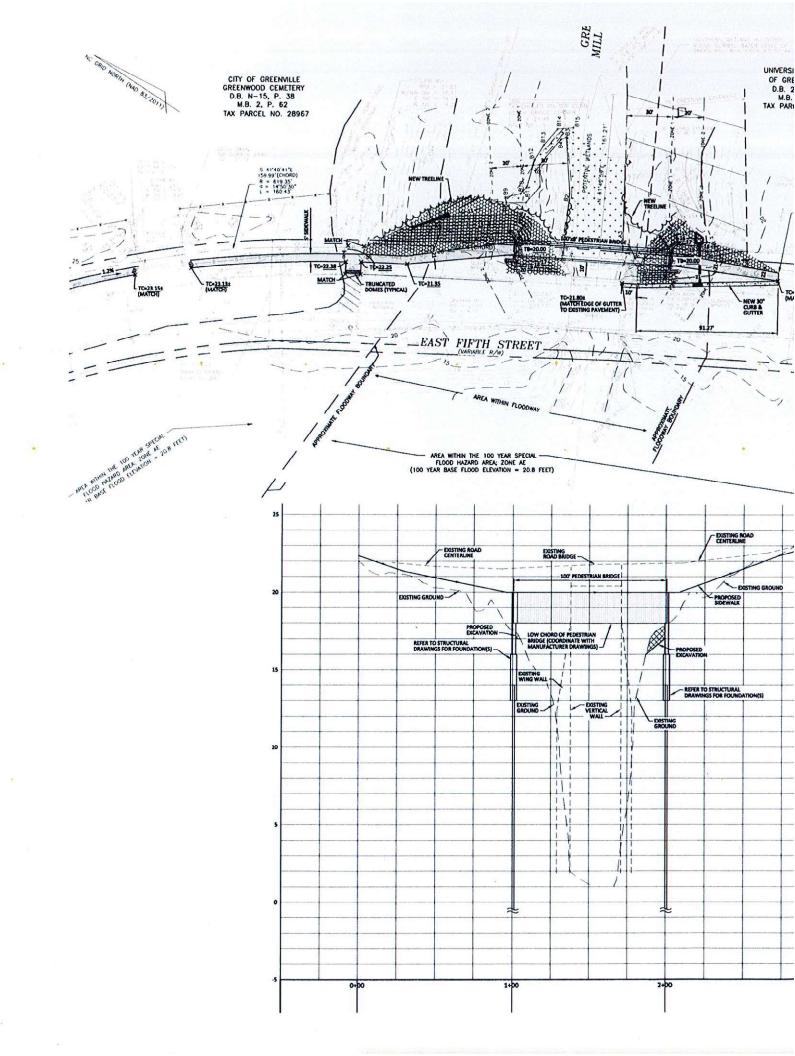
cc: Kyle Barnes, USACE Washington Regulatory Field Office (via email)

Laserfiche

File

Samir Dumpor, DELMR WaRO (via email)

Bryan Fagundus, Ark Consulting Group, PLLC (via email: bryan@arkconsultinggroup.com)



Pat McCrory, Governor Frank L. Perry, Secretary

Michael A. Sprayberry, Director

March 16, 2016

Billy Lee Merrill, PLS, CFM City of Grenville City Surveyor 1500 Beatty Street Greenville, NC 27834

Subject: No-Rise Certification for Proposed Pedestrian Bridge over Green Mill Run, City of Greenville, Pitt County

Dear Mr. Merrill:

The North Carolina Department of Public Safety Division of Emergency Management Risk Management National Flood Insurance Program (NCNFIP) staff has reviewed the No-Rise Certification for the proposed pedestrian bridge over Green Mill Run immediately downstream of the 5th Street Bridge along Green Mill Run prepared by Andrew M. Howell, P.E., SEPI Engineering and Construction Inc., dated February 23, 2016. The report was received in this office on March 7, 2016.

Based on the information provided, the NCNFIP review indicates the report meets the requirements of the Federal Emergency Management Agency's (FEMA) guidance for a no-rise certification. The NCNFIP finds no objection to the conclusion of no increase in base flood elevation or floodway elevation as contained in the report.

The No-Rise Certification Study is used to measure impacts due to the proposed development within the floodway of Green Mill Run. It should not be used to establish base flood elevations.

A floodplain development permit issued by the City of Greenville will be required prior to starting work.

If you have any questions or concerns with the items herein, please feel free to contact me at (919) 825-2300, by email at dan.brubaker@ncdps.gov or at the address shown on the footer of this document.

MAILING ADDRESS: 4218 Mail Service Center Raleigh NC 27699-4218 www.ncfloodmaps.com



GTM OFFICE LOCATION: 4105 Reedy Creek Road Raleigh, NC 27607 Telephone: (919) 825-2341 Fax: (919) 825-0408 Sincerely,

John D. Brubaker, P.E., CFM

NFIP Engineer Risk Management

cc: Tom Langan, Engineering Supervisor John Gerber, NFIP State Coordinator

> SEPI Engineering and Construction, Inc. Andrew M. Howell, P.E. 1025 Wade Avenue Raleigh, NC 27605

File

5th Street Pedestrian Bridge East 5th Street Greenville, North Carolina February 9, 2016 Project No. 72155061

Prepared for:

Ark Consulting Group, PLLC Greenville, NC

Prepared by:

Terracon Consultants, Inc. Winterville, North Carolina

terracon.com



Environmental Facilities Geotechnical Materials

February 9, 2016



Ark Consulting Group, PLLC 3280 Charles Boulevard Suite B Greenville, NC 27858

Attn: Mr. Scott T. Anderson, PE

Principal

Re: Revised Geotechnical Engineering Report

5th Street Pedestrian Bridge

East 5th Street Greenville, NC

Terracon Project No. 72155061

Dear Mr. Anderson:

Terracon Consultants, Inc. (Terracon) has completed the geotechnical engineering services for the above referenced project. This study was performed in general accordance with our proposal P72150221, dated July 23, 2015.

This revised report presents the findings of the subsurface exploration and provides geotechnical recommendations concerning earthwork and the design and construction of foundations for the proposed pedestrian bridge.

We appreciate the opportunity to be of service to you on this project. Materials testing services are provided by Terracon. We would be pleased to discuss these services with you. If you have any questions concerning this revised report, or if we may be of further service, please contact us.

Sincerely,

Terracon Consultants, Inc.

Andrew J. Gliniak, P.E. Geotechnical Project Engineer Registered NC 042183 Carl F. Bonner, P.E.
Office Manager / Principal

Reviewed By: Barney C. Hale, PE

Enclosures



Terracon Consultants, Inc. 314 Beacon Drive Winterville, North Carolina 28590
P [252] 353 1600 F [252] 353 0002 Terracon.com NC Registration Number F-0869

Revised Geotechnical Engineering Report
5th Street Pedestrian Bridge Greenville, North Carolina
February 9, 2016 Terracon Project No. 72155061



TABLE OF CONTENTS

FVF(`! ! T !\/⊏	CLIMANAA	DV			Page
1.0	_					
2.0				N		
•	2.1	_	_			
	2.2	-	=	Description		
3.0	SUB			ONS		
	3.1	Typical	Profile			2
	3.2	Ground	dwater			2
4.0	REC	OMMEND	DATIONS F	OR DESIGN AND CONST	TRUCTION	3
	4.1	Geotec	chnical Con	siderations		3
	4.2	Earthw	ork			4
		4.2.1	Compaction	n Requirements		5
		4.2.2	Grading ar	d Drainage		5
		4.2.3	Constructi	on Considerations		5
	4.3	Timber	& Concrete	Pile Foundations		6
		4.3.1	Design Re	commendations		6
		4.3.2	Construction	on Considerations		7
	4.4	Augere	ed, Cast-In-I	Place (ACIP) Pile Foundat	ions	8
	4.5			tions		
5.0	GEN	ERAL CC	OMMENTS.			11
APPE	ENDIX A	A – FIELI	D EXPLOR	ATION		
	Exhib	oit A-1		Site Location Plan		
		oit A-2		Boring Location Plan		
		oit A-3		Field Exploration Des	scription	
	Exhibits A-4 and A-5		Boring Log			
APPE			ORATORY			
		oits B-1		Laboratory Test Desc	•	
	Exhib	oits B-2 th	nru B-3	Laboratory Test Data	a	
APPE	ENDIX (C – SUPF	PORTING I	OCUMENTS		

Exhibit C-1

Unified Soil Classification System Exhibit C-2

General Notes

5th Street Pedestrian Bridge Greenville, North Carolina February 9, 2016 Terracon Project No. 72155061



EXECUTIVE SUMMARY

The following items represent a brief summary of the findings of our subsurface exploration and recommendations for the proposed pedestrian bridge to be located over the creek Green Mill Run along E 5th Street in Greenville, North Carolina. Two borings were advanced to depths of about 50 feet below the existing ground surface.

- The borings encountered medium dense near surface layer of soil underlain by very loose to loose sand and very soft clay to depths of about 15 feet below the ground surface. These loose/soft soils were underlain by denser sands.
- Concrete or timber piles installed to a depth of about 25 feet below the existing ground surface and pre-drilling to a depth of about 5 feet is recommended. However, piles could have trouble penetrating the denser sands encountered in Boring B-2 and pre-drilling to a minimum depth of 20 feet could be required.
- We understand there is a concern with potential damage due to the existing 27 inch gravity sewer outfall due to pile driving vibrations. Augered, cast-In-place (ACIP) piles with a 16 inch diameter installed to depths of 20 to 25 feet using the non-displacement method could be selected to address the concern with vibrations.
- The steeper fill side slope on the northern side of the creek has the potential for surficial slope failures and erosion. Fill side slopes steeper than 2H:1V such as those on the northern side of the creek should be flattened, reinforced, retained, or a combination of these approaches to reduce surficial slope failures. Terracon should be contacted to assist with the design of such a system. The existing slopes at the toe of the proposed fills should be cut into a minimum of 5 feet horizontally to bench the proposed fill into the existing slope.
- Erosion control matting that anchors to the face of the slopes should be used on all fill slopes to help prevent erosion.
- Performing earthwork and construction operations during warmer periods of the year (May through October) will reduce the potential for problems associated with unstable subgrades.
- After stripping topsoil, a representative of the geotechnical engineer should at a minimum use a combination of visual assessment and probing with a rod to determine the suitability of soils to support the proposed fill and sidewalks. Localized stabilization measures and undercutting could be required.
- We recommend Terracon be retained for observation and testing of construction materials at the site. This includes pile installation observation and testing the proposed fill for compaction.

5th Street Pedestrian Bridge Greenville, North Carolina February 9, 2016 Terracon Project No. 72155061



This summary should be used in conjunction with the entire report for design purposes. Details were not included or fully developed in this section, and the report must be read in its entirety for a comprehensive understanding of the items contained herein. The section titled **GENERAL COMMENTS** should be read for an understanding of report limitations.

REVISED GEOTECHNICAL ENGINEERING REPORT 5TH SREET PEDESTRIAN BRIDGE E 5TH STREET

GREENVILLE, NORTH CAROLINA

Terracon Project No. 72155061 February 9, 2016

1.0 INTRODUCTION

We have completed the revised geotechnical engineering report for the proposed pedestrian bridge to be located over Green Mill Run creek along E 5th Street in Greenville, North Carolina. Two borings were advanced to depths of about 50 feet below the existing ground surface. Logs of the borings along with a site location plan and a boring location plan are included in Appendix A of this report.

The purpose of these services is to provide information and geotechnical engineering recommendations relative to:

- Subsurface Soil Conditions
 - Groundwater Conditions De
- Earthwork

- Seismic Considerations
 - Deep Foundation recommendations

2.0 PROJECT INFORMATION

2.1 Project Description

ITEM	DESCRIPTION		
Site Location	See Appendix A, Exhibit A-1, Site Location Plan		
Site layout	See Appendix A, Exhibit A-2, Boring Location Plan		
Site GPS	Latitude: 35.6048° Longitude: -77.3409°		
Structure	The project includes a wooden pedestrian bridge with an approximately 140 foot span. The pedestrian bridge is part of a larger sidewalk improvement project.		
Bridge Construction	The bridge end bents will incorporate a deep foundation system. The bridge will be prefabricated and assembled and installed on site.		
	Dead Load = 35,800 pounds on each end bent.		
Maximum loads	Uplift less than dead load.		
waxiiiuiii loaus	Longitudinal Load= 5,370 pounds on each end bent.		
	Horizontal Load = 18,785 pounds on each end bent.		

5th Street Pedestrian Bridge Greenville, North Carolina February 9, 2016 Terracon Project No. 72155061



2.2 Site Location and Description

ITEM	DESCRIPTION
Location	The proposed pedestrian bridge will be located over Green Mill Run creek along the north side of East 5 th Street in Greenville, NC.
Existing	Undeveloped on the northern side of Green Mill Run. A concrete drainage flume from an adjoining parking lot is located on the southern side of Green Mill Run creek.
improvements	A 27" gravity sanitary sewer outfall is located about 35 to 40 feet from the nearest proposed foundation.
Current ground cover	Weeds and wooded.
Existing topography	Slopes downwards towards the north and into Green Mill Run on a slope of about 2 horizontal to 1 vertical (2H:1V).
O	Up to 7 feet of fill on the northern approach to the bridge on slopes from 1H:1V to 2H:1V.
Grading	About 4 feet of fill on the southern approach to the bridge on slopes of 2H:1V.
	Less than 1 foot of cut is expected.

3.0 SUBSURFACE CONDITIONS

3.1 Typical Profile

Based on the results of the boring, subsurface conditions on the project site can be generalized as an upper stratum of very loose to medium dense clay and sand to depths of about 13 feet below the ground surface. Very loose sand was encountered in Boring B-2 from depths of 6 to 13 feet. The soils below a depth of 13 to 23 feet were mostly medium dense to very dense sands.

Laboratory tests for water content, Atterberg limits, and grain size were conducted on selected soil samples. The test results are presented in the Appendix B of this report. For a comprehensive description of the conditions encountered in the borings, refer to the boring logs in Appendix A of this report.

3.2 Groundwater

Mud rotary drilling techniques were used to advance the borings. Groundwater was encountered at about 12 to 13 feet below the ground surface while drilling.

The groundwater level can change due to the water level in the creek, seasonal variations in the amount of rainfall, runoff and other factors not evident at the time the borings were performed.

5th Street Pedestrian Bridge Greenville, North Carolina February 9, 2016 Terracon Project No. 72155061



The possibility of groundwater level fluctuations should be considered when developing the design and construction plans for the project.

4.0 RECOMMENDATIONS FOR DESIGN AND CONSTRUCTION

4.1 Geotechnical Considerations

Piles are recommended because of soft/loose soils at the end bents and the significant lateral loads applied to the bridge. The borings encountered a near surface layer of medium dense soil underlain by very loose to loose sand and very soft clay to depths of about 15 feet below the ground surface. The soft/loose soils were underlain by denser sands. Piles should be installed to depths of about 25 feet below the existing ground surface.

We understand there is a concern with potential damage due to the existing 27 inch gravity sewer outfall due to pile driving vibrations. Augered, cast-In-place (ACIP) piles with a 16 inch diameter installed to depths of 20 to 25 feet using the non-displacement method could be selected to address the concern with vibrations. However, the existing sewer line is more than 30 feet away from the proposed bridge foundations and vibrations from driven piles are not anticipated to adversely affect the sewer line. If driven piles are selected, vibration monitoring at the surface should be utilized during pile driving. If a vibration threshold of 1.5 inches per second is exceeded, pile driving should be re-evaluated.

The driven timber or concrete piles should be pre-drilled to a depth about 5 feet below the ground surface to facilitate driving through the denser surficial soils. Deeper pre-drilling to depths of about 20 feet could be required to penetrate the denser soils in Boring B-2. The auger used to pre-drill the piles should not be larger than the pile diameter to ensure good contact with the surrounding soils a full development of lateral capacity. The layout of the piles perpendicular to the center line of the bridge will create a pile group effect and reduce the lateral capacity of individual piles.

We understand 4 to 7 feet of approach fill will be required near the end bents. The existing slopes at the toe of the proposed fills should be cut into a minimum of 5 feet horizontally to bench the proposed fill into the existing slope. The side slopes steeper than 2H:1V such as those on the northern side of the creek should be flattened, reinforced, retained, or a combination of to prevent surficial slope failures. Terracon should be contacted to assist with the design of such a system. Erosion control matting that anchors to the face of the slopes should be used on all fill slopes to help prevent erosion.

After stripping, a representative of the geotechnical engineer should at a minimum use a combination of visual assessment and probing with a rod to determine the suitability of the subgrades prior to placing fill or sidewalks. Localized stabilization measures and undercutting could be required.

5th Street Pedestrian Bridge Greenville, North Carolina February 9, 2016 Terracon Project No. 72155061



A more complete discussion of these points and additional information is included in the following sections.

4.2 Earthwork

Site preparation should begin with the complete removal of surface vegetation and topsoil in the footprint of the proposed fill, end bents, and sidewalks. Based on site observations during the drilling process, topsoil should be stripped to a depth of approximately 12 inches. A Terracon representative should field verify the stripping depth during construction. Topsoil could be reused in areas of the site to be landscaped. Topsoil should not be used as structural fill or backfill.

The existing slopes at the toe of the proposed fills should be cut into a minimum of 5 feet horizontally to bench the proposed fill into the existing slope. The steeper fill slope on the northern side of the creek should be flattened, reinforced, retained, or a combination of to prevent surficial slope failures.

After stripping, the subgrades should be evaluated. This is an essential part of the construction process. A representative of the geotechnical engineer should at a minimum use a combination of visual assessment and probing with a rod to determine the suitability of the subgrade soils to support the proposed fill and sidewalks. Excessively soft, loose, or wet bearing soils should be overexcavated to a depth recommended by the geotechnical engineer.

Engineered fill should meet the following material property requirements:

Fill Type 1, 2	USCS Classification	Acceptable Location for Placement	
	Sands: SP, SC, SM	All locations and elevations except behind retaining walls.	
Imported Saila	Clay: CL	ļ	
Imported Soils	Sands: SP, SC, SM	All locations and elevations	
	With fines < 15%		
	Sands: SP-SM, SC, SM	All locations and elevations except behind retaining walls.	
On-site Soils	Clay: CL		
On-site Solls	Sands: SP-SM, SC, SM	All locations and elevations.	
	With fines < 15%	All locations and elevations.	

- Controlled, compacted fill should consist of approved materials that are free of organic matter and debris. Frozen material should not be used, and fill should not be placed on a frozen subgrade. A sample of each material type should be submitted to the geotechnical engineer for evaluation.
- 2. Sands with fines content over 15 percent should not be used behind retaining walls to prevent hydrostatic pressure from developing on the walls.

5th Street Pedestrian Bridge Greenville, North Carolina February 9, 2016 Terracon Project No. 72155061



4.2.1 Compaction Requirements

We recommend that the fill be placed as recommended in the following table:

ITEM	DESCRIPTION
Fill Lift Thickness	9-inches or less in loose thickness (4" to 6" lifts when hand-operated equipment is used).
Compaction Requirements ¹	Compact to a minimum of 95% of the materials standard Proctor maximum dry density (ASTM D 698). ²
Moisture Content – Structural Fill	Within the range of -2% to +2% of optimum moisture content as determined by the standard Proctor test at the time of placement and compaction.

- Engineered fill should be tested for moisture content and compaction during placement. If in-place
 density tests indicate the specified moisture or compaction limits have not been met, the area
 represented by the tests should be reworked and retested as required until the specified moisture
 and compaction requirements are achieved.
- 2. It is not necessary to achieve 95% compaction on the existing ground prior to placing fill or constructing sidewalks. However, the subgrade should evaluated by a representative of the geotechnical engineer prior to placing fill or constructing sidewalks.

4.2.2 Grading and Drainage

During construction, grades should be sloped to promote runoff away from the construction area. Final surrounding grades should be sloped away from the structure on all sides to prevent ponding of water. Erosion control matting that anchors to the face of the slopes should be placed on all fill slopes to help prevent erosion.

4.2.3 Construction Considerations

Performing earthwork operations during warmer periods of the year (May through October) will reduce the potential for problems associated with unstable subgrades. Site drying conditions are typically enhanced when it is warm. The moisture sensitivity of the on-site soils does not preclude performing earthwork at other times of the year, but does lead to an increased potential for having to perform overexcavation and replacement or some other form of remedial work.

We understand the majority of the approach fill will be placed beyond the end bents. Downdrag is not anticipated on the piles since minimal fill is planned at the end bents. A delay period should be observed prior to driving piles after placing the fill if this is not the case.

The site should be graded to prevent ponding of surface water on the prepared subgrades or in excavations. If the subgrade should become frozen, desiccated, saturated, or disturbed, the affected material should be removed or these materials should be scarified, moisture conditioned, and recompacted.

5th Street Pedestrian Bridge Greenville, North Carolina February 9, 2016 Terracon Project No. 72155061



As a minimum, all temporary excavations should be sloped or braced as required by Occupational Safety and Health Administration (OSHA) regulations to provide stability and safe working conditions. Temporary excavations will potentially be required during grading operations. The grading contractor, by his contract, is usually responsible for designing and constructing stable, temporary excavations and should shore, slope or bench the sides of the excavations as required, to maintain stability of both the excavation sides and bottom. All excavations should comply with applicable local, state and federal safety regulations, including the current OSHA Excavation and Trench Safety Standards.

The geotechnical engineer should be retained during the construction phase of the project to observe earthwork and to perform necessary tests and observations during subgrade preparation; placement and compaction of controlled compacted fills; and backfilling of excavations.

4.3 Timber & Concrete Pile Foundations

4.3.1 Design Recommendations

We recommend supporting the bridge on treated timber piles or square concrete piles. An embedment depth of 25 feet is anticipated. However, piles could have trouble penetrating the denser sands encountered in Boring B-2 and pre-drilling to a 20 feet minimum embedment depth could be required. The lateral capacity of the piles could require reduction if the piles do not meet the target depth of 20 feet due to driving resistance. Static pile analyses were used to estimate axial compressive load capacity of a single vertical pile based on a factor of safety of 2 for compression. The compressive capacity is developed primarily from skin friction but includes a contribution of end bearing. The design capacities for the piles are shown on the following table.

Description	Design Axial Capacity Compressive (tons) at minimum 25 feet of embedment.
Timber Pile with 8 inch minimum tip diameter	15
12 Inch Square Concrete Piles	40

A lateral load capacity was estimated using a computer generated L-Pile analysis. We have assumed a free-head boundary condition (pile top free to rotate) for a lateral load applied to the top of the pile at the ground surface and a maximum allowable lateral deflection of 1/2-inch. A higher design lateral capacity can be achieved if the pile is allowed to have a higher deflection or if the pile to cap connection is designed to create a "fixed head" condition in which the top of the pile can translate but is not allowed to rotate. Typically, the true condition is between these two design assumptions. For piles acting as a group, the lateral capacity of an individual trailing pile should be reduced by about 30% to consider group effects. A layout of the piles perpendicular to the center line of the bridge should be considered to reduce a pile group effect. Based on the above assumptions, we recommend piles that are installed to a minimum depth of 20 feet are designed for the lateral capacities shown on the following table:

5th Street Pedestrian Bridge Greenville, North Carolina February 9, 2016 Terracon Project No. 72155061



	Pile top condition	
Description	Fixed Head (kips)	Free Head (kips)
Timber Pile with 8 inch minimum tip diameter	4.6	1.8
12 Inch Square Concrete Piles	16.2	6.3

The piles should be spaced on-center no closer than the three times the pile butt diameter; a center-to-center spacing of approximately 3 feet. The minimum spacing should be maintained to prevent the pile group compression load capacity from being significantly less than the summation of individual pile capacities. This spacing restriction also serves to limit surface heave and to reduce the possibility of damaging previously installed piles.

Timber piles should be Southern Yellow Pine and CCA pressure treated in accordance with the requirements of AWPA C3.

4.3.2 Construction Considerations

We recommend pre-drilling about 5 feet below the ground surface to facilitate driving through the denser surficial soils. Piles could have trouble penetrating the denser sands encountered in Boring B-2 and pre-drilling to the 20 feet minimum embedment depth could be required.

Pre-drilling should be completed with an auger slightly smaller than the piles to ensure a good bond against the soils to resist lateral loads.

In our opinion, that field monitoring of the pile installation is a direct extension of the design process. Pile installation techniques must be observed, weighed against the pile installation criteria and driving resistance recorded and evaluated to determine the acceptance of each pile.

Due to the proximity of an existing sewer line we recommend monitoring vibration during pile driving. If a vibration threshold of 1.5 inches per second is exceeded, pile driving should be reevaluated.

The timber piles should be driven with a hammer with a minimum energy rating of 15,000 foot-pounds. Concrete piles should be driven with a hammer with a minimum energy rating of 22,000 foot-pounds. Installation of the piles should be observed by a qualified geotechnical engineer or technician.

We recommend dynamic driving criteria required for the recommended design capacity be developed once the rated energy of the hammer is known. The driving resistance may be determined by either the Engineering News Record Formula or by a wave equation driving analysis performed by the geotechnical engineer.

Driving should be terminated immediately if refusal (i.e., 4 blows per inch for timber) is reached to reduce damaging the piles. In the event the driving criteria are not being reached during the

5th Street Pedestrian Bridge Greenville, North Carolina February 9, 2016 Terracon Project No. 72155061



installation of an individual pile, we recommend the pile be left 2 to 3 feet high to allow a "re-strike" the following day. The development of the pile skin friction may be delayed by the build-up of pore water pressures in the soil during driving.

The installation of a pile foundation system should be in accordance with the local and state building code requirements. In addition, pile installation should be monitored by the Geotechnical Engineer's representative. In general, the representative should:

- 1. Prepare criteria for final driving.
- 2. Be present continuously during installation.
- 3. Record the dimensions of each pile, locate, and report obvious defects.
- 4. Count and record the blows for each foot of driving, and the final 6 inches.
- 5. Record energy rating of hammer.
- 6. Have knowledge of soil conditions at the site and the minimum required penetration of each pile.
- 7. Be cognizant of intended support mechanisms of piles on which to base acceptance or rejection, the need to pre-drill, or evaluating the presence of obstructions.
- 8. Have authority to suspend driving when unanticipated difficulties or conditions are encountered.

4.4 Augered, Cast-In-Place (ACIP) Pile Foundations

Alternatively, 16 inch diameter augered, cast-in-place piles (ACIP), installed using a non-displacement method and extending to a depth of 20 to 25 feet below the existing grades, would be expected to develop a design compressive capacity of 45 tons per pile. A factor of safety (FS) for compressive capacity of 2 was applied to determine the design compressive capacity. An ACIP pile obtains most of its capacity in friction, since the concrete is cast directly against the soil over the entire pile length. End bearing also contributes to the pile capacity. Reinforcing steel can be added to the pile to provide lateral load (i.e. bending) resistance.

A lateral load capacity was estimated using a computer generated L-Pile analysis. We have assumed a free-head boundary condition (pile top free to rotate) for a lateral load applied to the top of the pile at the ground surface and a maximum allowable lateral deflection of 1/2-inch. A higher design lateral capacity can be achieved if the pile is allowed to have a higher deflection or if the pile to cap connection is designed to create a "fixed head" condition in which the top of the pile can translate but is not allowed to rotate. Typically, the true condition is between these two design assumptions. Reductions in lateral design capacity may be required in pile groups depending on actual layout of the piles. The lateral capacity of the ACIP would be expected to develop a design capacity of 7 kips for a free head condition and 14 kips for a fixed head condition.

We recommend ACIP piles have an on-center spacing of at least three times the pile diameter. The minimum spacing should be maintained to prevent the pile group compression load capacity from being significantly less than the summation of individual pile capacities. This spacing

5th Street Pedestrian Bridge Greenville, North Carolina February 9, 2016 Terracon Project No. 72155061



restriction also serves to reduce the possibility of damaging previously installed piles. ACIP piles should not be installed within six pile diameters center-to-center of a pile filled with concrete within the previous 24 hours.

Since ACIP piles cannot be inspected after construction, the use of proper installation procedures is important. It is critical that a sufficient volume of grout be continuously pumped at sufficient pressure to prevent suction from developing as the drilling tool is withdrawn from the excavation. Suction can cause the mixing of soil and grout, disturbance of bearing soils, and 'hour-glassing' or collapse of the drilled hole. Improper grout injection and auger withdrawal techniques often result in low capacity ACIP piles or structural failures of the pile grout column.

The grout should be pumped with sufficient pressure and the drilling tool be withdrawn slowly enough to keep the portion of the excavation not supported by the tool from caving and to allow lateral penetration of the grout into soft or porous zones of soil. This process is especially important in loose sand and soft clay below the groundwater level. A pressure head of at least 10 feet of grout above the injection point should be maintained at all times during tool withdrawal so the grout will have a displacing action and resist the movement of loose material into the hole. The tool withdrawal rate should not exceed 15 feet per minute. This method of placement should be used at all times regardless of whether the sidewall soils are sufficiently stable to retain their shape without support from the tool.

The grout properties are critical in achieving a well-constructed pile which performs adequately. The grout should include additives that adequately control setting shrinkage. The grout must be fluid enough to be pumped easily and must flow without excessive pressure losses. Section 1810.3.1 of the North Carolina State Building Code limits the design compressive capacity of ACIP piles to 25% of the 28 day compressive strength of the grout. The grout strength and structural integrity of the pile section should be reviewed in conjunction with applicable codes and the expected load conditions. We recommend a minimum 28-day compressive strength of 3,500 psi for the grout used to construct the piles. If the pile length to diameter ratio will exceed 30, Section 1810.4.2 of the North Carolina code requires the installation of the pile foundation be performed under the direct supervision of a registered design professional knowledgeable in the field of soil mechanics and pile foundations.

ACIP piles may be reinforced with single rods or reinforcing bar cages. All reinforcing should be inserted before grout set occurs, normally within 10 minutes after the augers are withdrawn. The reinforcing steel should be placed in the center of the pile and plumb to avoid having it protrude from the grout into the soil. Since flexible reinforcing rods are difficult to center, they should be installed with centering devices.

5th Street Pedestrian Bridge Greenville, North Carolina February 9, 2016 Terracon Project No. 72155061



Due to the inability to visually inspect ACIP piles, we recommend the geotechnical engineer's representative be retained to observe the contractor's installation process. The following items should be monitored and recorded:

- Pile identification;
- Pile length;
- Date of installation;
- Rate of auger withdrawal (grouting time);
- Ratio of total grout injected to theoretical volume of pile (grout factor). Typical grout factors for loose to medium dense sand range from 1.3 to 1.5.

The geotechnical engineer's representative should also prepare test cubes / cylinders of the grout for laboratory compressive strength testing, and periodically check the pile installation equipment used in controlling and measuring the flow rate of grout into the piles.

A test pile should be installed prior to beginning production pile installation. The test pile installation should be observed by the geotechnical engineer. The results of the test pile installation can be used to evaluate installation procedures, termination criteria, and pile length. The test pile should be installed outside of the design pile layout at a similar elevation.

We recommend a static load test be performed on the test pile to verify that the contractor's construction methods and installation equipment can produce a foundation which will perform satisfactorily. The geotechnical engineer should be retained to observe the load test, analyze and report the load test results, and develop recommendations for production foundation depths and installation procedures. The load test should be performed in general accordance with ASTM D1143-07/D1143M-07 using the "quick test" loading procedure described in paragraph 8.1.2. The pile should be loaded to failure or 2.5 times the design capacity, whichever occurs first. Accurate deflection measurements should be made using at least two independent systems.

4.5 Seismic Considerations

Code Used	Seismic Parameters ¹
	Seismic Site Class D
2040 North Constitut Dividing Code	$Ss = 0.158 \ S_1 = 0.065$
2012 North Carolina Building Code	$S_{ms} = 0.253 \ S_{m1} = 0.156$
	S _{DS} = 0.169 S _{D1} = 0.104

¹⁾ Seismic parameters are based on the 2009 International building code (IBC) referenced in the 2012 NC Building Code.

Based on our experience with the geology of the area, it is our opinion that the subsurface characteristics reflect those of Site Class D as described in the 2012 North Carolina State Building

5th Street Pedestrian Bridge Greenville, North Carolina February 9, 2016 Terracon Project No. 72155061



Code. Based on the results of the borings, liquefaction is not expected based on the clay content of the soils and the relatively low level of ground motions associated with the design earthquake.

5.0 GENERAL COMMENTS

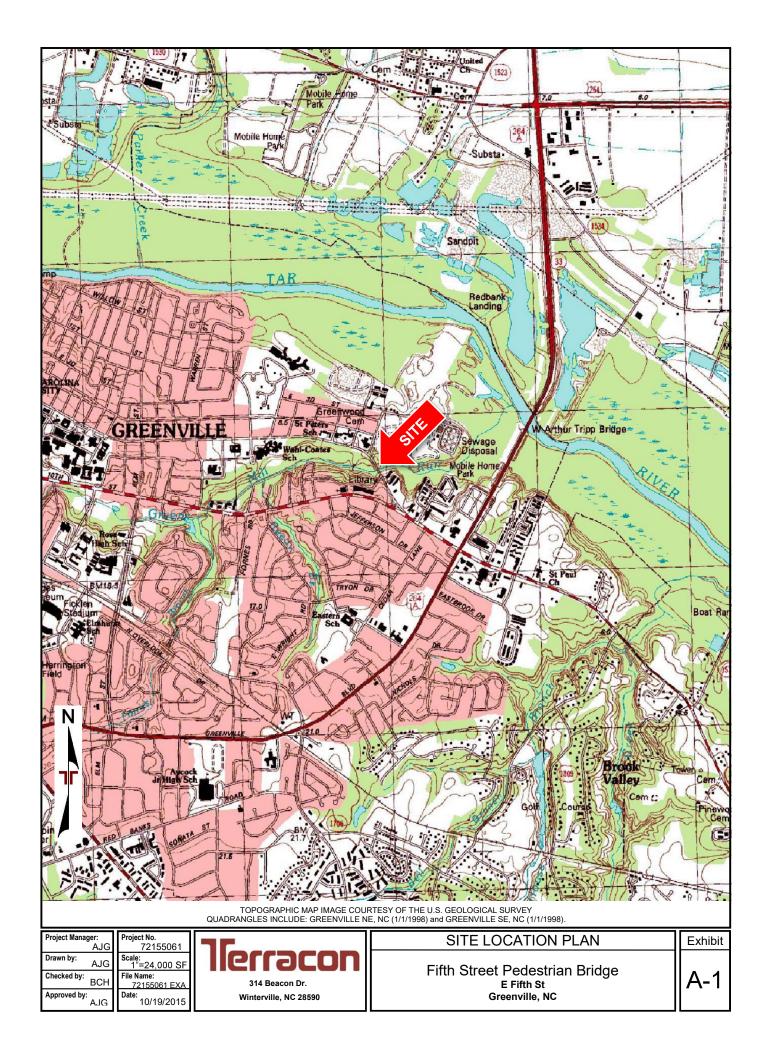
Terracon should be retained to review the final design plans and specifications so comments can be made regarding interpretation and implementation of our geotechnical recommendations in the design and specifications. Terracon also should be retained to provide observation and testing services during grading, excavation, foundation construction and other earth-related construction phases of the project.

The analysis and recommendations presented in this report are based upon the data obtained from the borings performed at the indicated locations and from other information discussed in this report. This report does not reflect variations that may occur between borings, across the site, or due to the modifying effects of construction or weather. The nature and extent of such variations may not become evident until during or after construction. If variations appear, we should be immediately notified so that further evaluation and supplemental recommendations can be provided.

The scope of services for this project does not include either specifically or by implication any environmental or biological (e.g., mold, fungi, bacteria) assessment of the site or identification or prevention of pollutants, hazardous materials or conditions. If the owner is concerned about the potential for such contamination or pollution, other studies should be undertaken.

This report has been prepared for the exclusive use of our client for specific application to the project discussed and has been prepared in accordance with generally accepted geotechnical engineering practices. No warranties, either express or implied, are intended or made. Site safety, excavation support, and dewatering requirements are the responsibility of others. In the event that changes in the nature, design, or location of the project as outlined in this report are planned, the conclusions and recommendations contained in this report shall not be considered valid unless Terracon reviews the changes and either verifies or modifies the conclusions of this report in writing.

APPENDIX A FIELD EXPLORATION





Project Manager:
AJG
Drawn by:
AJG

 Drawn by:
 AJG
 Scale: AS SHOWN

 Checked by:
 BCH
 72155061 EXA

 Approved by:
 AJG
 Date: 10/19/2015

Project No.

72155061

Terracon
314 Beacon Dr.

Winterville, NC 28590

BORING LOCATION PLAN

Fifth Street Pedestrian Bridge E Fifth St Greenville, NC Exhibit

A-2

5th Street Pedestrian Bridge Greenville, North Carolina February 9, 2016 Terracon Project No. 72155061



Field Exploration Description

The boring locations were marked by representatives of Terracon. The GPS locations of the borings were determined by a handheld GPS unit. The location of the borings should be considered accurate only to the degree implied by the means and methods used to define it.

The soil test borings were performed by a trailer-mounted power drilling rig utilizing mud rotary drilling procedures to advance the boreholes. Representative soil samples were obtained at 2.5 foot intervals above a depth of 10 feet and at 5 foot intervals below 10 feet using split-barrel sampling procedures. In the split barrel sampling procedure, the number of blows required to advance a standard 2 inch O.D. split barrel sampler the last 12 inches of the typical total 18 inch penetration by means of a 140 pound automatic hammer with a free fall of 30 inches, is the standard penetration resistance value (SPT-N). This value is used to estimate the in-situ relative density of cohesionless soils and consistency of cohesive soils. Soil samples were taken.

An automatic SPT hammer was used to advance the split-barrel sampler in the borings performed on this site. A greater efficiency is typically achieved with the automatic hammer compared to the conventional safety hammer operated with a cathead and rope. Published correlations between the SPT values and soil properties are based on the lower efficiency cathead and rope method. This higher efficiency affects the standard penetration resistance blow count (N) value by increasing the penetration per hammer blow over what would be obtained using the cathead and rope method. The effect of the automatic hammer's efficiency has been considered in the interpretation and analysis of the subsurface information for this report.

The samples were tagged for identification, sealed to reduce moisture loss, and taken to our laboratory for further examination, testing, and classification. Information provided on the boring logs attached to this report includes soil descriptions, consistency evaluations, boring depths, sampling intervals, and groundwater conditions.

A field log of each boring was prepared by the drill crew. These logs included visual classifications of the materials encountered during drilling as well as the driller's interpretation of the subsurface conditions between samples. Final boring logs included with this report represent the engineer's interpretation of the field logs and include modifications based on laboratory observation and tests of the samples. Additional information provided on the boring logs attached to this report includes soil descriptions, consistency evaluations, boring depths, sampling intervals, and groundwater conditions.

		BOR	ING L	OG NC). E	3-1				ſ	Page 1 of 2	2
	PROJECT: Fifth Street Pedestrian Bridge CLIENT: Ark Consulting Group PLLC Greenville, NC								-			
	SIT	E: East Fifth St Greenville, NC				Greenville, NC						
L/15	GRAPHIC LOG	LOCATION See Exhibit A-2 Latitude: 35.605° Longitude: -77.34081° DEPTH			DEPTH (Ft.)	WATER LEVEL OBSERVATIONS	SAMPLE TYPE	FIELD TEST RESULTS	SAMPLE	WATER CONTENT (%)	ATTERBERG LIMITS LL-PL-PI	PERCENT FINES
10/14/15	<u> </u>	Brush/Topsoil										
ACONZU15 GD I		POORLY GRADED SAND WITH SILT (SP-SM), trace of grayish brown, light gray and orange, loose to medium	organics, n dense		-		X	4-5-7 N=12	1	6		
KIAN BRIDGE; GREENVILLE, NC.GPJ 1 EKRACONZO15.		6.0			- 5 —		X	3-3-4 N=7	2	23		
KEENVILLE,		SANDY LEAN CLAY (CL), dark grayish brown, very so	oft				X	0-0-0 N=0	3	34		
N BKIDGE; G		CLAYEY SAND (SC), trace mica and organics, dark g loose	ray to gray,		- - 10-		X	0-0-0 N=0	4	34		
KEET PEDEST					- - -	ightharpoons						
01 FIF I H 0					_ 15 _		X	1-1-18 N=19	5	13		
NO WELL 721550		18.0										
GEO SMAR I LOG		SILTY SAND (SM), trace mica, dark gray, loose			_ 20—		X	3-3-5 N=8	6	29		
		23.0										
KOM OKIGINAL KEPOKI		CLAYEY SAND (SC), trace mica, dark gray, medium o	dense to de		- 25-		X	4-9-13 N=22	7	51	30-19-11	35
AKA I EU FROM		Stratification lines are approximate. In-situ, the transition may be gradu	ual.		_		Ham	mer Type: Automat	ic			
ř. Γ												
VALID IF S	Muc	Rotary procedure See Appe procedure	endix B for des es and addition endix C for exp	cription of field cription of labor nal data (if any). lanation of sym			Notes	:				
		WATER LEVEL OBSERVATIONS	_			-	Soring	Started: 9/4/2015	R.	orina Com	pleted: 9/4/20	15
Z Z	Z	While drilling	PIL	arr							-	
<u> </u>				con Drive North Carolina		- F	Drill Rig: ATV Driller: Carolina Drilling, Inc. Project No.: 72155061 Exhibit: A-4				101	

		BORING LO	OG NO.	B-1				F	Page 2 of 2	2
P	ROJECT: Fifth Street Pedestrian Bridge	е	CLIENT: A	rk Co	onsu	Iting Group	PLLC			
S	SITE: East Fifth St Greenville, NC		G	reen	ville	, NC				
GRAPHIC LOG			DEPTH (Ft.)	WATER LEVEL OBSERVATIONS	SAMPLE TYPE	FIELD TEST RESULTS	SAMPLE	WATER CONTENT (%)	ATTERBERG LIMITS LL-PL-PI	PERCENT FINES
2015.GDI 10/14/15 G	DEPTH CLAYEY SAND (SC), trace mica, dark gray, (continued)	, medium dense to den	ise	"						
IEKKACONZOJ			30-	-	X	10-14-17 N=31	8	35		
VILLE, NC. GPJ	33.0		-	_						
KIDGE; GREENVILL	SILTY SAND (SM), trace shell fragments, didense	ark greenish gray to gra	ay, - - 35-		X	12-16-19 N=35	9	23		
55061 FIFTH STREET PEDESTRIAN BRIDGE;	38.0									
IF IH SI KEE I I	POORLY GRADED SAND WITH SILT (SP-S	<u>6M),</u> gray, very dense	40-		X	36, 50/3"	10	26		
WELL 72155061 P	43.0									
	CLAYEY SAND (SC), trace mica and shell f dense	ragments, dark gray, v	ery - 45-		X	50/5"	11	32		
KI. GEO SWAKI LOG			-							
GINAL REPOR	50.0 Pavisa Tampinota (14.50 Fact		50-			25/0"	12			
KATED FROM ORIGINAL REPOR	Boring Terminated at 50 Feet									
AKAI	Stratification lines are approximate. In-situ, the transition r	may be gradual.			Ham	mer Type: Automat	ic			
I VALID IF	rancement Method: //dud Rotary undonment Method: //orings backfilled with soil cuttings upon completion.	See Exhibit A-3 for descr procedures. See Appendix B for desc procedures and additional See Appendix C for expla abbreviations.	ription of laborator		Notes	5:				
Aba ROKING FOG IS NO	WATER LEVEL OBSERVATIONS	7-			Borina	Started: 9/4/2015	Br	orina Com	pleted: 9/4/20	 15
	While drilling	- lierra	acor	7		g: ATV			olina Drilling, Ir	
		314 Beaco	on Drive	- I		No.: 72155061			A-4	

			BORING L	OG NO). E	3-2	2			F	Page 1 of 2	2
	PR	OJECT: Fifth Street Pedestrian Bridge		CLIENT	: Ar Gr	k Co	onsu ville	Iting Group I	PLLC			
;	SIT	E: East Fifth St Greenville, NC										
1/15	GRAPHICLOG	LOCATION See Exhibit A-2 Latitude: 35.6053° Longitude: -77.34094°			DEPTH (Ft.)	WATER LEVEL OBSERVATIONS	SAMPLE TYPE	FIELD TEST RESULTS	SAMPLE	WATER CONTENT (%)	ATTERBERG LIMITS LL-PL-PI	PERCENT FINES
10/14/15	<u>, ','</u>	DEPTH Weeds/Topsoil 1.0										
N2015 GD		CLAYEY SAND (SC), dark gray to gray and c	orange brown, loose		_		X	3-4-3 N=7	1			
GPJ IERRACO		POORLY GRADED SAND WITH SILT (SP-Silgray, orange and dark grayish brown, loose	<u>M</u> , trace wood, light		- 5 -		X	2-2-2 N=4	2			
EENVILLE, NC.					_		X	2-3-2 N=5	3			
N BKIDGE, GK					- - 10-		X	5-3-5 N=8	4	28	NP	11
SI KEET PEDESTRIAN BRIDGE; GREENVILLE, NC. GPJ		13.0			- - -	$\overline{\nabla}$						
10 H I H I O		CLAYEY SAND (SC), trace mica, gray, dense	e		- 15 -		X	10-15-18 N=33	5			
NO WELL 721550		18.0			_							
GEO SMAKI LOG		SILTY SAND (SM), dark gray, medium dense)		- 20-		X	5-8-12 N=20	6			
					_							
KOM OKIGINAL KEPOKI		23.0 CLAYEY SAND (SC), trace mica, dark gray,	medium dense		_		X	3-9-15 N=24	7			
ARAIED FROM		Stratification lines are approximate. In-situ, the transition m	av he gradual		25 - -		Ham	mer Type: Automat	ic			
<u> ۱</u>							riam	nor rypo. Adiomai				
VALID IF S	Muc	cement Method: I Rotary Ionment Method: Ings backfilled with soil cuttings upon completion.	See Exhibit A-3 for desc procedures. See Appendix B for des procedures and addition See Appendix C for exp abbreviations.	cription of laboral data (if any	oratory		Notes	:				
		WATER LEVEL OBSERVATIONS				-	Boring	Started: 9/4/2015	 	oring Com	pleted: 9/4/20	15
Z	Z	While drilling		acc							-	
HIS B	Abandonment Method: Borings backfilled with soil cuttings upon completion. WATER LEVEL OBSERVATIONS While drilling			Beacon Drive				Drill Rig: ATV Driller: Carolina Drilling, Inc. Project No.: 72155061 Exhibit: A-5				

		BORING L	OG NO.	B-2	2			i	Page 2 of :	2
PF	ROJECT: Fifth Street Pedestrian Bridge	e	CLIENT: A	rk C	onsi	ulting Group , NC	PLLC			
SI	TE: East Fifth St Greenville, NC			reer	iville	, NC				
GRAPHIC LOG	LOCATION See Exhibit A-2 Latitude: 35.6053° Longitude: -77.34094°		DEPTH (Ft.)	WATER LEVEL	SAMPLE TYPE	FIELD TEST RESULTS	SAMPLE	WATER CONTENT (%)	ATTERBERG LIMITS	PERCENT FINES
GRAF	250711		DEP	WATE	SAMP	HE B.B.	SA	CON	LL-PL-PI	PERCE
TO LOS CO	CLAYEY SAND (SC), trace mica, dark gray, (continued)	, medium dense								
	SILTY SAND (SM), trace shell fragments, didense	ark greenish gray to g	ray, 30			10-17-18 N=35	8			
VIELE, NO. GFG 11			30	_						
DOE, GREEN			35			16-19 - 22 N=41	9			
EDES I NIAN BRI	38.0			_						
III O INCEL I	POORLY GRADED SAND WITH SILT (SP-S dense	M) , gray, dense to ve	ry 40			50/5"	10	22	NP	7
72133001				_						
LOG-NO WELL			45			25/0"	11			
			43							
AL RELOK!						10-15-18 N=33	12			
	Boring Terminated at 50 Feet		50							
- ARA E	Stratification lines are approximate. In-situ, the transition r	nay be gradual.			Han	nmer Type: Automa	tic	1		
Mu Aban	ncement Method: id Rotary donment Method: rings backfilled with soil cuttings upon completion.	See Exhibit A-3 for deso procedures. See Appendix B for des procedures and addition See Appendix C for exp abbreviations.	cription of laboratonal data (if any).		Note	S:				
	WATER LEVEL OBSERVATIONS				Boring	Started: 9/4/2015	Bo	rina Com	pleted: 9/4/20	15
Z Z	While drilling	llerr	aco		<u> </u>	ig: ATV			olina Drilling, I	
2		314 Bea	con Drive North Carolina	•		t No.: 72155061			A-5	

APPENDIX B LABORATORY TESTING

5th Street Pedestrian Bridge Greenville, North Carolina February 9, 2016 Terracon Project No. 72155061



Laboratory Test Description

Descriptive classifications of the soils indicated on the boring logs are in accordance with the enclosed General Notes and the Unified Soil Classification System. Also shown are estimated Unified Soil Classification Symbols. A brief description of this classification system is attached to this report. Soils laboratory testing was performed under the direction of a geotechnical engineer and included visual classification, moisture content, grain size analysis and Atterberg limits testing as appropriate. The results of the laboratory testing are shown on the borings logs and in Appendix B.

The laboratory test methods are described in the ASTM Standards listed below:

ASTM D2216 Standard Test Method of Determination of Water Content of Soil and Rock by Mass ASTM D2487 Standard Practice for Classification of Soils for Engineering Purposes (Unified Soil Classification System)

ASTM D2488 Standard Practice of Description and Identification of Soils (Visual Manual Method) ASTM D422 Standard Test Method for Particle Size Analysis of Soils

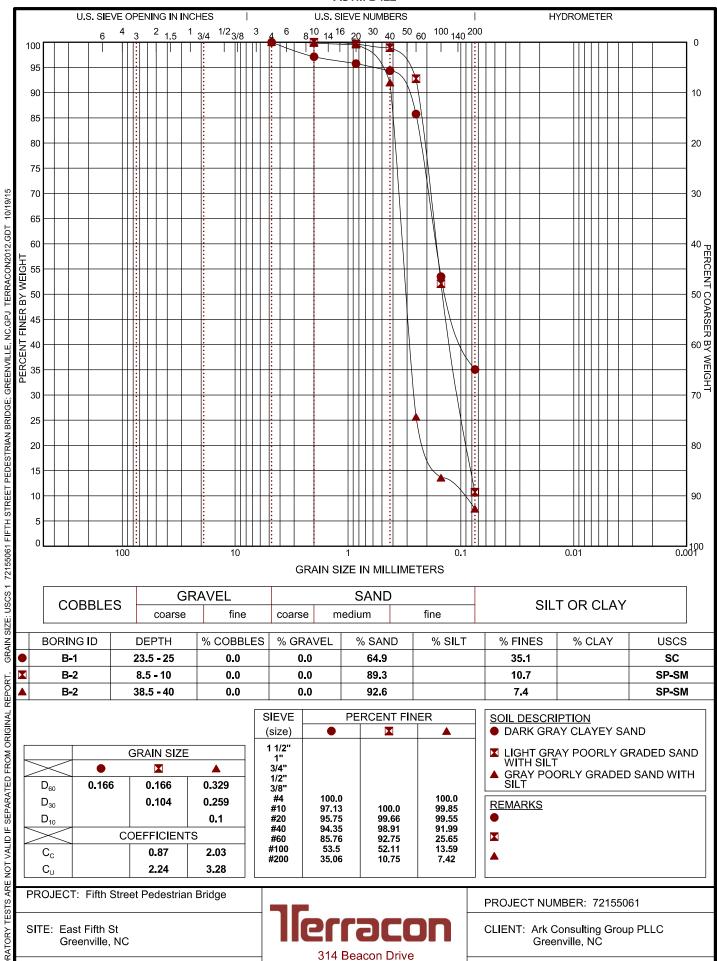
ASTM D1140 Standard Test Methods for Determining the Amount of Material Finer than No. 200 Sieve in Soils by Washing

ASTM D4318 Standard Test Method for Liquid Limit, Plastic Limit and Plasticity Index of Soils

Procedural standards noted above are for reference to methodology in general. In some cases variations to methods are applied as a result of local practice or professional judgment.

GRAIN SIZE DISTRIBUTION

ASTM D422

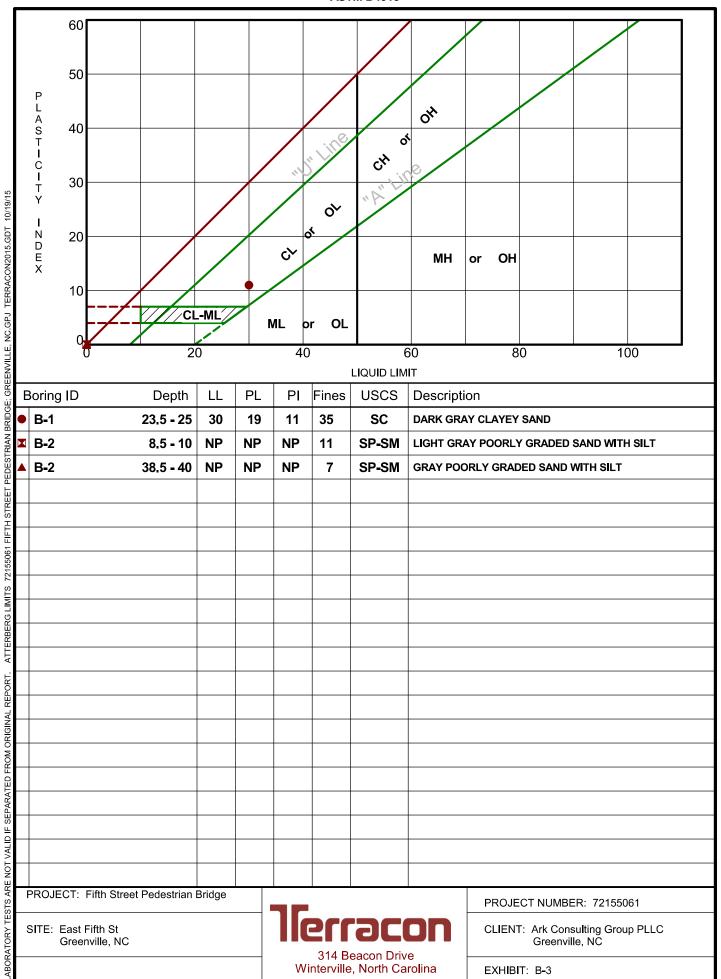


Winterville, North Carolina

EXHIBIT: B-2

ATTERBERG LIMITS RESULTS

ASTM D4318



APPENDIX C SUPPORTING DOCUMENTS

GENERAL NOTES

DESCRIPTION OF SYMBOLS AND ABBREVIATIONS

		\square		Water Initially Encountered		(HP)	Hand Penetrometer
	Auger	Split Spoon		Water Level After a Specified Period of Time		(T)	Torvane
ING	Challes Talka	Maara Cara	VEL	Water Level After a Specified Period of Time	ESTS	(b/f)	Standard Penetration Test (blows per foot)
MPLII	Shelby Tube	Macro Core	RLE	Water levels indicated on the soil boring logs are the levels measured in the	D TE	(PID)	Photo-Ionization Detector
SAN	Ring Sampler	Rock Core	WATE	borehole at the times indicated. Groundwater level variations will occur over time. In low permeability soils,	FIEL	(OVA)	Organic Vapor Analyzer
	S.W.			accurate determination of groundwater levels is not possible with short term water level observations.			
	Grab Sample	No Recovery					

DESCRIPTIVE SOIL CLASSIFICATION

Soil classification is based on the Unified Soil Classification System. Coarse Grained Soils have more than 50% of their dry weight retained on a #200 sieve; their principal descriptors are: boulders, cobbles, gravel or sand. Fine Grained Soils have less than 50% of their dry weight retained on a #200 sieve; they are principally described as clays if they are plastic, and silts if they are slightly plastic or non-plastic. Major constituents may be added as modifiers and minor constituents may be added according to the relative proportions based on grain size. In addition to gradation, coarse-grained soils are defined on the basis of their in-place relative density and fine-grained soils on the basis of their consistency.

LOCATION AND ELEVATION NOTES

Unless otherwise noted, Latitude and Longitude are approximately determined using a hand-held GPS device. The accuracy of such devices is variable. Surface elevation data annotated with +/- indicates that no actual topographical survey was conducted to confirm the surface elevation. Instead, the surface elevation was approximately determined from topographic maps of the area.

	(More than Density determin	NSITY OF COARSE-GRAI n 50% retained on No. 200 ned by Standard Penetration des gravels, sands and sil	sieve.) on Resistance	CONSISTENCY OF FINE-GRAINED SOILS (50% or more passing the No. 200 sieve.) Consistency determined by laboratory shear strength testing, field visual-manual procedures or standard penetration resistance						
TERMS	Descriptive Term (Density)	Standard Penetration or N-Value Blows/Ft.	Ring Sampler Blows/Ft.	Descriptive Term (Consistency)	Unconfined Compressive Strength, Qu, psf	Standard Penetration or N-Value Blows/Ft.	Ring Sampler Blows/Ft.			
뿔	Very Loose	0 - 3	0 - 6	Very Soft	less than 500	0 - 1	< 3			
NGT	Loose	4 - 9	7 - 18	Soft	500 to 1,000	2 - 4	3 - 4			
TREN	Medium Dense	10 - 29	19 - 58	Medium-Stiff	1,000 to 2,000	4 - 8	5 - 9			
် 	Dense	30 - 50	59 - 98	Stiff	2,000 to 4,000	8 - 15	10 - 18			
	Very Dense	> 50	<u>></u> 99	Very Stiff	4,000 to 8,000	15 - 30	19 - 42			
				Hard	> 8,000	> 30	> 42			

RELATIVE PROPORTIONS OF SAND AND GRAVEL

<u>Descriptive Term(s)</u>	Percent of	<u>Major Component</u>	Particle Size
of other constituents	Dry Weight	<u>of Sample</u>	
Trace With Modifier	< 15 15 - 29 > 30	Boulders Cobbles Gravel Sand Silt or Clay	Over 12 in. (300 mm) 12 in. to 3 in. (300mm to 75mm) 3 in. to #4 sieve (75mm to 4.75 mm) #4 to #200 sieve (4.75mm to 0.075mm Passing #200 sieve (0.075mm)

GRAIN SIZE TERMINOLOGY

PLASTICITY DESCRIPTION

RELATIVE PROPORTIONS OF FINES

Descriptive Term(s)	Percent of	<u>Term</u>	Plasticity Index
of other constituents	<u>Dry Weight</u>	Non-plastic	0
Trace	< 5	Low	1 - 10
With	5 - 12	Medium	11 - 30
Modifier	> 12	High	> 30



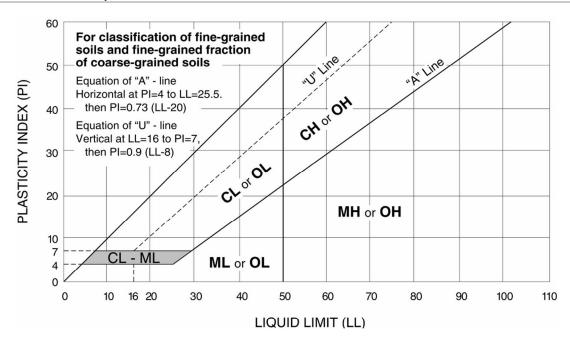
UNIFIED SOIL CLASSIFICATION SYSTEM

	Soil Classification				
Criteria for Assigr	Group Symbol	Group Name ^B			
	Gravels:	Clean Gravels:	Cu ≥ 4 and 1 ≤ Cc ≤ 3 ^E	GW	Well-graded gravel F
	More than 50% of	Less than 5% fines ^C	Cu < 4 and/or 1 > Cc > 3 ^E	GP	Poorly graded gravel F
	coarse fraction retained	Gravels with Fines:	Fines classify as ML or MH	GM	Silty gravel F,G,H
Coarse Grained Soils: More than 50% retained	on No. 4 sieve	More than 12% fines ^C	Fines classify as CL or CH	GC	Clayey gravel F,G,H
on No. 200 sieve	Sands:	Clean Sands:	Cu ≥ 6 and 1 ≤ Cc ≤ 3 ^E	SW	Well-graded sand I
311110. 200 01010	50% or more of coarse	Less than 5% fines D	Cu < 6 and/or 1 > Cc > 3 ^E	SP	Poorly graded sand I
	fraction passes No. 4	Sands with Fines:	Fines classify as ML or MH	SM	Silty sand ^{G,H,I}
	sieve	More than 12% fines D	Fines classify as CL or CH	SC	Clayey sand ^{G,H,I}
		Inorgania	PI > 7 and plots on or above "A" line ^J	CL	Lean clay ^{K,L,M}
	Silts and Clays:	Inorganic:	PI < 4 or plots below "A" line J	ML	Silt K,L,M
	Liquid limit less than 50	Organia	Liquid limit - oven dried	OL	Organic clay K,L,M,N
Fine-Grained Soils: 50% or more passes the		Organic:	Liquid limit - not dried	OL	Organic silt K,L,M,O
No. 200 sieve		Inorganic:	PI plots on or above "A" line	СН	Fat clay ^{K,L,M}
	Silts and Clays:	morganic.	PI plots below "A" line	MH	Elastic Silt K,L,M
	Liquid limit 50 or more	Organic:	Liquid limit - oven dried < 0.75	ОН	Organic clay K,L,M,P
		Organic.	Liquid limit - not dried	ОП	Organic silt K,L,M,Q
Highly organic soils:	Primarily	organic matter, dark in c	color, and organic odor	PT	Peat

^A Based on the material passing the 3-inch (75-mm) sieve

^E Cu =
$$D_{60}/D_{10}$$
 Cc = $\frac{(D_{30})^2}{D_{10} \times D_{60}}$

Q PI plots below "A" line.





^B If field sample contained cobbles or boulders, or both, add "with cobbles or boulders, or both" to group name.

Gravels with 5 to 12% fines require dual symbols: GW-GM well-graded gravel with silt, GW-GC well-graded gravel with clay, GP-GM poorly graded gravel with silt, GP-GC poorly graded gravel with clay.
 Sands with 5 to 12% fines require dual symbols: SW-SM well-graded

D Sands with 5 to 12% fines require dual symbols: SW-SM well-graded sand with silt, SW-SC well-graded sand with clay, SP-SM poorly graded sand with silt, SP-SC poorly graded sand with clay

 $^{^{\}sf F}$ If soil contains \geq 15% sand, add "with sand" to group name.

^G If fines classify as CL-ML, use dual symbol GC-GM, or SC-SM.

H If fines are organic, add "with organic fines" to group name.

If soil contains \geq 15% gravel, add "with gravel" to group name.

If Atterberg limits plot in shaded area, soil is a CL-ML, silty clay.

^K If soil contains 15 to 29% plus No. 200, add "with sand" or "with gravel," whichever is predominant.

 $^{^{\}text{L}}$ If soil contains \geq 30% plus No. 200 predominantly sand, add "sandy" to group name.

M If soil contains ≥ 30% plus No. 200, predominantly gravel, add "gravelly" to group name.

^N PI ≥ 4 and plots on or above "A" line.

 $^{^{\}text{O}}$ PI < 4 or plots below "A" line.

P PI plots on or above "A" line.